# $\overline{\mathsf{THE}}$ $\overline{\mathsf{VINE}}$



FOR LEASE
HOLLYWOOD'S NEWEST SHOPPING DESTINATION

CONTACT US:
RYAN GURMAN
+1 310 650 7545
ryan.gurman@cbre.com
Lic. 01972081



### THE VISION


Welcome to The V!NE, an urban, multi-level retail destination in the heart of Hollywood that is so much more than just a physical space. Here, we embrace the local culture, champion nearby businesses, and host community events that add to the area's vibrancy and character. By fostering a sense of belonging among residents, visitors, and tenants, The V!NE becomes a hub of connection—always responsive to the evolving needs and aspirations of the neighborhood. Step inside and experience a place where everyone feels welcome, inspired, and in tune with the pulse of Hollywood.

## ARCHITECTURAL

We successfully utilized inventive techniques to transform the architecture through color, texture, fonti, and layering. By stripping away what was not essential, we uncovered opportunities to create a distinctive environment that reflects the area's creative culture while offering space for tenant expression.



**HONEST AND LAYERD** 



UNIQUE
TENNANT
STORE
FRONTS



QUALITY MATERIALS



THE NEWEST SHOPPING DESTINATION IN HOLLYWOOD.

At the corner of Fountain and Vine, The Vine is  $\pm$  32,000 SF of Retail/Restaurant opportunities. Hollywood is the destination for all things food, retail, office, creativity, production, and more. The Vine is situated within walking distance to hotels, booming restaurants, an abundant and affluent residential community, and millions of office space including Netflix and more.



## **GROUND FLOOR:**

±16,226 SF

## 2ND FLOOR:

±15,578 SF

## HIGHLIGHTS

- Directly next door to the future PUMA offices, Go Get em Tiger, The Academy of Motion Pictures and Arts, and much more!
- ±100 on-site secure parking spaces
- One of a kind Pylon Signage
- Existing 2nd Generation Restaurant and Retail Spaces
- Excellent Co-Tenancy and nearby an Abundant Residential Community.



#### **EATERIES**

Providence
Musso & Frank
Katsuya
Hard Rock Café
Mama Restaurant
L'Antica Pizzeria
Gwen
Miceli's
Petit Trois
Osteria Mozza
El Compadre
The Griddle
Johnny Rockets

Ghiradelli Chocolates

Horses Mel's Drive-In

Saint Felix Te'Kila Rao's K'ateen Running Goose Angelini Jemma Clark Street Diner Lemon Grove Sincerely Syria Uka Shirley Brasserie Mother Wolf Luv2eat Jones Mr. T

#### LODGING

The W
The Godfrey
Dream Hotel
Mama Shelter
Loews Hollywood
Thompson Hotel
La Mirage Inn
Hollywood Hotel
Cara Hotel
The Prospect Hotel

#### **SHOPPING**

Amazon

Courtside Dodgers Clubhouse Footlocker Forever 21 **GNC Hot Topic** Lids **QUAY** MAC Pandora Sephora **Shoe Palace** Victoria's Secret DripLA Shiekh **PUMA** 

#### **ENTERTAINMENT**

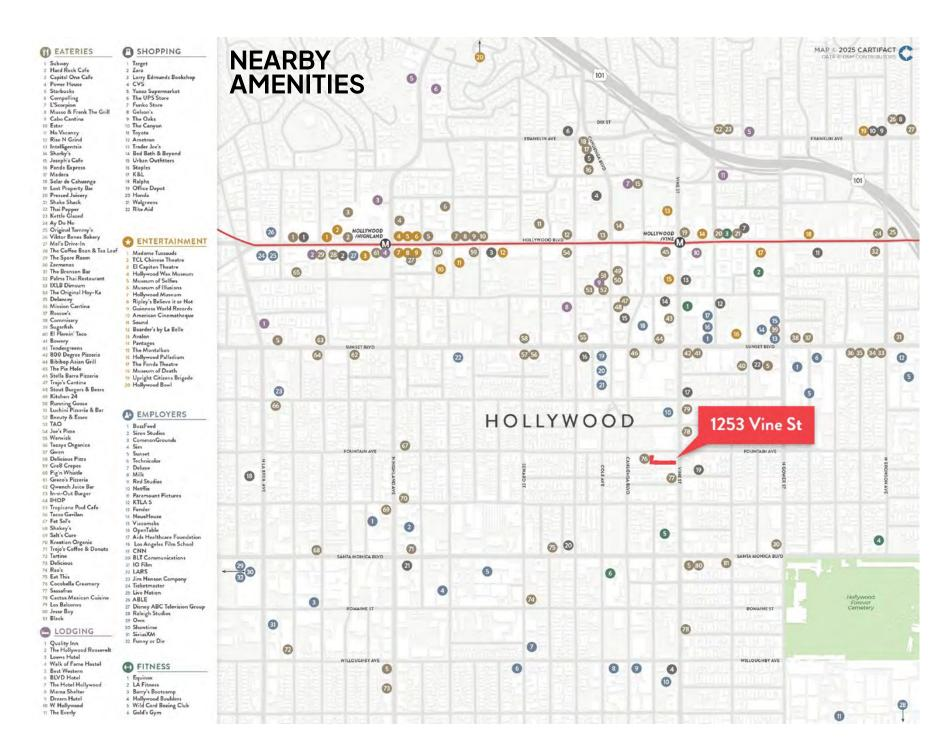
Madame Tussauds **TLC Chinese Theatre** El Capitan **Universal Studios Pantages Theatre** Hollywood Walk of Fame Hollywood Sign The Hollywood Museum Dolby Theatre Museum of Illusions Hollywood Wax Museum Capitol Records Building **Egyptian Theatre** Sound Nightclub Bar Lis Avalon Hollywood Academy LA **Houston Hospitality** 

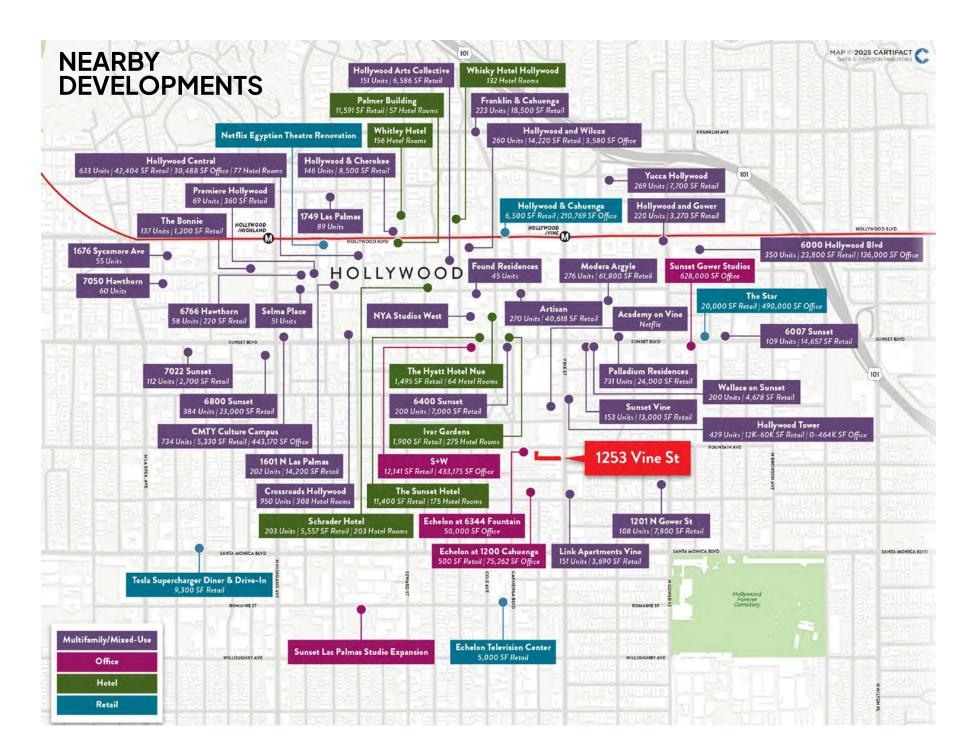
#### **EMPLOYERS**

Netflix
Disney
Amazon
NBC Universal
Starbucks
Accdenture
Warner Bros.
Allied Universal
Deloitte
Live Nation
Kaiser
Broadcast Music
Ticketmaster
UTA

#### **FITNESS**

Equinox
Heimat
24 Hour Fitness
Gold's Gym
HVY Industry
Lift Society
Sweat 60
We:Lab
LA Fitness
EVERYBODY
The Easton Gym
Barry's Hollywood
The Training Loft

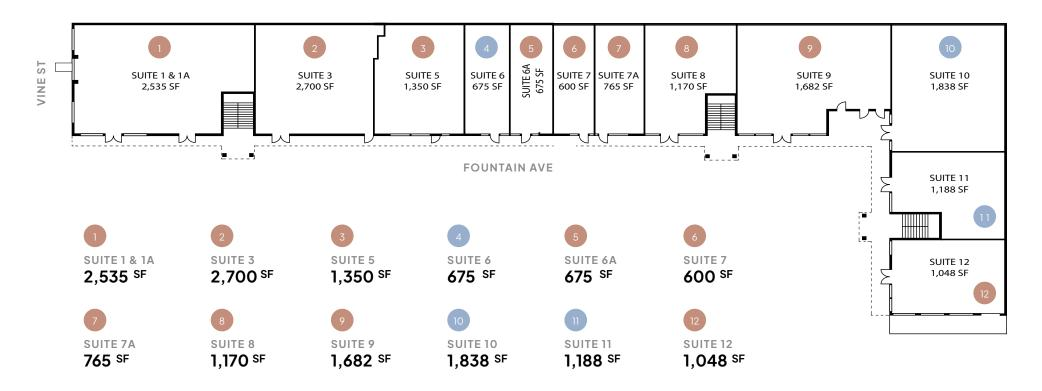




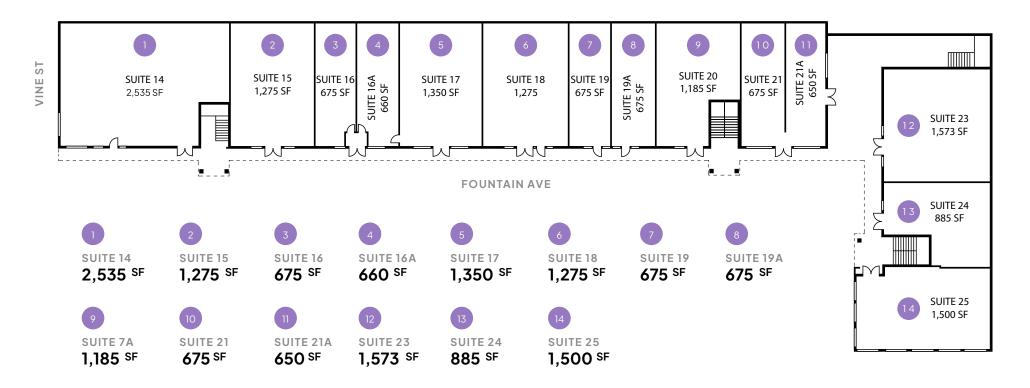
### **GROUND FLOOR**



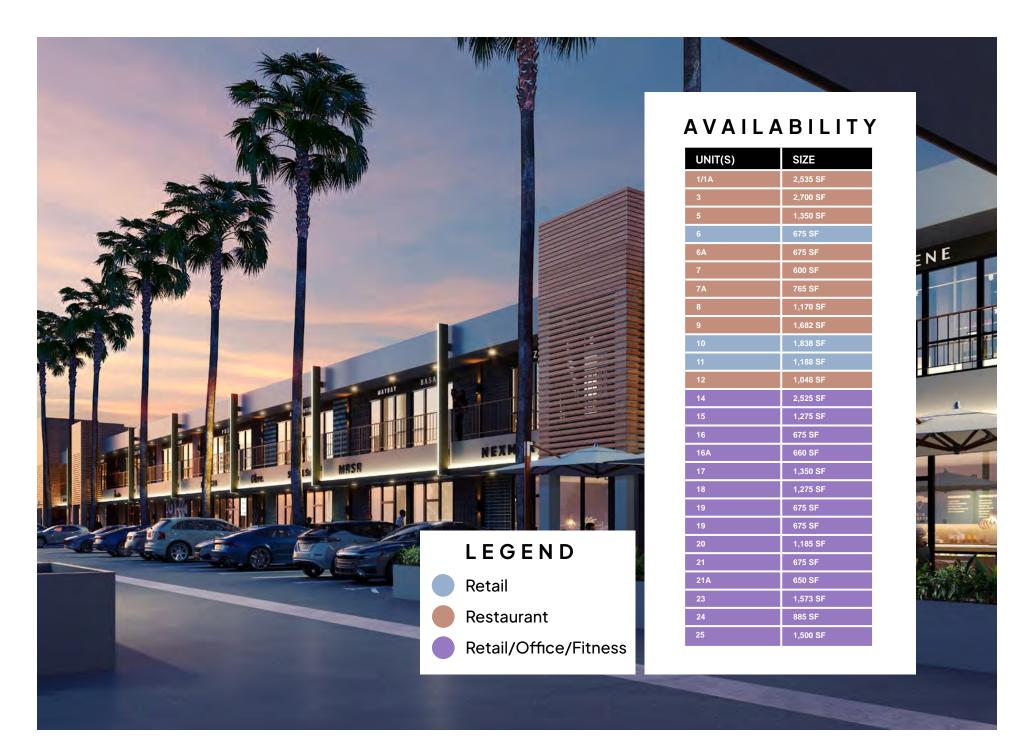


















## DEMOGRAPHICS

POPULATION  2024 Population - Current Year Estimate 2029 Population - Five Year Projection 2024-2029 Annual Population Growth Rate	1 MILE	2 MILES	<b>3 MILES</b>
	58,053	397,803	944,702
	59,481	403,303	954,975
	0.49%	0.28%	0.22%
HOUSEHOLDS  2024 Households - Current Year Estimate 2029 Households - Five Year Projection 2024-2029 Annual Household Growth Rate 2024 Average Household Size	31,624	200,167	428,484
	33,541	209,352	447,214
	1.18%	0.90%	0.86%
	1.75	1.94	2.16
HOUSING INCOME  2024 Average Household Income 2029 Average Household Income 2024 Median Household Income 2029 Median Household Income 2024 Per Capita Income 2029 Per Capita Income	\$94,902	\$117,875	\$118,474
	\$109,855	\$136,307	\$137,344
	\$62,365	\$75,144	\$75,533
	\$73,544	\$87,265	\$88,135
	\$51,600	\$59,418	\$53,839
	\$61,784	\$70,858	\$64,394
EDUCATION  2024 Population 25 and Over HS and Associates Degrees Bachelor's Degree or Higher	46,766	321,500	731,772
	9,435	61,336	150,306
	24,447	176,255	355,693
HOUSING UNITS  2024 Housing Units 2024 Vacant Housing Units 2024 Occupied Housing Units 2024 Owner Occupied Housing Units 2024 Renter Occupied Housing Units	36,457	220,411	470,850
	4,843	20,244	42,366
	31,624	200,167	428,484
	2,606	32,627	87,102
	29,018	167,540	341,382
PLACE OF WORK 2024 Businesses 2024 Employees	4,815	28,938	70,052
	47,578	208,588	534,60



PAGE 14 THE V!N≡



# THEVINE

#### **CONTACT US:**

RYAN GURMAN +1310 650 7545 ryan.gurman@cbre.com Lic. 01972081

**CBRE** 

© 2025 CBRE, Inc. All rights reserved. This information has been obtained from reliable sources but has not been verified for accuracy or completeness. CBRE, Inc. makes no guarantee, representation, or warranty and accepts no responsibility or liability for the accuracy, completeness, or reliability of the information contained herein. You should conduct a careful, independent investigation of the property and verify all information. Any reliance on this information is solely at your own risk. CBRE and the CBRE logo are service marks of CBRE, Inc. All other marks displayed on this document are the property of their respective owners, and the use of such marks does not imply any affiliation with or endorsement of CBRE. Photos herein are the property of their respective owners. Use of these images without the express written consent of the owner is prohibited.