

### PROPERTY SUMMARY

3640 SOUTHSIDE INDUSTRIAL PARKWAY Atlanta, GA 30354

### **HIGHLIGHTS**

Building SF: +/- 72,000 SF Office Space: 2,865 SF

Construction: Tilt-up construction

Building Dimensions: 180' deep by 400' wide

Ceiling Height: 32' minimum

Column spacing: 52' x 60'; 60' deep speed bay

#### **PROPERTY SUMMARY**

Truck Court: 135'; 60' concrete pad

Sprinkler: ESFR

Dock Doors: 20 (9' x 10') dock high doors 10 @ 40,000 lb pit levelers Ramps: 2 concrete ramped doors (12' x 14')

Car Parking: 70 parking spaces; up to 125 parking spaces

Acreage: 6.58 acres Configuration: Rear-load Electrical Service: 1,200 amps

Freeport: 100% Freeport exemption


### LOCATED IN A LESS DEVELOPED CENSUS TRACT (LDCT)

\$3500 tax credit per new job created with minimum 5 jobs

Must be applied to income tax before claiming withholding

Credit applied to future withholding tax returns

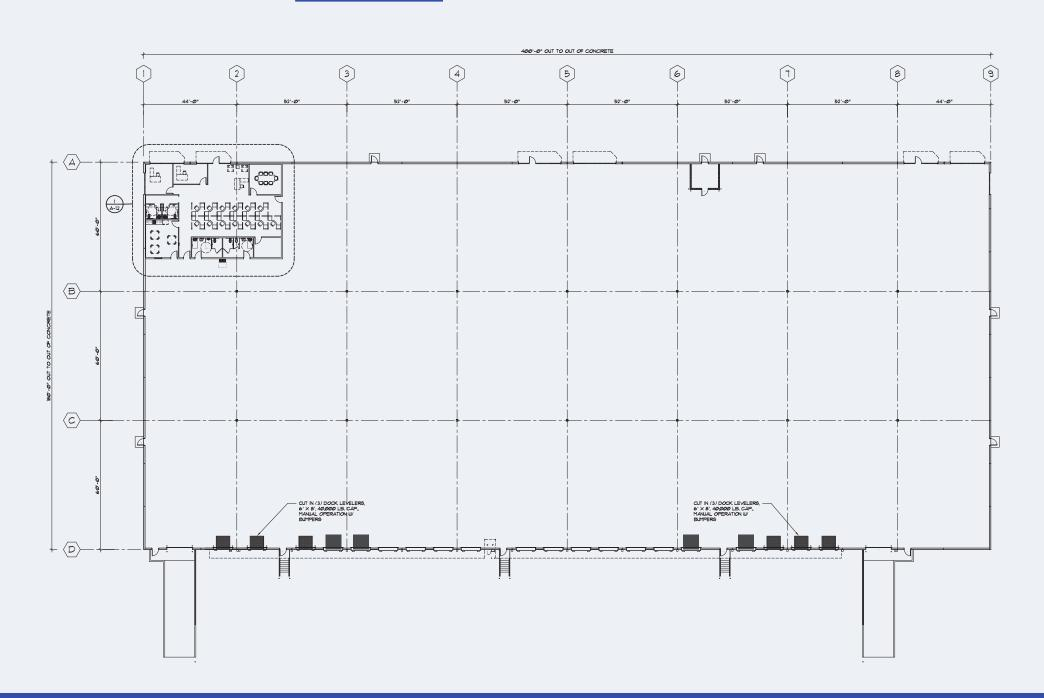
\* For additional information, visit investatlanta.com or call Invest Atlanta Economic Development 404 614 8301.







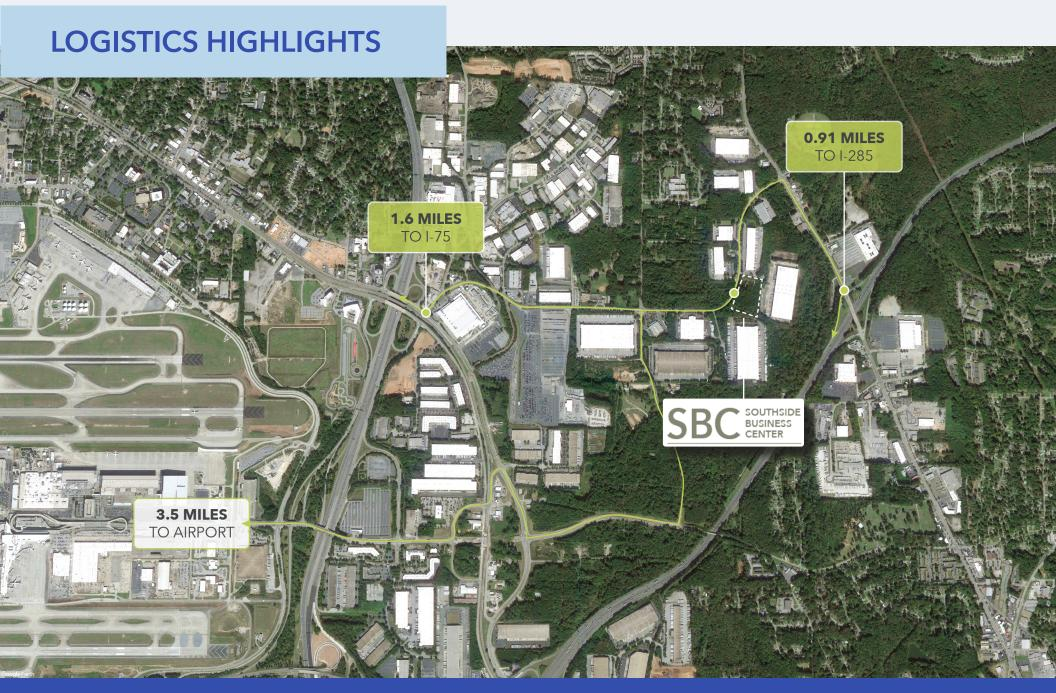
Property Summary



Property Summary Property Overview Location Overview Logistics

## **CORPORATE NEIGHBORS**











# SOUTHSIDE BUSINESS CENTER

72,000 SF FOR LEASE



Developed by

ROOKER

### **MICHAEL SUTTER, SIOR**

msutter@lee-associates.com D 404.442.2804 C 404.668.1473

### **RICK TUMLIN, CCIM, SIOR**

rtumlin@lee-associates.com D 404.442.2816 C 404.275.2562

### **ELIZABETH KENNEDY**

ekennedy@lee-associates.com D 404.781.2106 C 404.556.2079