# Mid-Michigan

## For Lease 1,958 SF | \$15.00 SF/yr Office Space



### 2145 University Park Dr

Okemos, Michigan 48864

### **Property Highlights**

- 1,958 SF office suite available for lease immediately
- · Restrooms within the suite
- · Professionally managed and maintained
- Easy access to I-96 @ Okemos
- Close to restaurants, hotels and retail
- Ample onsite parking

### Offering Summary

| Lease Rate:    | \$15.00 SF/yr (MG) |
|----------------|--------------------|
| Building Size: | 15,350 SF          |
| Available SF:  | 1,958 SF           |

| Spaces    | Lease Rate    | Space Size |
|-----------|---------------|------------|
| Suite 150 | \$15.00 SF/yr | 1,958 SF   |

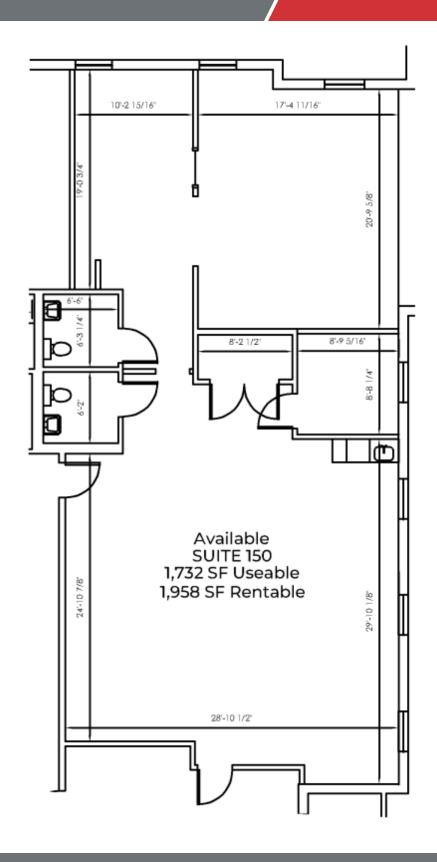
#### For More Information



Jeffrey Branch
Commercial Advisor
O: 517 487 9222 | C: 517 899 6368
jbranch@naimidmichigan.com

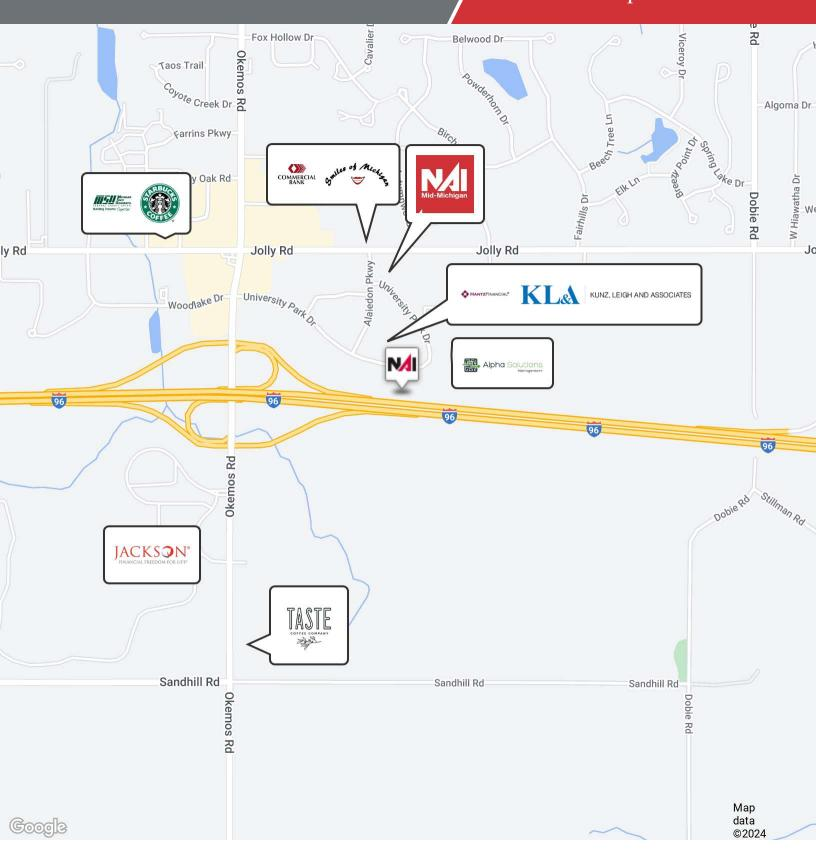


## For Lease 1,958 SF | \$15.00 SF/yr Office Space



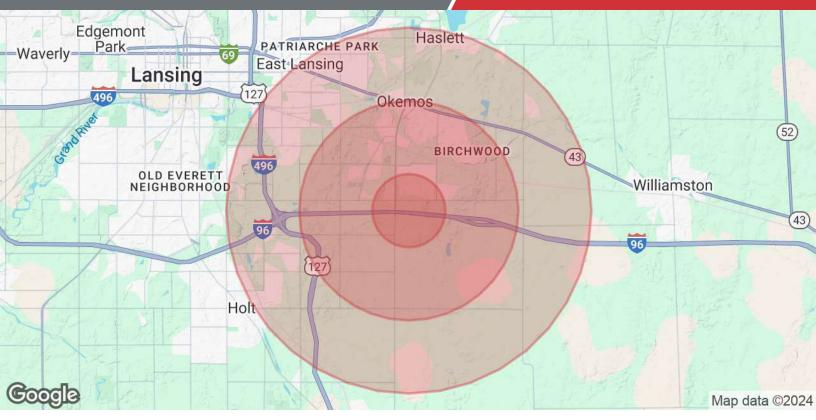
# Mid-Michigan

## For Lease 1,958 SF | \$15.00 SF/yr Office Space



# NAIMid-Michigan

For Lease 1,958 SF | \$15.00 SF/yr Office Space



| Population                            | 1 Mile                 | 3 Miles                               | 5 Miles         |
|---------------------------------------|------------------------|---------------------------------------|-----------------|
| Total Population                      | 2,012                  | 21,691                                | 76,716          |
| Average Age                           | 40                     | 40                                    | 35              |
| Average Age (Male)                    | 40                     | 39                                    | 34              |
| Average Age (Female)                  | 40                     | 41                                    | 35              |
| Households & Income                   | 1 Mile                 | 3 Miles                               | 5 Miles         |
| Total Households                      | 740                    | 8,454                                 | 27,578          |
| # of Persons per HH                   | 2.7                    | 2.6                                   | 2.8             |
|                                       | <b>.</b>               | <b>*</b> 4 <b>* * * * * * * * * *</b> | <b>\$00.004</b> |
| Average HH Income                     | \$156,265              | \$138,294                             | \$99,234        |
| Average HH Income Average House Value | \$156,265<br>\$445,678 | \$138,294                             | \$99,234        |

<sup>\*</sup> Demographic data derived from 2020 ACS - US Census