19100 VON KARMAN

	SF		
SUITE	AVAILABLE	CONTIG.	SUITE DESCRIPTION
250 豆	3,713	_	Double door entry, 7 window offices, conference room, kitchen and reception area.
280 🛱 🧕	2,864	_	4 Window offices, 1 interior office, conference room, kitchen and open area.
350 🗄 🥝	2,065	_	3 offices, conference room, Kitchen, and large open efficient space.
400 豆	4,591	6,782	Double door entry, 7 window offices, reception area, kitchen, copy area, cubicle space
430 🛱 🥝	2,191	6,782	SPEC SUITE. 3 Window offices, open area for cubicles, kitchen, storage, furniture included and open ceiling.
610 🛱	2,533	_	Conference room and very large open space with expansive glassline.
900 🗄 🥝	10,458	13,379	Double door entry, 14 window offices, 1 interior office, large open area and kitchen with private balcony and bridge access.
950 달	2,921	13,379	2 Window offices, sink and storage closet.













19200 VON KARMAN

SF			
SUITE	AVAILABLE	CONTIG.	SUITE DESCRIPTION
200 豆	7,183	11,199	Double door entry, 7 interior offices, window lined conference room, kitchen, open area and balcony.
220 🛱 🧕	2,313	-	SPEC SUITE. 2 Window offices, conference room and open area. Creative space with open ceiling throughout. Stained concrete, carpet tile, lighting, solid surface counter tops with mosaic back splash.
250 🛱 🥝	4,016	11,199	SPEC SUITE. Double door entry, 5 window offices, 1 conference room, copy room and cubicle space. Furniture is available.
300 豆	2,267	_	Double door entry, 3 window offices, kitchen and copy room.
350 🛱	1,580	4,204	Double door entry, 2 offices, conference room, and kitchen. Available within 30 days.
360 豆	2,624	4,204	Double door entry, 6 window offices, 2 interior offices, kitchen, storage room and copy room.
510 🛱	7,454	-	Double door entry, 1 window office, 2 interior conference rooms, 8 interior offices and open area.
870 🛱 🧕	2,354	_	1 Window office, open area and kitchen.
900 🛱	3,652	_	Double door entry, 4 window offices, 2 interior offices, kitchen, conference room & storage room. Bridge access.
940 🗄 🧕	3,681	_	8 Window offices, kitchen and open area.

Click to view floor plans

Olick to view virtual tours

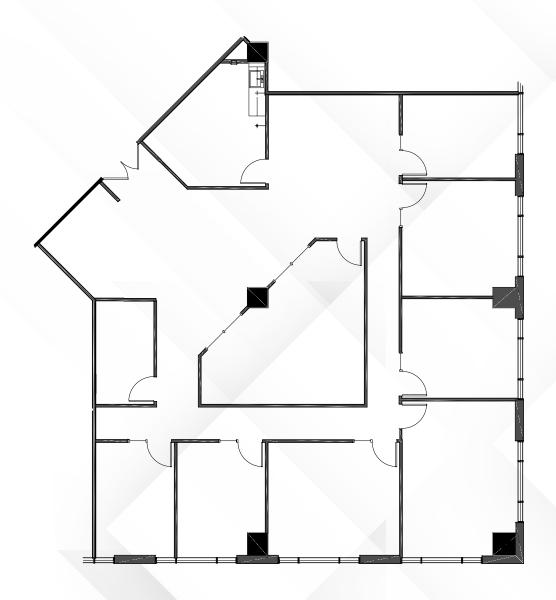








19100 | Suite 250 ±3,713 SF

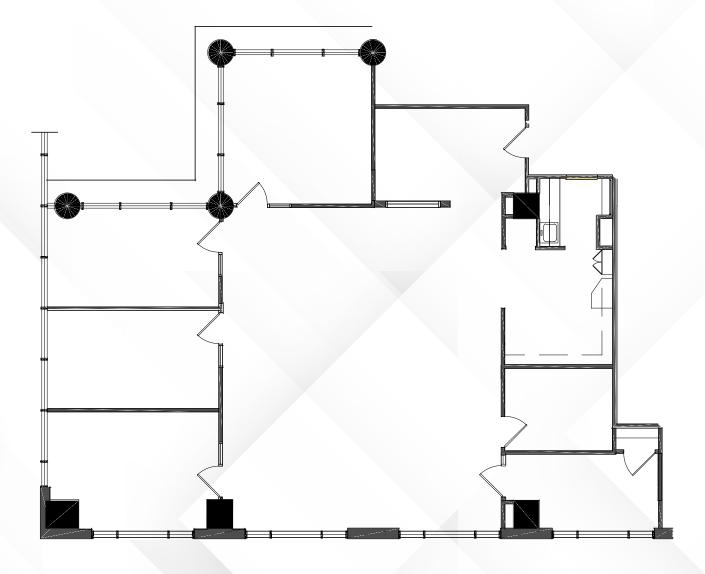


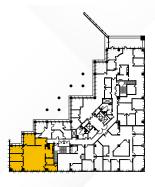




19100 | Suite 280 ±2,864 SF



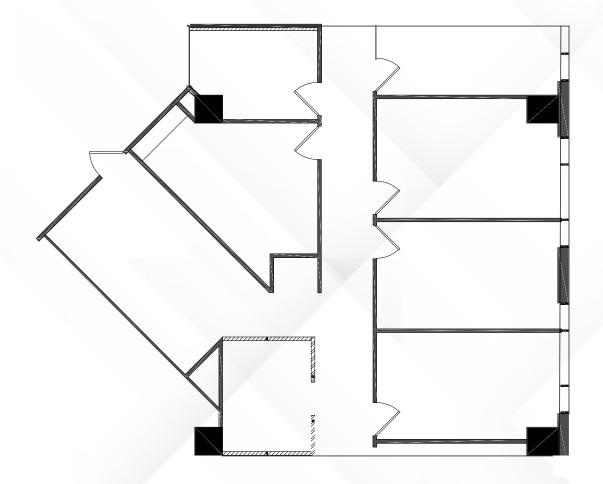






19100 | Suite 350 ±2,065 SF

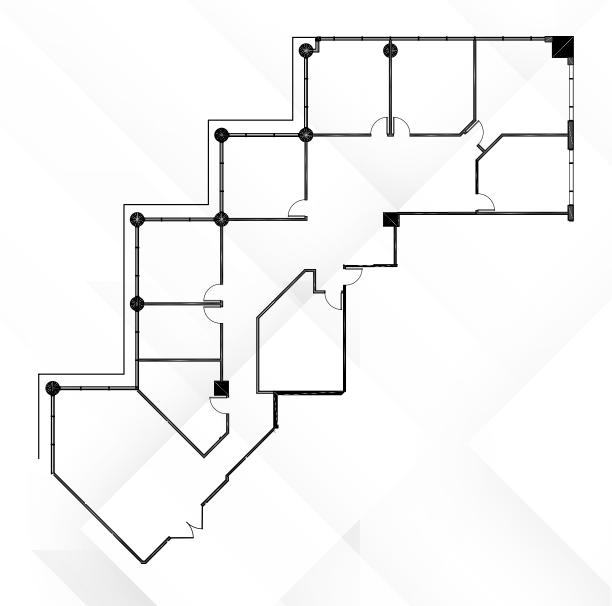








19100 | Suite 400 ±4,591 SF

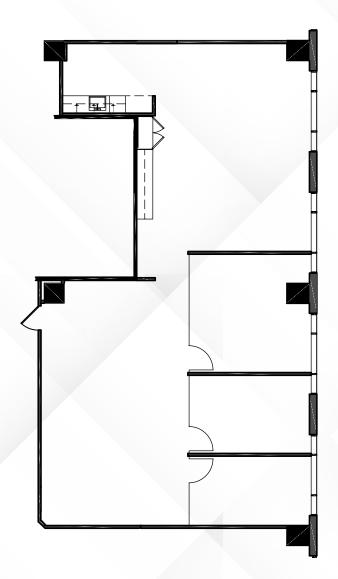






19100 | Suite 430 ±2,191 SF

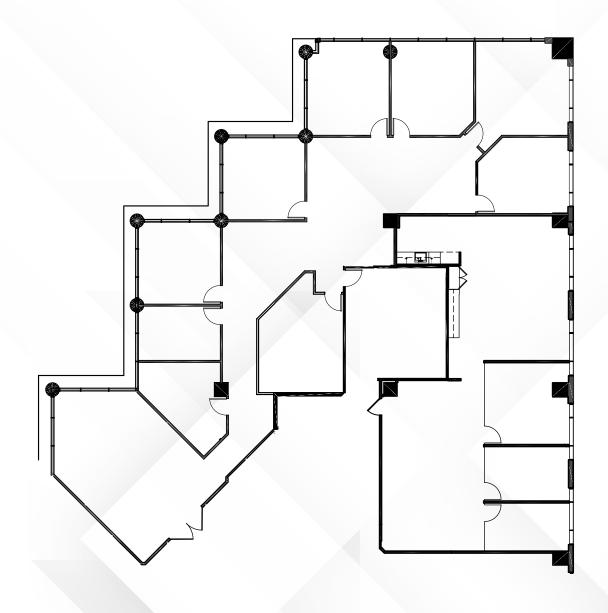
360°







19100 | Suite 400 & 430 ±6,782 SF







19100 | Suite 610 ±2,533 SF

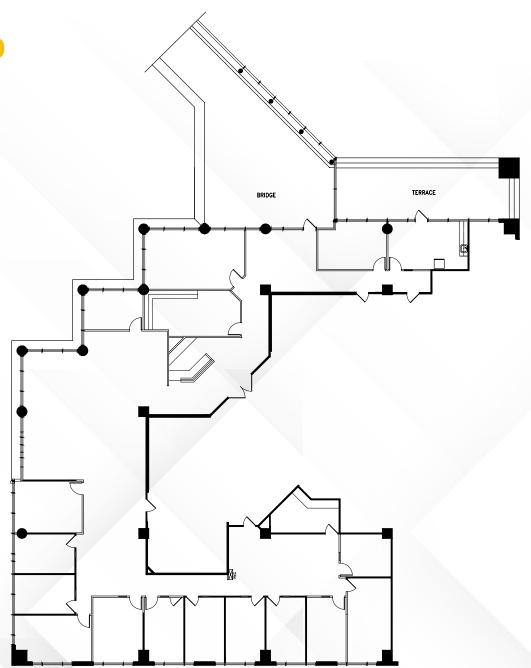


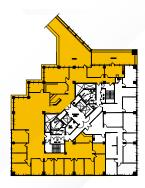




19100 | Suite 900 ±10,458 SF

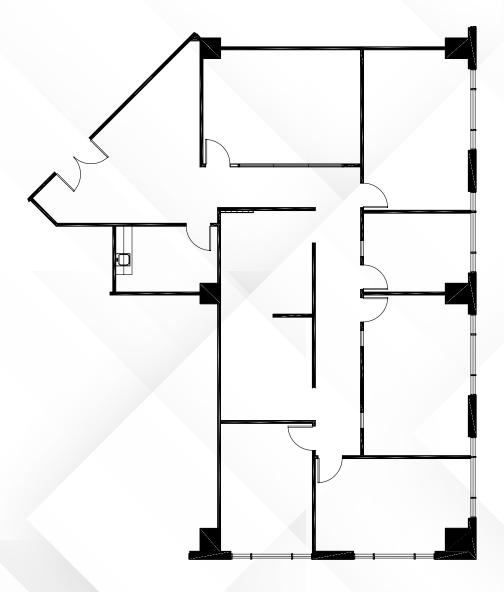








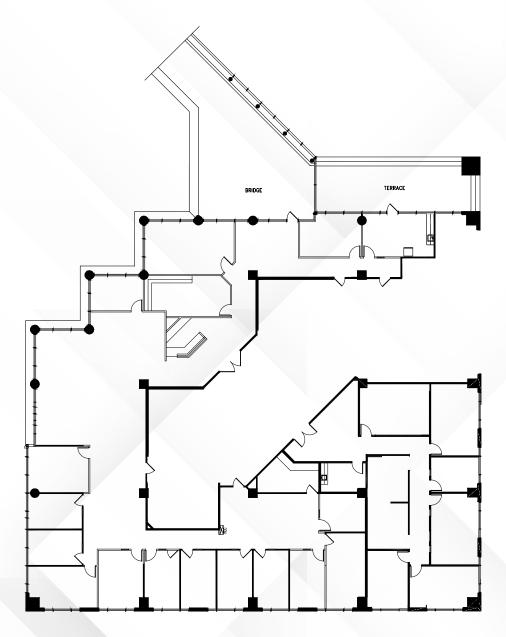
19100 | Suite 950 ±2,921 SF

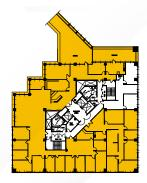






19100 | Suite 900 & 950 ±13,379 SF







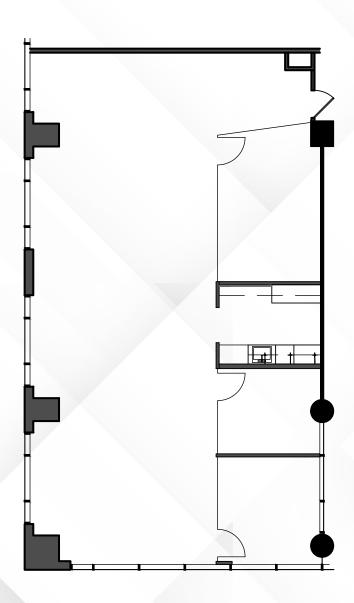
19200 | Suite 200 ±7,183 SF





19200 | Suite 220 ±2,313 SF

360°

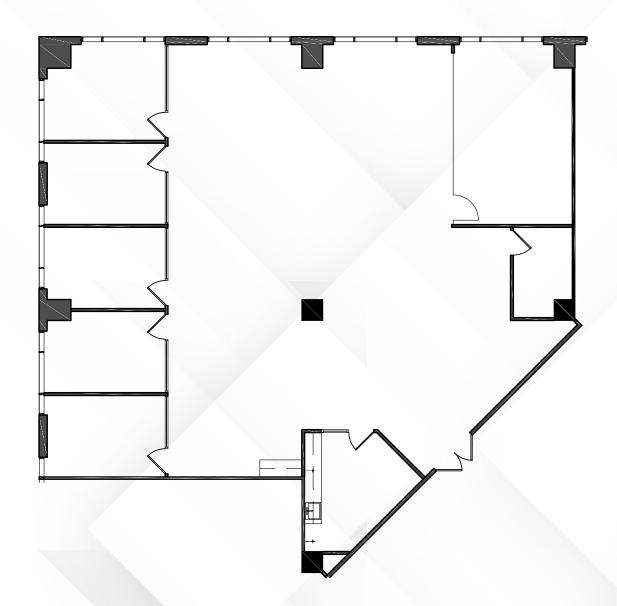






19200 | Suite 250 ±4,016 SF

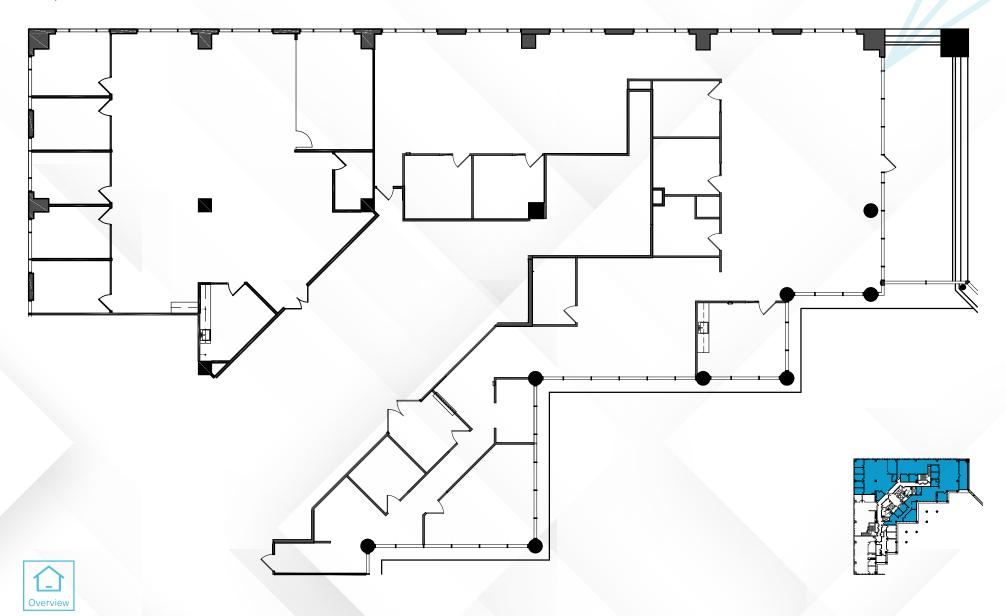




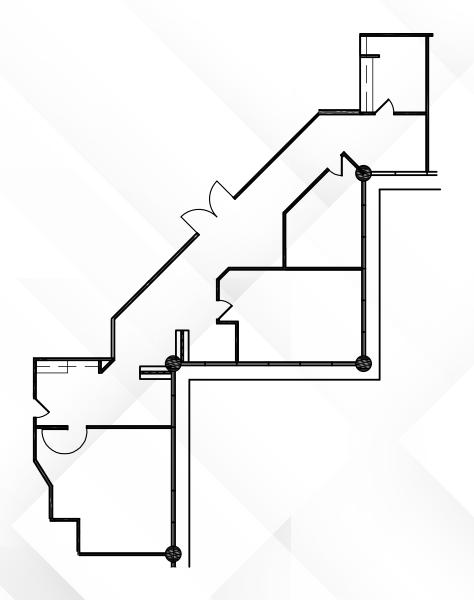




19200 | Suite 200 & 250 ±11,199 SF



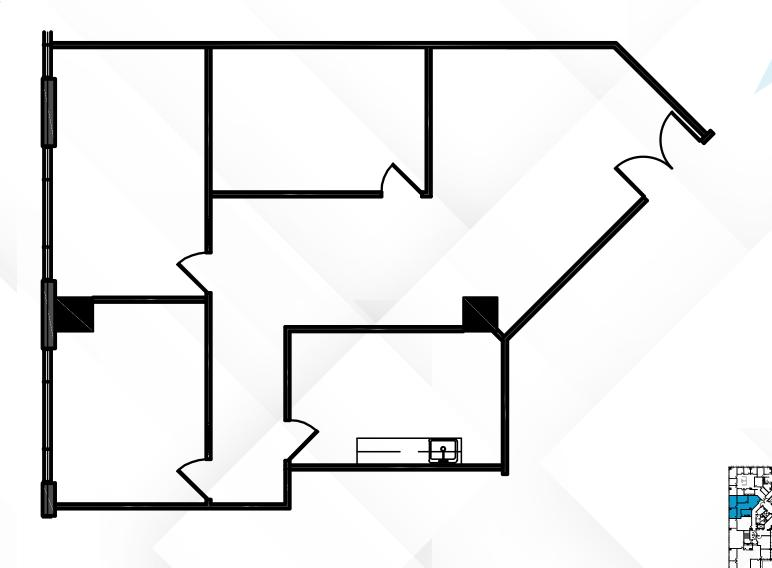
19200 | Suite 300 ±2,267 SF





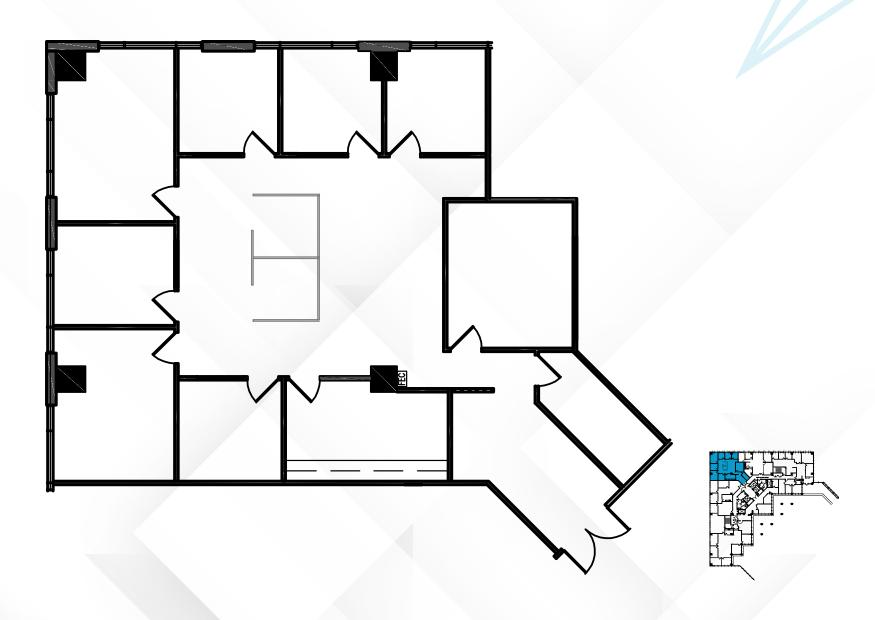


19200 | Suite 350 ±1,580 SF



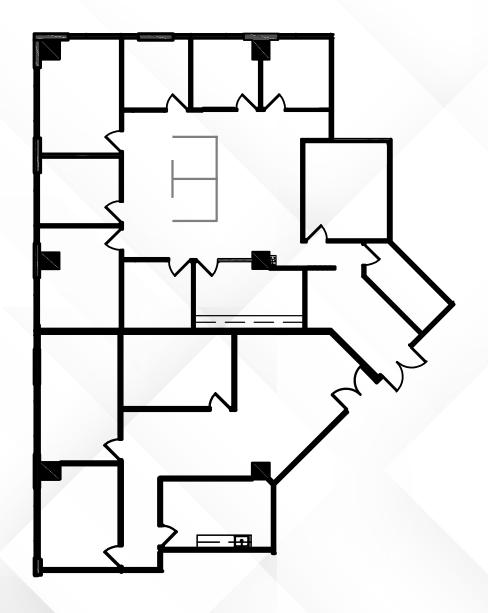


19200 | Suite 360 ±2,624 SF





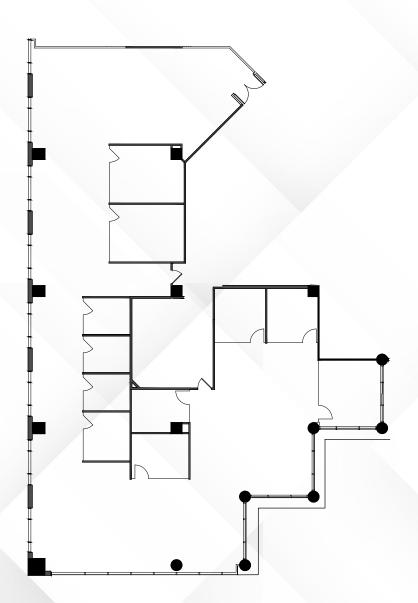
19200 | Suite 350 & 360 ±4,204 SF







19200 | Suite 510 ±7,454 SF

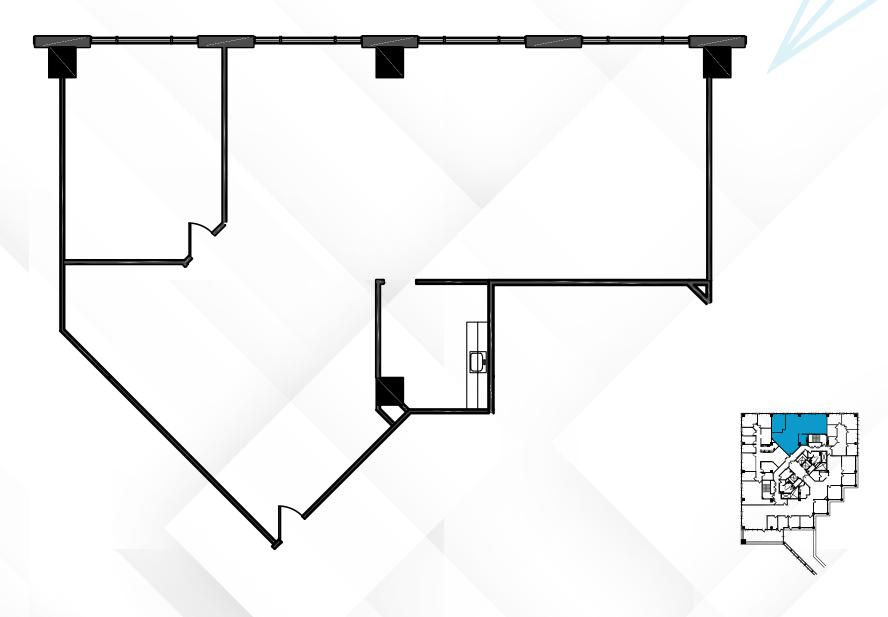






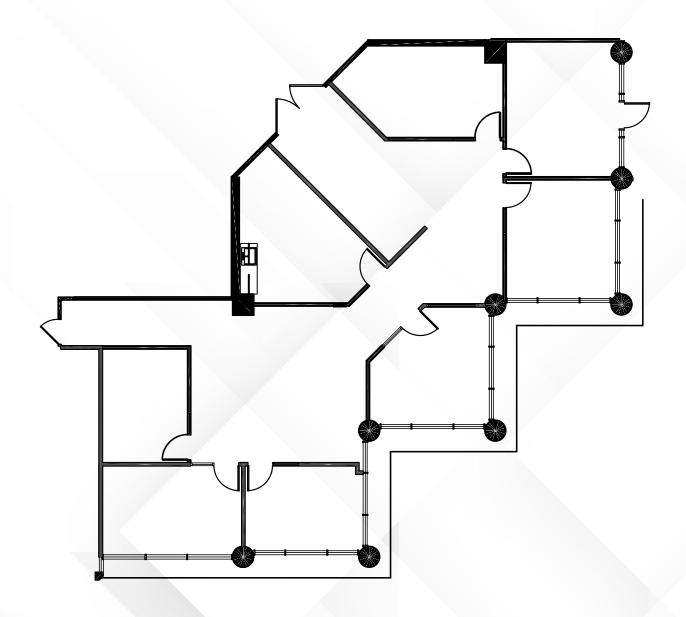
19200 | Suite 870 ±2,354 SF







19200 | Suite 900 ±3,652 SF







19200 | Suite 940 ±3,681 SF



