COMSTOCK PARKWAY INDUSTRIAL CENTER

CRANSTON, RI



FOR MORE INFORMATION CONTACT





COMSTOCK PARKWAY INDUSTRIAL CENTER CRANSTON, RI

Comstock Industrial Parkway Center is a fully approved two building industrial center in RI's Western Cranston Industrial Park. The site is 0.6 miles from newly expanded access ramps to I-295 (at exit 6) which provides convenient access to Providence, RI via RI's newly rebuilt Rte 6/Rte 10 connector highway. The project is being developed in two phases. Phase 1 is underway and will conclude with the delivery of the smaller 50k SF building in Q1 2025. Phase 2, the 200k SF building, will commence as a built to suit project for a tenant, or in Q1 of 2025 with a late 2025 delivery date. Buildings include all industrial grade utilities. Exit 6 was recently improved with a new Seasons trucking gas station with high speed diesel and DEF pumps.

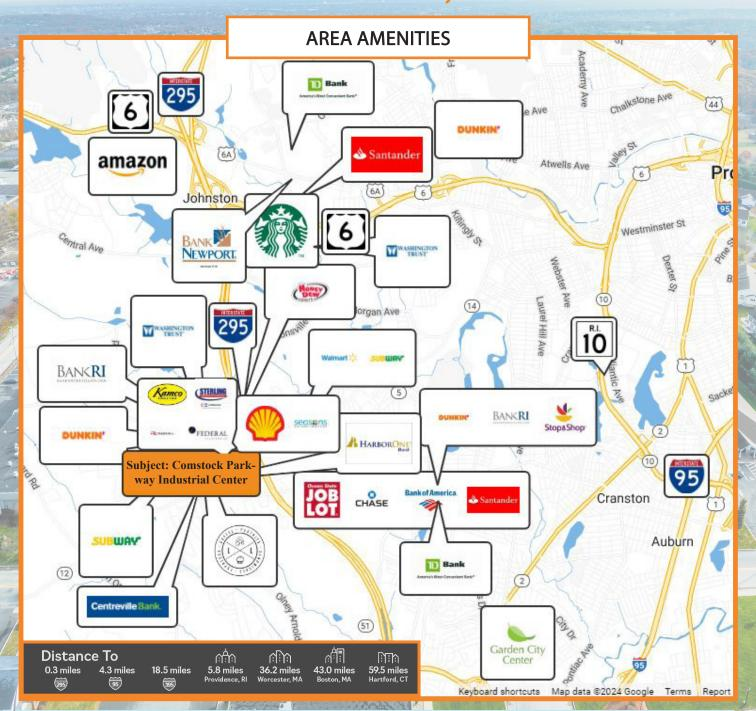
FULLY APPROVED | TWO PHASE PROJECT | SITE PLAN



FOR MORE INFORMATION CONTACT

COMSTOCK PARKWAY INDUSTRIAL CENTER

CRANSTON, RI

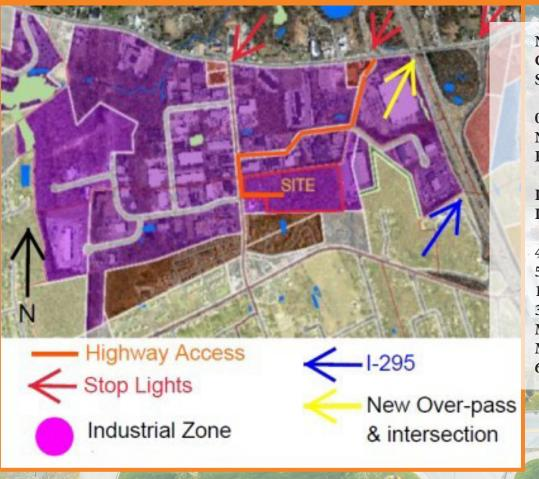


FOR MORE INFORMATION CONTACT

COMSTOCK PARKWAY INDUSTRIAL CENTER

CRANSTON, RI

ACCESSIBILITY HIGHLIGHTS



New Seasons Market/Shell Gas Station with High Speed Diesel & DEF Bay

0.3 Miles to I-295 Newly Widened/Rebuilt Entrance Ramps to I-295

I-295 & RT-6 Recently Improved

4.3 Miles to I-95
5.8 Miles to Providence
13 Miles to MA Stateline
36.2 Miles to Worcester,
MA 38 Miles to Taunton,
MA 43 Miles to Boston, MA
60 Miles to Hartford, CT

FOR MORE INFORMATION CONTACT

COMSTOCK PARKWAY INDUSTRIAL CENTER

CRANSTON, RI

DEMOGRAPHICS

Radius	Population	Average HH Income	
1 Mile	5,141	\$108,158	
5 Miles	208,157	\$79,632	
10 Miles	617,386	\$85,110	

LABOR BASE

City	Pop	Dist, Mi	Rush Hr.
Cranston	81,274	na	na
Johnston	29,322	4.4	8 - 12 min
Scituate	10,658	6.6	12 - 14 min
Providence	179,335	7.5	16 - 24 min
West Warwick	28,874	7.9	16 - 20 min
North Providence	32,559	9.7	14 - 22 min
Warwick	80,847	11.2	16 - 26 min
Smithfield	21,430	12	16 - 24 min
Pawtucket	71,844	14	18 - 28 min
East Greenwich	13,103	15.6	18 - 26
Central Falls	19,398	15.8	22 - 35 min
Woonsocket	41,603	19.5	22 - 35 min
North Kingstown	26,320	21	24 - 35 min
Attleboro	44,434	21.3	28 - 40 min
City of Taunton	56,843	28.2	40 - 60 min
City of Fall River	88,930	28.8	30 - 40 min
Total:	826,774		

FOR MORE INFORMATION CONTACT

COMSTOCK PARKWAY INDUSTRIAL CENTER

CRANSTON, RI

PHASE ONE FLOOR PLAN | 50,000 SF EXPANDABLE TO 70,000 SF



Delivery Q1 2025

PHASE ONE HIGHLIGHTS

- Phase I Building: 50,000± to 70,000± SF
- Will Subdivide to 10,000± SF
- 17.31± Acres of Land
- Twelve (12) Loading Docks
- One (1) Drive In Door Per Tenant
- Column Spacing: 50' x 50' (typical) with 60' speed bay
- Vehicle Parking: 60 Spaces
- Trailer Parking on Site
- Clear Height: 32'
- Zoned Light Industrial (M-1)
- 7" Reinforced Floor Slab
- Utilities on Site: Gas, Electric, Water & Sewer
- Power: 2000 AMP, 3-Phase, 227/480V

Class A, High Bay Industrial Warehouse

32' Clear
12 Tailboard docks
Drive in Doors
Ample Lay Out Area
60 Standard Vehicle Spaces

FOR MORE INFORMATION CONTACT


KEVIN CASEY | 401-464-2663 | KCASEY@SREARI.COM GEORGE PASKALIS | 401-374-7038 | GEORGE@MGCOMMERCIAL.COM

All information furnished regarding property for sale, rental or financing is from sources deemed reliable. But no warranty or representation is made as to the accuracy thereof and same is submitted subject to errors omissions, change or price, rental or other conditions, prior sale lease or financing or withdrawal without notice.

COMSTOCK PARKWAY INDUSTRIAL CENTER

CRANSTON, RI

PHASE TWO FLOOR PLAN | 199,180 SQUARE FEET OF PROPOSED SPACE



Delivery Q2 2025 with Tenant or Q1 2026 in Phasing

PHASE TWO HIGHLIGHTS

- Phase II Building: 199,180± SF
- Will Subdivide
- Forty (40) Loading Docks
- Four (4) Drive In Doors
- Column Spacing: 50' x 50' (typical) with 60' speed bay
- · Vehicle Parking: 148 Spaces
- Trailer Parking: 30 Spaces
- Clear Height: 32'
- Zoned Light Industrial (M-1)
- 7" Reinforced Floor Slab
- Utilities on Site:
 Gas, Electric, Water & Sewer
- Power: 3000 AMP, 3-Phase, 227/480V

Class A, High Bay Industrial Warehouse

Build to Suit Options Ample Lay Out Area

FOR MORE INFORMATION CONTACT

KEVIN CASEY | 401-464-2663 | KCASEY@SREARI.COM GEORGE PASKALIS | 401-374-7038 | GEORGE@MGCOMMERCIAL.COM

All information furnished regarding property for sale, rental or financing is from sources deemed reliable. But no warranty or representation is made as to the accuracy thereof and same is submitted subject to errors omissions, change or price, rental or other conditions, prior sale lease or financing or withdrawal without notice.