

# **Industrial**Specifications

(4) 14' x 14' Drive-In Doors

(1) 9' x 12' Drive-In Door

(1) Double Dock Well with

(2) 10' x 10' Drive-In Doors

16' Eaves

Clear Span; No Columns

34 Striped Parking Spaces

Fenced Yard Area

**New Exterior Paint Pending** 









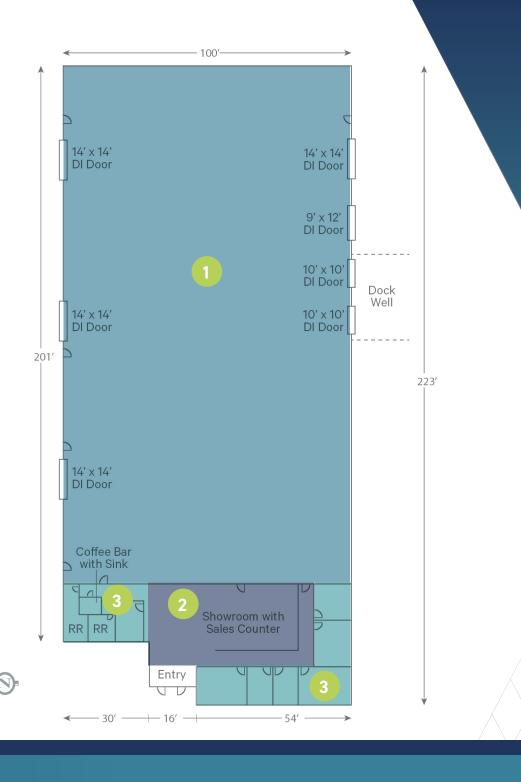
# Floorplan

1 WAREHOUSE

2 SHOWROOM

3 OFFICES

Drawing not to scale Measurements are approximate



### **Photos**









#### **Photos**










## **Photos**

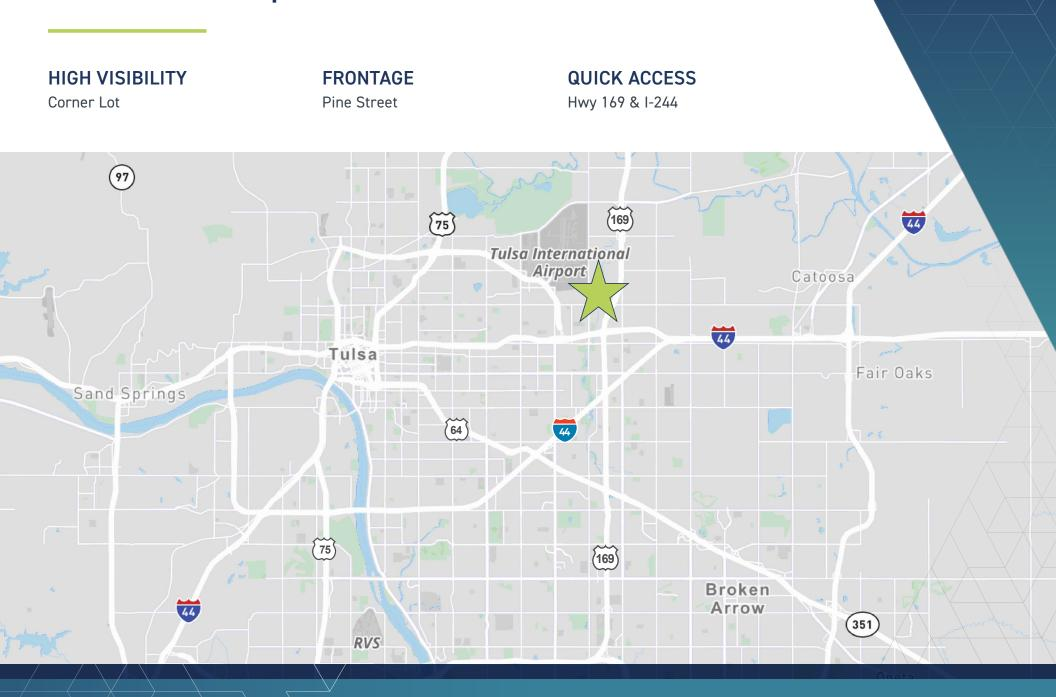








# **Location** Map





JAMES (JAMIE) HILL, SIOR, CCIM

First Vice President +1 918 392 7206 jamie.hill@cbre.com

#### **SPENCER SHEETS**

Senior Associate +1 918 392 7240 spencer.sheets@cbre.com



© 2024 CBRE, Inc. All rights reserved. This information has been obtained from sources believed reliable, but has not been verified for accuracy or completeness. You should conduct a careful, independent investigation of the property and verify all information. Any reliance on this information is solely at your own risk. CBRE and the CBRE logo are service marks of CBRE, Inc. All other marks displayed on this document are the property of their respective owners, and the use of such logos does not imply any affiliation with or endorsement of CBRE. Photos herein are the property of their respective owners. Use of these images without the express written consent of the owner is prohibited.