# HIGH VISABILITY OFFICE SPACE

11960 Westline Industrial Drive Maryland Heights, MO 63146





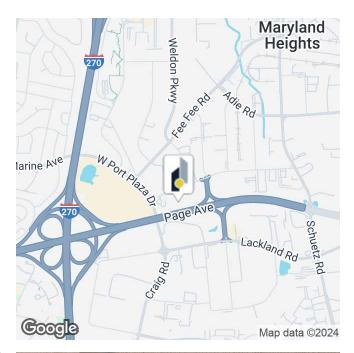
FOR LEASE

### **ABUNDANT POTENTIAL**

92,640 SF Class B office building with multiple suites available for lease. Amenities include signage opportunities on Page Avenue, Prime Westport location with Westport Plaza amenities within walking distance, and aggressive tenant improvement allowance.

Potential Uses for this Property: Office Education/Training Center Call Center

The building is located in the city of Maryland Heights, located just east of I-270 and south of Page Avenue in the Olive-270/Westport submarket. The Olive-270/Westport submarket contains a total of 7.5 million square feet of office space. Its close location to Westport Plaza accommodates numerous support services, restaurants and hotels. The location provides excellent access to interstates, St. Louis-Lambert International Airport and into St. Charles and St. Charles County.







#### **ABOUT MARYLAND HEIGHTS**

https://www.marylandheights.com/about\_us/facts\_\_\_demographics.php



**Population** 



Households

**S70K** 





**Square Miles** 

Avg. HH Income Housing Units

## **PROPERTY FEATURES**



- Prime Westport location
- Aggressive tenant improvement allowance
- Signage opportunity facing Page Avenue with 67,474 VPD
- Owner/broker




- Shops and restaurants in Westport Plaza within walking distance
- Central location with easy access to major highways and Lambert International Airport



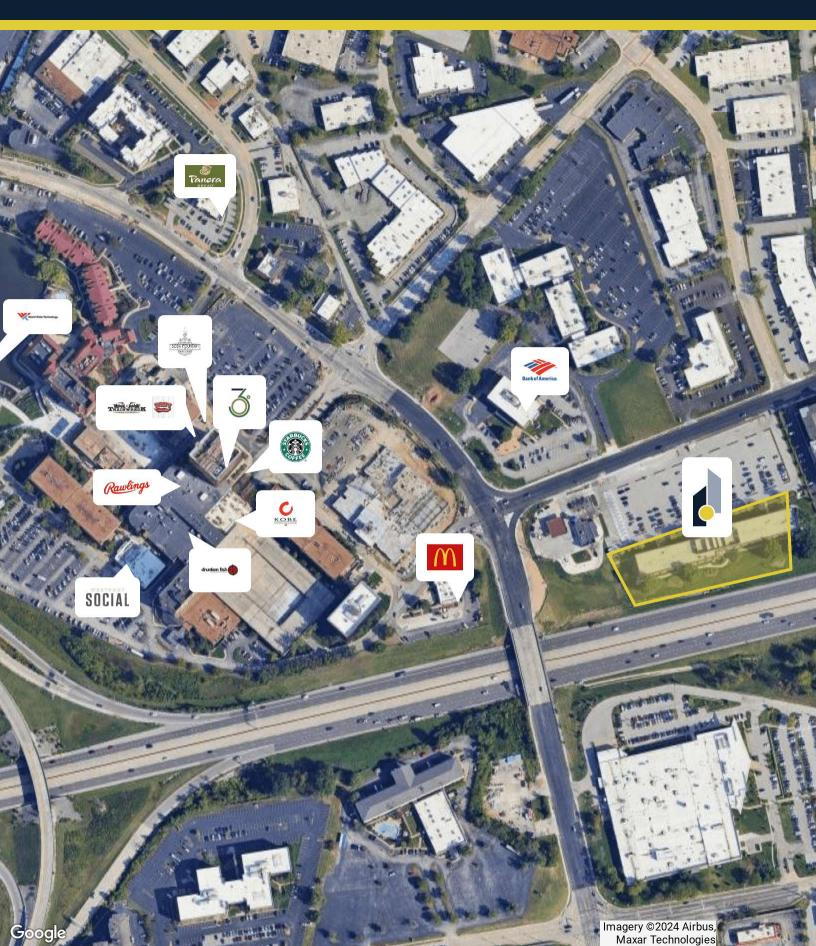
- Modern tenant build outs
- Fiber internet served



# **ADDITIONAL PHOTOS**



### **RETAILER MAP**





Joel Meyer | SIOR Principal 314.744.8992 jmeyer@intcre.com





Michael Backer Vice President | Brokerage 314.744.8979 mbacker@intcre.com





**Ed Backer | SIOR** Principal 314.744.8997 ebacker@intcre.com





**Ericka Seidel** Senior Associate | Brokerage 314.528.2296 eseidel@intcre.com





11701 BORMAN DRIVE, SUITE 100 | ST. LOUIS, MO 63146 | WWW.INTELICACRE.COM