

# For Lease Office



# Bethlehem Medical Arts Center

5325 Northgate Drive, Bethlehem, Northampton County, PA

# **Property Features**

- Two-story, Class A office building
- Prime first-floor suites offer exceptional visibility and convenience for patients.
- Modern lobby and common area renovations
- High foot traffic and ample parking
- Ideal mix of medical and office professionals
- Located in a high density residential area, excellent demographics
- Directly off Route 512, easy access to Routes 22, 33, & 378



AVAILABLE SF	936 – 13,167 SF
BUILDING SIZE	53,656 SF
LEASE RATE	\$20.00/SF Modified Gross
INCENTIVES	Generous TI Package; Free Rent

#### For more information:

Sarah Finney Miller

Jennifer Kennedy

610.871.1719 | sfinney@naisummit.com 610.871.1707 | jennkennedy@naisummit.com

NO WARRANTY OR REPRESENTATION, EXPRESS OR IMPLIED, IS MADE AS TO THE ACCURACY OF THE INFORMATION CONTAINED HEREIN, AND THE SAME IS SUBMITTED SUBJECT TO ERRORS, OMISSIONS, CHANGE OF PRICE, RENTAL OR OTHER CONDITIONS, PRIOR SALE, LEASE OR FINANCING, OR WITHDRAWAL WITHOUT NOTICE, AND OF ANY SPECIAL LISTING CONDITIONS IMPOSED BY OUR PRINCIPALS. NO WARRANTIES OR REPRESENTATIONS ARE MADE AS TO THE CONDITION OF THE PROPERTY OR ANY HAZARDS CONTAINED THEREIN ARE ANY TO BE IMPLIED.

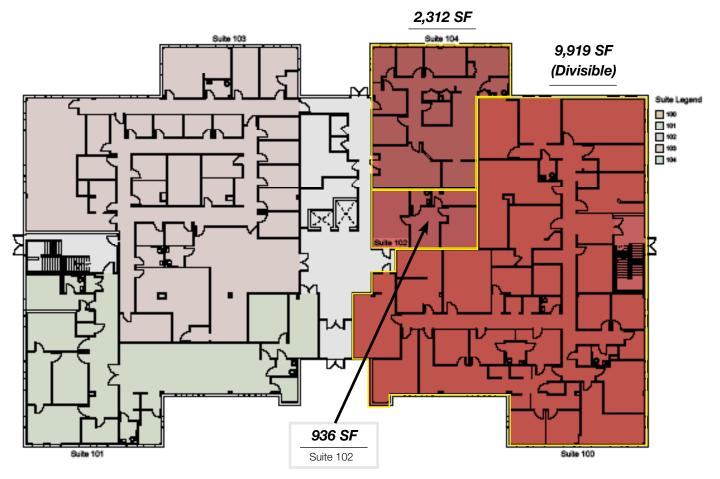
#### **NAI Summit**

1620 Pond Rd, Suite 150 Allentown PA 18104 610.264.0200 | naisummit.com

# For Lease 936 - 13,167 SF Office



# BUILDING PLAN FIRST FLOOR



These prime first-floor suites offer prominent visibility and convenient access for patients. The three available suites can be combined for a total of 13,167 SF.



### **SUITE 100 TOUR**

Scan QR code with mobile device

**CLICK TO VIEW** 

# Available Suite(s)

SUITE	SIZE	RATE	AVAILABLE
#100	9,919 SF (Divisible)	\$20.00/SF MODIFIED GROSS	Now
#102	936 SF	\$20.00/SF MODIFIED GROSS	January 1, 2025
#104	2,312 SF	\$20.00/SF MODIFIED GROSS	April 1, 2025



#### **NAI Summit**

1620 Pond Rd, Suite 150 Allentown PA 18104 610.264.0200 | naisummit.com

#### For more information:


Sarah Finney Miller 610.871.1719 sfinney@naisummit.com

## Jennifer Kennedy

610.871.1707 jennkennedy@naisummit.com

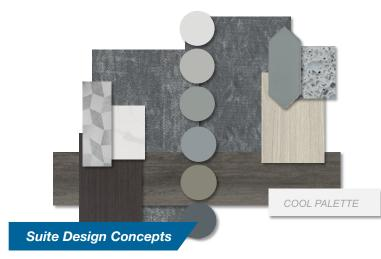
# 5325 Northgate Drive Bethlehem, PA









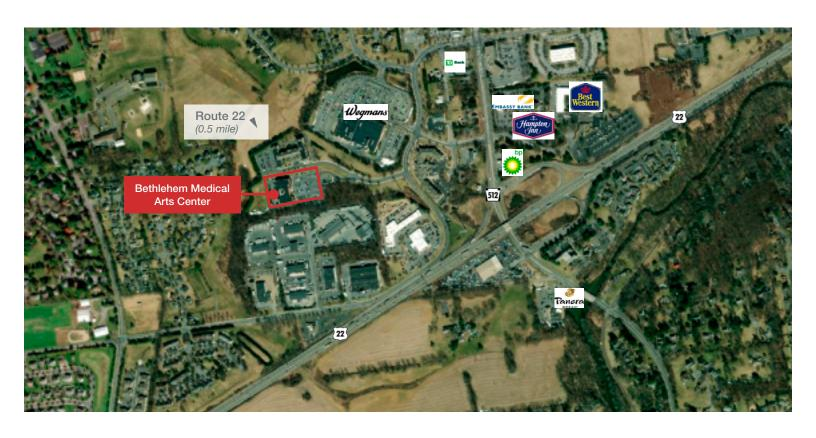






#### **NAI Summit**

# 5325 Northgate Drive Bethlehem, PA



## **Area Overview**

Corporate neighbors include: medical professionals, senior housing facility, dental and orthodontics specialists, and insurance providers

Variety of area amenities, banking, restaurants, retail, groceries, gas, and hotels

Conveniently located near Routes 512 and 22.

## AREA **DEMOGRAPHICS**

Key Facts	1 Mile	3 Miles	5 Miles	
Population	6,507	65,084	174,975	
Median Age	52.6	44.0	40.3	
Average HH Income	\$124,254	\$107,756	\$99,757	
Total Businesses	382	3,193	6,583	
Total Employees	5,878	43,249	109,461	

# TRAFFIC COUNTS

**NAI Summit** 

1620 Pond Rd, Suite 150

610.264.0200 | naisummit.com

Allentown PA 18104

Street	Distance	Cross-Street	Year	Count
Beth Bath Pike	0.22		2021	11,588
Beth Bath Pike	0.37		2021	16,742
Bath Pike	0.43	PkPl	2021	18,888

