

Building HIGHLIGHTS



605 Freeway Visibility

Immediate Access to 605 Fwy Via Capitol Ave to Rose Hills Rd



Fenced Secure Truck Loading Area and Car Parking



Modern
Distribution Facility



15 Minutes from Downtown LA




Clear Height 24'

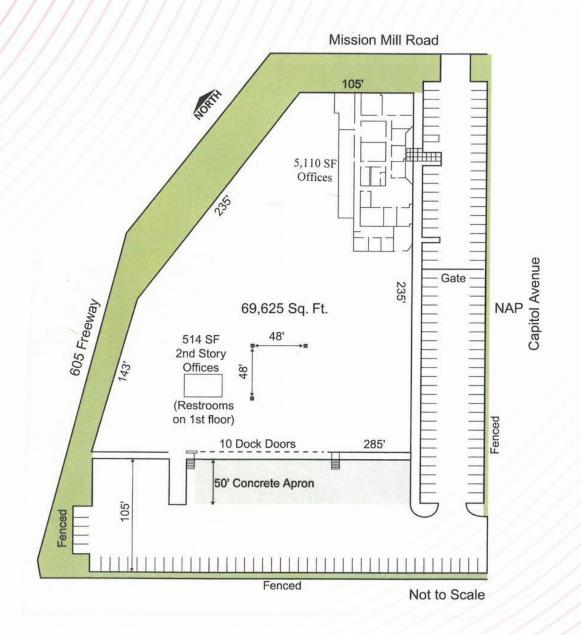


10 Dock High Positions
1 Ground Level Door

Lease Rate:

\$1.45 PSF/Mo Gross OPEX: \$0.075 PSF





SITE PLAN

9950

MISSION MILL RD



±69,625 SF



LAND SIZE

±152,052 SF / ±3.49 Ac



PARCEL NO

8124-012-024



Warehouse/Distribution



ZONING

YEAR BUILT

























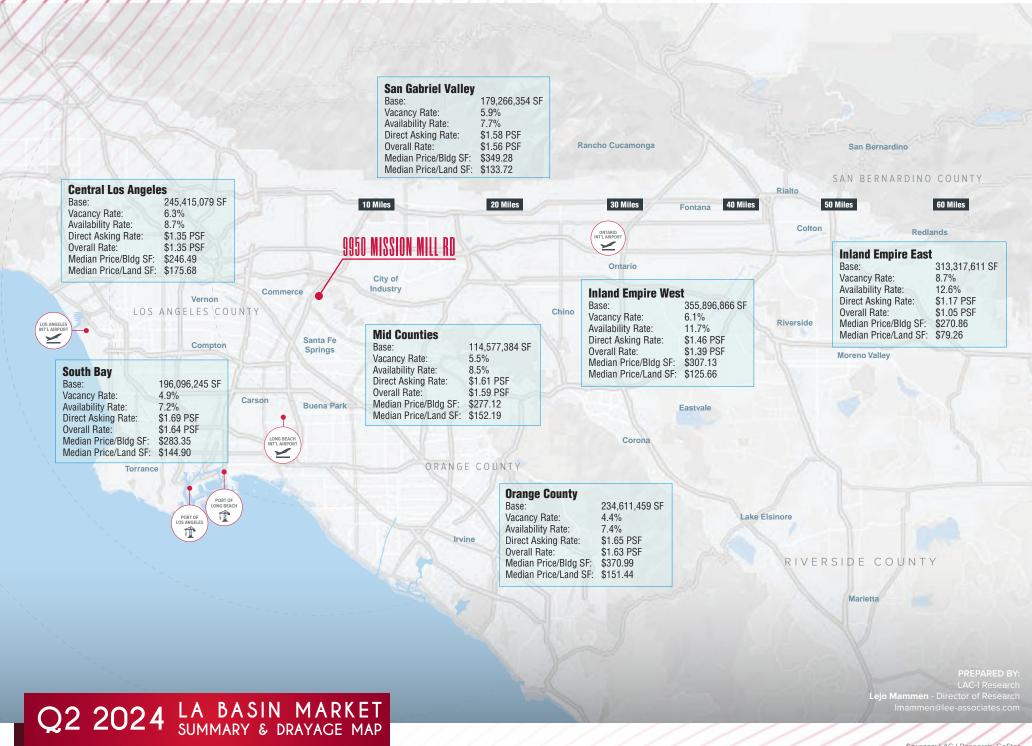


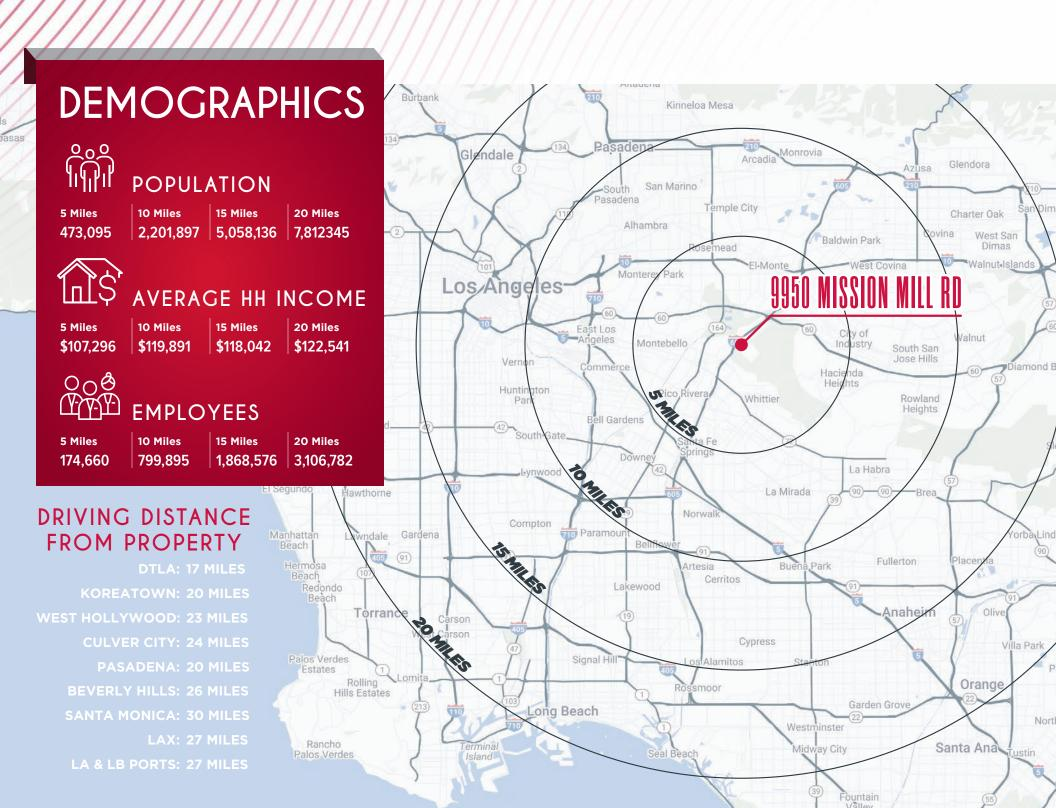












PETER D. BACCI

SIOR | Executive VP, Principal

pbacci@lee-associates.com

323.767.2022

LIC NO 00946253

MICHAEL H. TSAPARIAN

CCIM | SIOR | Executive VP, Principal

mtsaparian@lee-associates.com

323,767,2111

LIC NO 00901326

JP GORMLY

Vice President, Principal

jpgormly@lee-associates.com

323.767.2036

LIC NO 01921853

9950
MISSION MILL RD
PICO RIVERA, CA 9060 1







The information contained herein is obtained from sources believed to be reliable. However, we have not verified it and make no guarantees, warranties or representations as to the completeness or accuracy thereof. The presentation of this property is used for example and is submitted subject to errors, omissions, change of price or conditions, and is subject to prior sale, lease or withdrawal without notice.