For Sale



9010 SOUTH 150 EAST, SANDY, UT 84070

Industrial Zoned Bldg. In the Heart of Sandy City







Office/ Industrial in the heart of Sandy City, UT

CBRE is pleased to present the Sandy City Fire Station, an 18,953 square foot building on 1.63 acres. The Sandy Fire Station offers a unique opportunity to purchase a free-standing building in the heart of Sandy City, with industrial zoning in an amazing location.

This area of Sandy is where all the action is. Only steps from the Historic Sandy TRAX Station, and around the corner from the Real Soccer Stadium, Jordan Commons, The Mountain America Expo Center and The Shops at South Town, this location is sure to satisfy all of your location requirements.

Property Highlights



18,953 Sq. ft. Total



6,132 Sq. ft. Warehouse



1.63



3 phase Power



Back-up
Generator



Zoning



Ground-level, drive-through, 15 ft.-high doors




37
Parking
Stalls



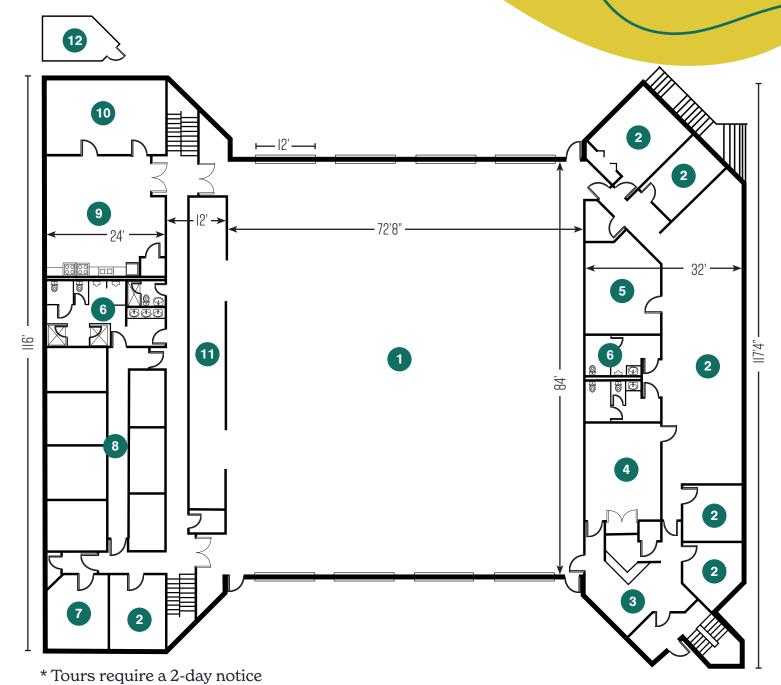
\$5.75M Sale Price *See Permitted Land Use Matrix





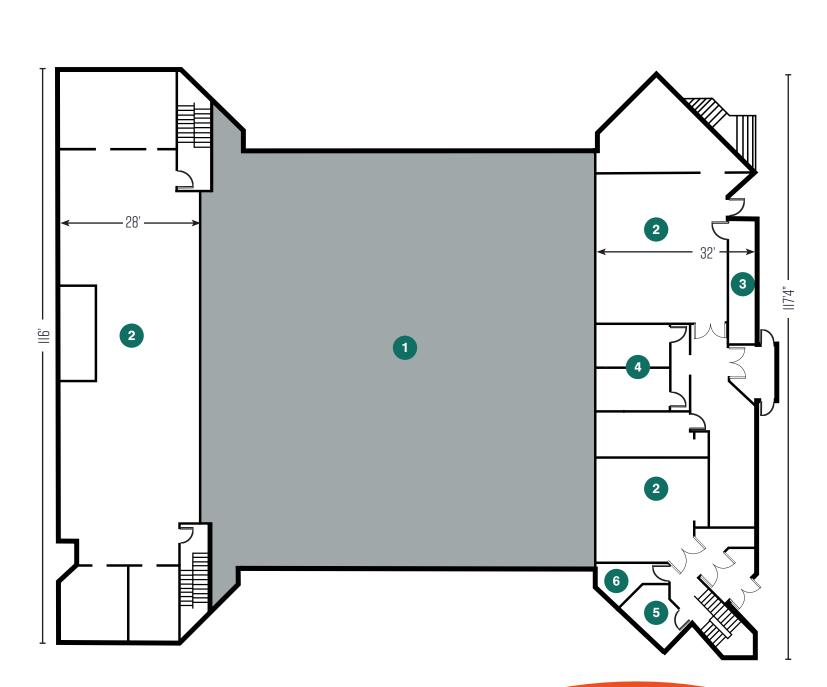
Ground Level

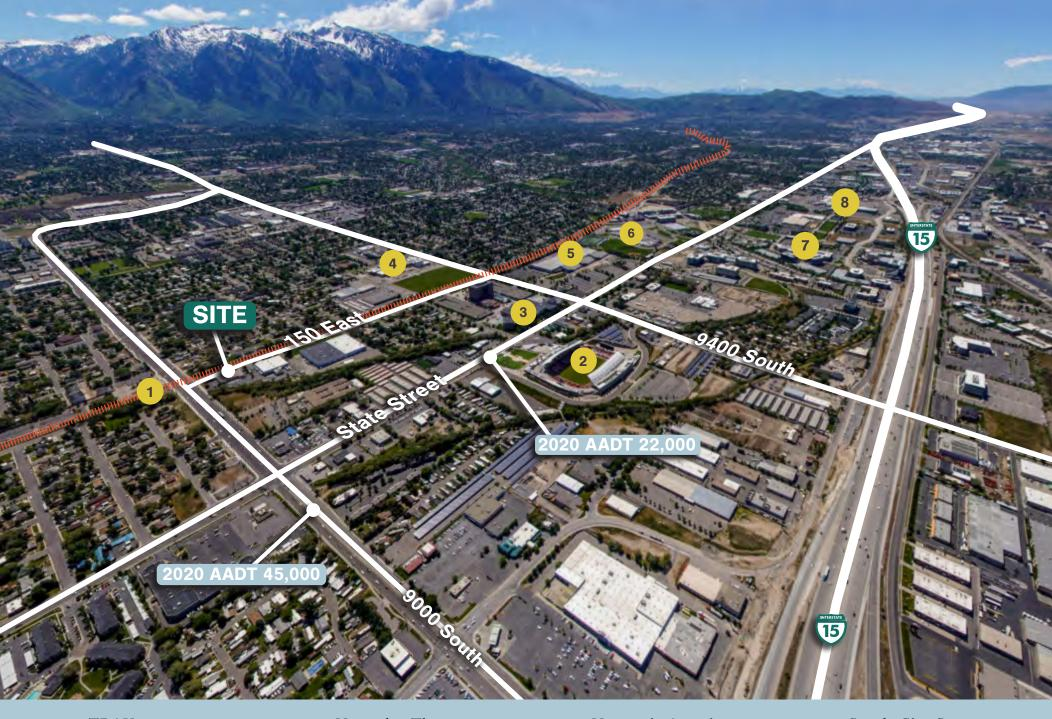
- 1 Warehouse
- 2 Office Space
- 3 Reception
- 4 Conference Room
- 5 Workroom
- 6 Restrooms
- 7 Lobby
- 8 Dormitory
- 9 Kitchen
- 10 Dayroom
- 11 Storage
- 12 Generator




Basement

- Unexcavated
- 2 Open Space
- 3 Furnace
- 4 Restroom
- 5 Lunch Room
- 6 Mechanical





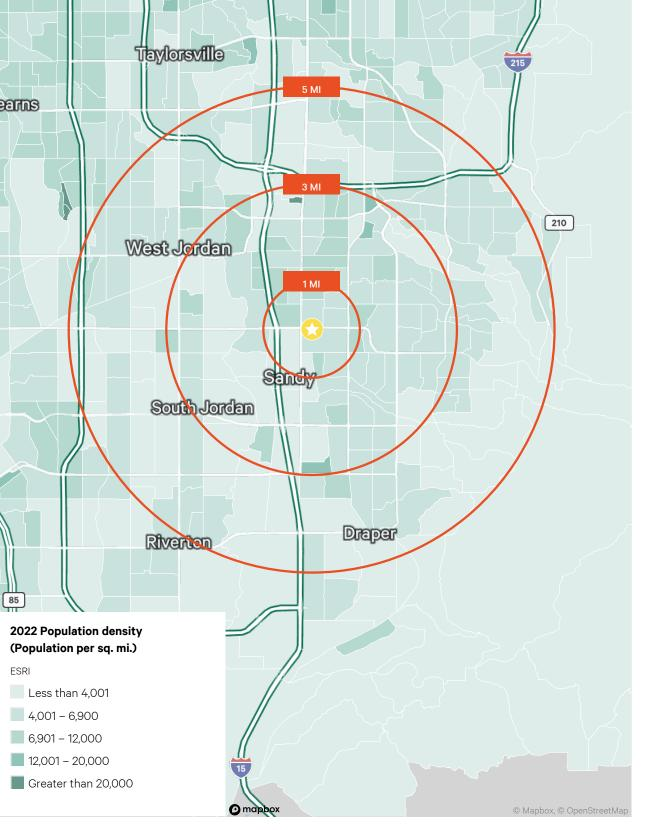
- Real Salt Lake Stadium
- Megaplex Theaters at Jordan Commons
- Mount Jordan Middle School
- Mountain America
 Exposition Center
- 6 Jordan High School
- 7 Sandy City Center Sandy City Hall
- The Shops at South Town











Demographics

Destination	Distance
Interstate 15	0.7 mile
Expo Center	0.8 mile
Sandy City Center	1.8 miles
The Shops at South Town	2 miles
Downtown SLC	13 miles
SLC Airport	18 miles
Interstate 215	4 miles

Population

17,997 1 Miles


132,456 3 Miles

342,860 5 Miles **HH Income**


\$67,794 1 Miles

\$80,385 3 Miles

\$91,435 5 Miles









8

Area Info

Sandy City

Sandy City, Utah, is known for its proximity to outdoor recreation areas like the Wasatch Mountains and ski resorts. It's also home to the Rio Tinto Stadium, where the Real Salt Lake soccer team plays. The city offers a mix of suburban living and access to nature, making it a desirable place for residents who enjoy outdoor activities.



Population Sandy City is located in the Salt Lake City metropolitan area in Salt Lake County with a population of 95,547, making it the sixth largest city in Utah.



Labor Force
Sandy City has a
strong labor force with
a low unemployment
rate and higher than
average median HH
Income \$100,749,
compared to the
national median of
\$67,521.



Transportation
Sandy City is
centrally located
between Salt Lake
City and Utah
County with excellent
public transportation
options and easy
access to I-15 and
I-215.



Amenities
Sandy City is situated
near the Wasatch
Mountains, offering
residents and visitors
access to many outdoor
activities. The area also
has multiple shopping
centers, community
events and cultural

attractions.











Contact Us

Patrick Juhlin First Vice President + 1 801 869 8005 patrick.juhlin@cbre.com

Bruce Zollinger First Vice President + 1 801 869 8040 bruce.zollinger@cbre.com

© 2023 CBRE, Inc. All rights reserved. This information has been obtained from sources believed reliable but has not been verified for accuracy or completeness. CBRE, Inc. makes no guarantee, representation or warranty and accepts no responsibility or liability as to the accuracy, completeness, or reliability of the information contained herein. You should conduct a careful, independent investigation of the property and verify all information. Any reliance on this information is solely at your own risk.



