**Property For Sale** 

## 243 Nassau Boulevard

243 Nassau Boulevard West Hempstead, NY 11552





For More Information:

### Hootan Moeirzadeh

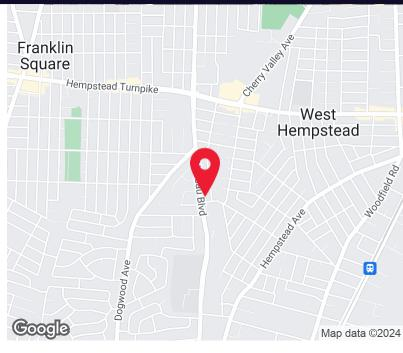
Licensed Real Estate Associate BROKER Douglas Elliman Commercial - Long Island 516.441.2646

hootan.moeirzadeh@elliman.com



## 243 Nassau Boulevard West Hempstead, NY 11552





Offering Summary		
Sale Price:	N/A	
Building Size:	2,000 SF	
Available SF:		
Lot Size:	10,000 Acres	
Price / SF:	-	
Year Built:	1957	
Zoning:	Retail/Office/Medical	

### **Property Overview**

AVAILABLE: For SALE!

SALE included as a PACKAGE:

- 1- Property
- 2- All Equipment Included with the Inspection Machine!
- 3- Established Business location for Over 30+ YEARs!!!

Details: CORNER Property!

With 3 BAYS! + Office under the Office portion + BathroomS

Currently set up as mechanic Shop... May be used for Retail, Medical, Office, etc...

Lot Size: 10,000ft +/-

Interior: 2,000ft-+/- based on Public Record, please refer to Survey and must verify

independently\*

Taxes: \$23k approx./year

Minutes from: Garden City, Mineola, New Hyde Park, Franklin Square, Etc.

Surrounded By: Residential Community, NATIONAL Tenants such as Banks, Pharmacy Stores, Grocery Stores, Shopping CenterS, Medical Buildings, Wireless Stores, and

Much More!

For More Information:

#### Hootan Moeirzadeh

Licensed Real Estate Associate BROKER Douglas Elliman Commercial - Long Island 516.441.2646

hootan.moeirzadeh@elliman.com





## 243 Nassau Boulevard West Hempstead, NY 11552















For More Information:

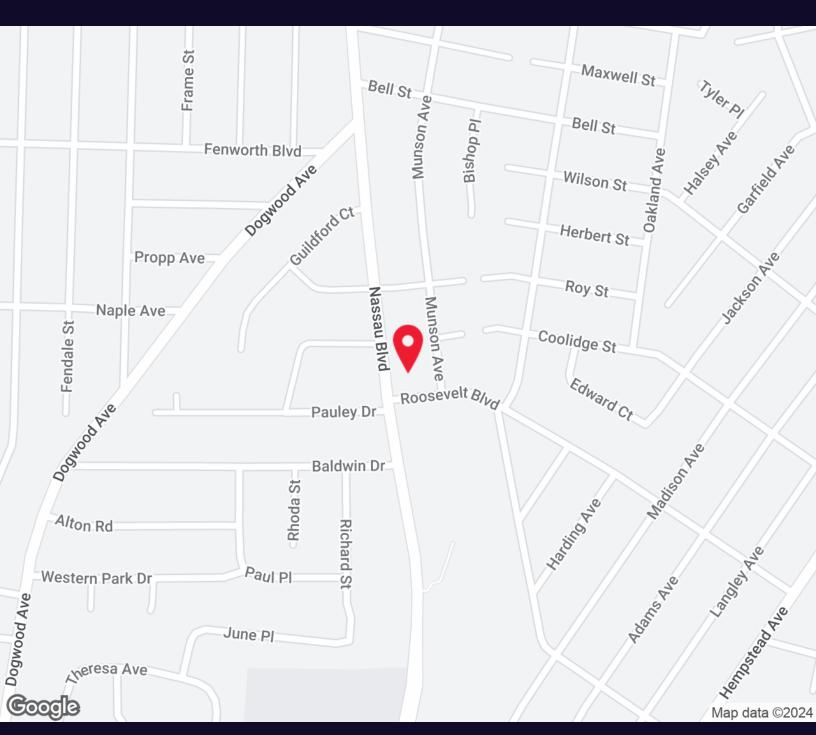
Hootan Moeirzadeh

Licensed Real Estate Associate BROKER Douglas Elliman Commercial - Long Island 516.441.2646 hootan.moeirzadeh@elliman.com





## 243 Nassau Boulevard West Hempstead, NY 11552



For More Information:

Hootan Moeirzadeh

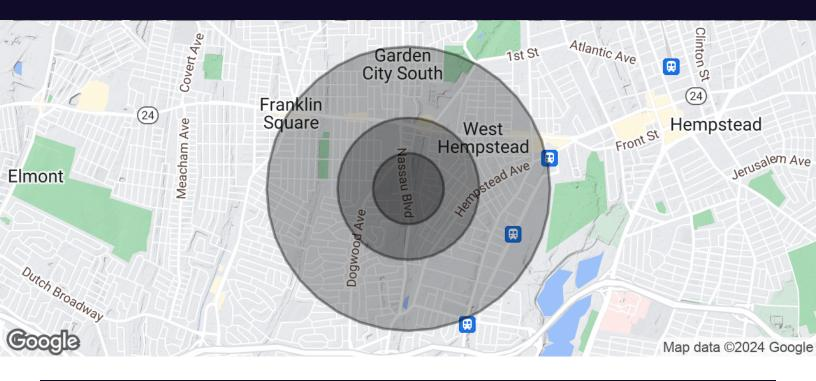
Licensed Real Estate Associate BROKER
Douglas Elliman Commercial - Long Island
516.441.2646

hootan.moeirzadeh@elliman.com





## 243 Nassau Boulevard West Hempstead, NY 11552



Population	0.25 Miles	0.5 Miles	1 Mile
Total Population	1,721	7,699	28,887
Average Age	42.6	41.3	40.3
Average Age (Male)	38.3	36.9	38.4
Average Age (Female)	44.9	43.9	41.9

Households & Income	0.25 Miles	0.5 Miles	1 Mile
Total Households	566	2,487	9,111
# of Persons per HH	3.0	3.1	3.2
Average HH Income	\$152,884	\$144,983	\$134,029
Average House Value	\$517,013	\$507,231	\$514,085

For More Information:

Hootan Moeirzadeh

Licensed Real Estate Associate BROKER Douglas Elliman Commercial - Long Island 516.441.2646 hootan.moeirzadeh@elliman.com





### WE ARE COMMERCIAL REAL ESTATE

Commercial real estate involves more than just property listings. To get the most effective results, you need to partner with a company that has a full complement of services and an in-depth team of professionals to help with all of your needs. Douglas Elliman's team of commercial real estate experts is committed to unrivaled performance standards when working with tenants, investors, purchasers and owners. We represent all major property types including office, industrial, retail, apartment and land. We treat each other each assignment with commitment and focus, from a single transaction in a local market to national and multi-market assignments. We help negotiate contracts, coordinate construction and provide both property management as well as ongoing advisory service to satisfy your changing real estate needs. Our breadth of market knowledge, unprecedented network and use of innovative technology extend to all types of property transactions.

For More Information:

Hootan Moeirzadeh

Licensed Real Estate Associate BROKER 516.441.2646 hootan.moeirzadeh@elliman.com

Office: 631.858.2405 Fax: 631.543.0851 550 Smithtown Bypass Smithtown, NY 11787