

7100 Northland Circle N. Brooklyn Park, MN 55428

# FOR LEASE 795 SF to 7,345 SF AVAILABLE



#### **FEATURES:**

- Multiple office suites available in business park located just off I-694.
- Building includes fitness facility, conference room & large training room!
- 4 story building constructed in 1988 with renovations made in 2016.
- Great location in Brooklyn Park near hotels, businesses and retail!
- Ownership (SARA investment real estate) is a client based company!

LOCALLY MANAGED BY SUNTIDE COMMERCIAL REALTY

# O U A Associa Minnesota Realief Medical PA Hoffmann & Swintek CPAs C. S. McCrossan UMACHA T. TOO NORM AND CROSS







Steve Fischer 612.619.9991 sfischer@arrowcos.com

#### Contact

Phone: 763.424.6355 Fax: 763.424.7980

#### **Arrow Companies**

7365 Kirkwood Court N. Suite 335 Maple Grove, MN 55369 I FASE RATE

\$13.00 / psf

TAX - \$2.77 / psf CAM - \$10.27 / psf

| Overview                | 1    |
|-------------------------|------|
| Aerial Maps / Amenities | 2-3  |
| Photo Gallery           | 4-5  |
| Available Suites        | 6    |
| Site Plans              | 7-10 |
| City Information        | 11   |

# SCAN QR CODE TO ACCESS FLOOR PLANS



www.arrowcos.com

ARROW

7100 Northland Circle N. Brooklyn Park, MN 55428

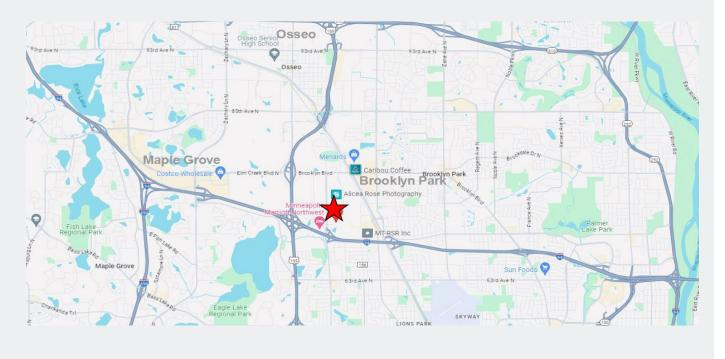
**AERIAL & MAP** 

# FOR LEASE 795 SF to 7,345 SF AVAILABLE



## **Drive Times to Metro Areas**

- \* 16 to 20 minutes from Minneapolis
- \* 28 to 30 minutes from MSP airport
- \* 25 to 30 minutes from Saint Paul
- \* 7 to 10 minutes from Shops at Arbor Lakes / Fountains.





7100 Northland Circle N. Brooklyn Park, MN 55428

#### **AREA AMENITIES**







7100 Northland Circle N. Brooklyn Park, MN 55428

#### **PHOTO GALLERY**

# FOR LEASE 795 SF to 7,345 SF AVAILABLE



Lobby Area



Lobby Area



Lobby Area



**Lobby Area** 



**Training Room** 



Training Room





7100 Northland Circle N. Brooklyn Park, MN 55428

#### **PHOTO GALLERY**

## FOR LEASE 795 SF to 7,345 SF AVAILABLE



South Aerial



North Aerial



Fitness Room



Breakroom



Front Entrance



**Lobby View** 



7100 Northland Circle N. Brooklyn Park, MN 55428

#### **AVAILABLE SUITES**

## FOR LEASE 795 SF to 7,345 SF AVAILABLE

| Suite 104 | 2,208 RSF | Open office area   |
|-----------|-----------|--|
| Suite 107 | 1,658 RSF | Currently used as shared training room.                                  |
| Suite 201 | 5,132 RSF | 14 private offices with large open area                                  |
| Suite 207 | 1,951 RSF | Open office area   |
| Suite 212 | 1,455 SF  | Open Office area   |
| Suite 213 | 795 RSF   | Two large open offices   |
| Suite 302 | 1,875 RSF | Open Office Area   |
| Suite 303 | 1,716 RSF | 5 prvate offices, storage room, copy / data room & open area.            |
| Suite 305 | 2,525 RSF | 5 private offices and open area  |
| Suite 310 | 7,345 RSF | 8 private offices and open area  |
| Suite 407 | 3,837 RSF | 7 private offices, cubicle area with windows, reception area & breakroom |

\*\* Landlord can buildout offices as needed by Tenant in each suite.

\*\* Lower level storage available for Tenant.

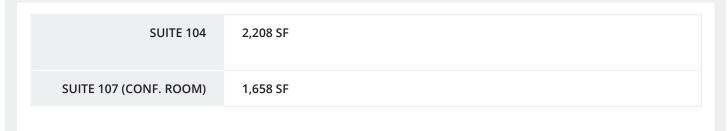
SCAN QR CODE TO ACCESS FLOOR PLANS





7100 Northland Circle N. Brooklyn Park, MN 55428

# AVAILABLE SUITES FIRST FLOOR



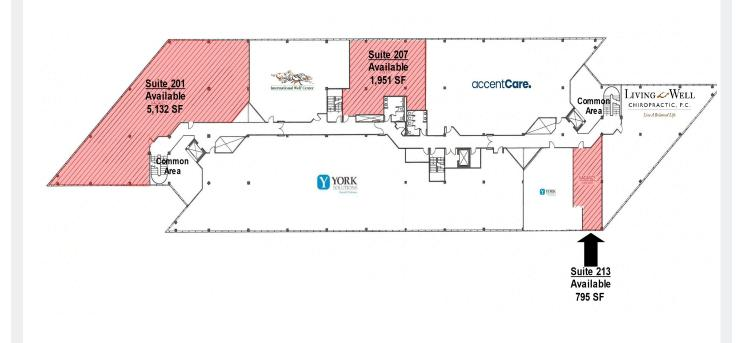




7100 Northland Circle N. Brooklyn Park, MN 55428

# AVAILABLE SUITES SECOND FLOOR

| SUITE 201 | 5,132 SF |
|-----------|----------|
| SUITE 207 | 1,951 SF |
| SUITE 212 | 1,455 SF |
| SUITE 213 | 795 SF   |
|           |          |





7100 Northland Circle N. Brooklyn Park, MN 55428

# AVAILABLE SUITES THIRD FLOOR

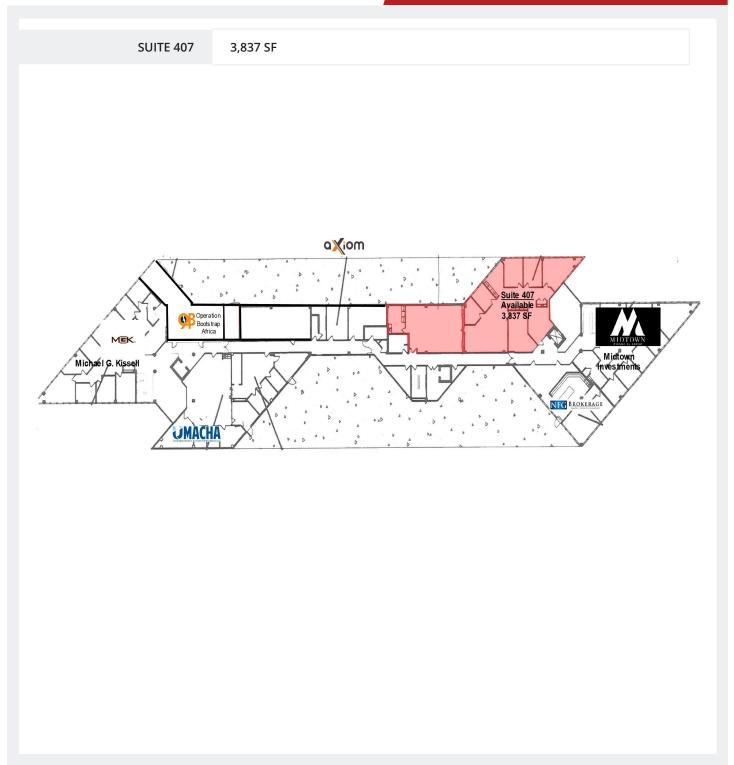
| SUITE 302 | 1,875 SF |
|-----------|----------|
| SUITE 303 | 1,716 SF |
| SUITE 305 | 2,525 SF |
| SUITE 308 | 7,345 SF |





7100 Northland Circle N. Brooklyn Park, MN 55428

# AVAILABLE SUITES FOURTH FLOOR





7100 Northland Circle N. Brooklyn Park, MN 55428

#### **CITY INFORMATION**

## FOR LEASE 795 SF to 7,345 SF AVAILABLE

| POPULATION<br>(5 MILE RADIUS) | Total Population 241,489<br>2028 (Estimate) - 242,489   |
|-------------------------------|---|
| AVERAGE HOUSEHOLD<br>INCOME   | 2024 (Estimate) - \$102,244   |
| TRAFFIC                       | Boone Ave - 9,400 vehicles per day  |
| CITY INFO                     | <b>B</b> rooklyn Park is the sixth largest city in Minnesota and continues to be a rapidly growing second-ring suburb. This former agriculture community offers a |

Frooklyn Park is the sixth largest city in Minnesota and continues to be a rapidly growing second-ring suburb. This former agriculture community offers a wide range of commercial, industrial and residential development opportunities. The city occupies approximately 17,020 acres—27 square miles, bounded on the south by Brooklyn Center, Crystal and New Hope, Champlin on the north, and Maple Grove and Osseo on the west. Brooklyn Park is about 85 percent developed, with the next area of growth under development north of Highway 610.

The community provides excellent recreational opportunities, ranging from an extensive park and trail system to a nationally recognized public golf course. The city offers a number of amenities including unique parks and recreation programs, beautiful shoreline along the Mississippi River and a historical farm with seasonal activities. Residents and visitors alike are encouraged to enjoy the natural side of Brooklyn Park. A strong residential housing market, retail commercial market and industrial base complement the city's natural elements.



Contact