# 137 & 139 N Marina St

137 & 139 N Marina St, Prescott, AZ, 86301

# **Historic Building & Land**

FOR SALE



## **Matthew Fish**

Direct Phone: (480) 309-1089 Email: matt@prescottcre.com



List Price:	\$ 1,050,000
Subdivision Name	Prescott Original Townsite
County	Yavapai
Lot Size	0.50 AC
Total Size	3,644 SF
Submarket:	Downton Prescott
Flood Zone	×
Legal Description	PRESCOTT LESS N 7.22 OF LOT 6 AP6; ALL OF LOT 8 BLK 10
Zoning:	ВС



## **HIGHLIGHTS**

- The church property is readily accessible to some of the highest density vehicle traffic in the Prescott area (25k-45k VPD).
- Buildings in this neighborhood might serve tenants or owners who desire to be close to the downtown Courthouse Square.
- Retail or mixed use might serve tenants desirous of synergy with downtown events and retail activities.

ACTUAL LOT



PROPERTY PHOTOS





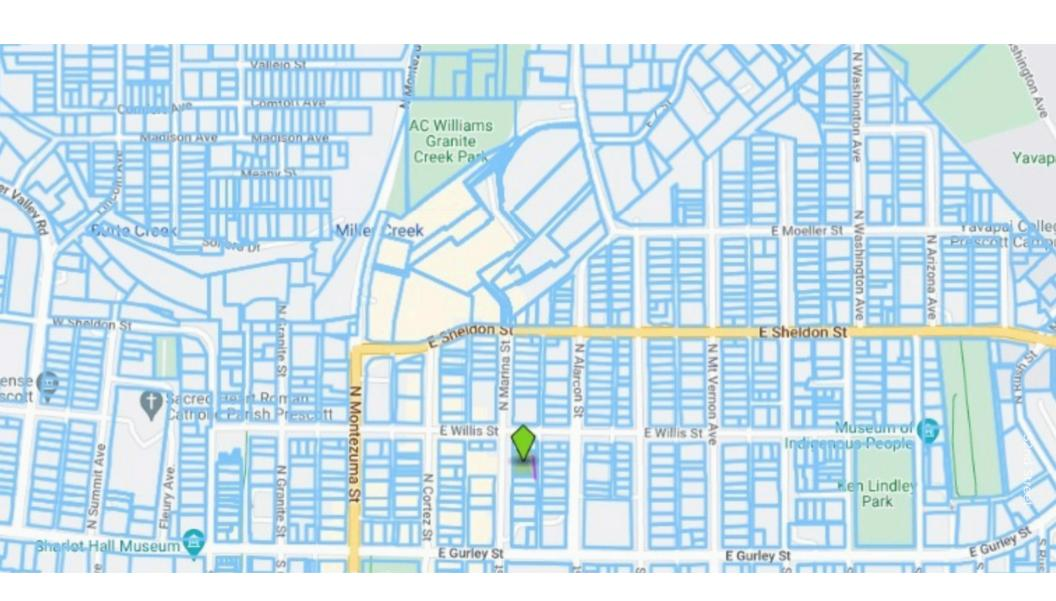




INTERIOR PHOTOS














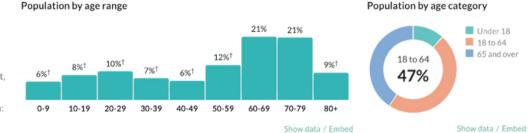
Age

60.5

### Median age

**about 10 percent higher** than the figure in the Prescott Valley-Prescott, AZ Metro Area: 54.5

**about 1.5 times** the figure in Arizona: 38.4



Income

\$46,076 ±\$3,793

#### Per capita income

about 25 percent higher than the amount in the Prescott Valley-Prescott, AZ Metro Area: \$37,666 ±\$955

about 20 percent higher than the amount in Arizona: \$38,334 ±\$204

\$66,330

#### Median household income

a little higher than the amount in the Prescott Valley-Prescott, AZ Metro Area: \$62,430

**about 90 percent** of the amount in Arizona: \$72,581



Show data / Embed

Households

21,803 ±656

#### Number of households

the Prescott Valley-Prescott, AZ Metro Area: 106,542 ±949

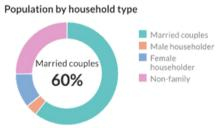
Arizona: 2,739,136 ±5,481

2

### Persons per household

**about 90 percent** of the figure in the Prescott Valley-Prescott, AZ Metro Area: 2.2

about 80 percent of the figure in Arizona: 2.6



Show data / Embed

#### Transportation to work

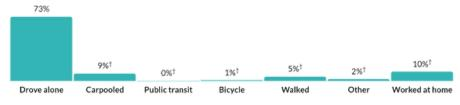
# **15.7** minutes

#### Mean travel time to work

**about two-thirds** of the figure in the Prescott Valley-Prescott, AZ Metro Area: 23.7

about three-fifths of the figure in Arizona: 25.6

#### Means of transportation to work



\* Universe: Workers 16 years and over

Show data / Embed