

7,285 RSF FLEX/OFFICE SPACE AVAILABLE FOR LEASE

330-339 S WARMINSTER RD

HATBORO, PA 19040





KEVIN FLYNN JR KFLYNNJR@FLYNNCO.COM 215-561-6565 X 121



MARK PAWLOWSKI MPAWLOWSKI@FLYNNCO.COM 215-561-6565 X 146

MICHAEL BORSKI JR., SIOR MBORSKIJR@FLYNNCO.COM 215-561-6565 X 119

> THE FLYNN COMPANY W.FLYNNCO.COM | 1621 WOOD STREET, PHILADELPHIA, PA 19103 | 215.561.6565



PROPERTY HIGHLIGHTS







KINDERCARE ON SITE

HATBORO TRAIN STATION

GRAB N' GO CAFE

- 412,454 SF multi-tenant complex on 29.47 acres
- Building Located catty corner to the SEPTA Hatboro Train Station
- Two on-site generators
- 7 mega watts of power to the site
- 1249 parking spaces (3 per 1,000 sf)
- Tax Parcel 08-00-05734-00-9

- Fully wet sprinklered system with new pump installed 2019
- On-Site KinderCare Daycare
- On-Site Common Grab N' Go Café
- Zoned LI: Limited flex/office District in Hatboro Borough

SUITE HIGHLIGHTS



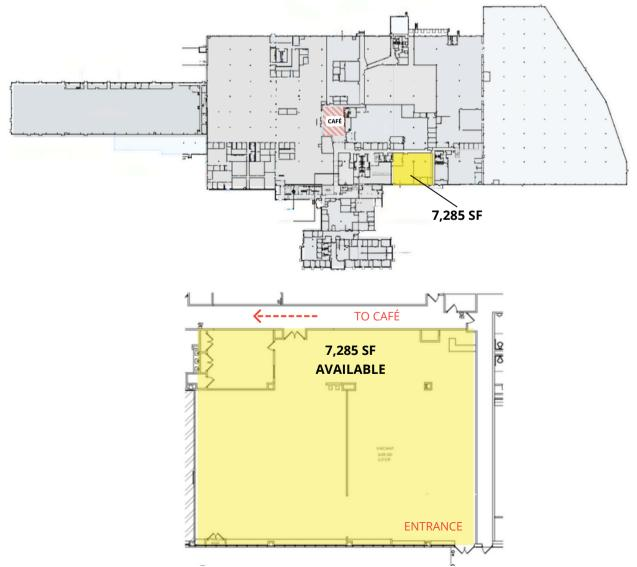
- Private entrance from parking lot with ample spaces available
- Signage opportunity above entrance
- Versatile flex and office space
- Easy access to Grab N' Go Café



7,285 SF FLEX/OFFICE SPACE STATION PARK | 330-339 S WARMINSTER ROAD

FLOOR PLAN







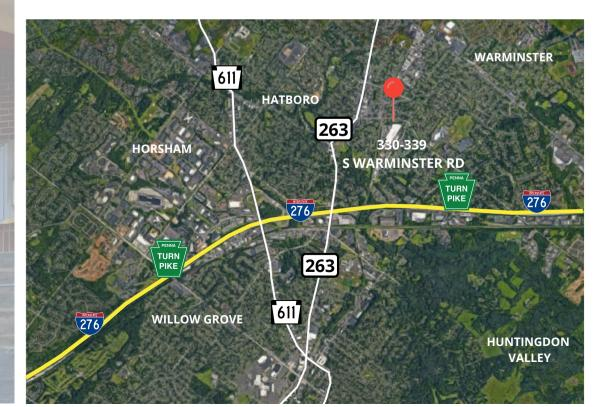
7,285 SF FLEX/OFFICE SPACE

STATION PARK | 330-339 S WARMINSTER ROAD

LOCATION

- · The property is located at the intersection of Byberry and S Warminster Roads
- Approximately 1.75 miles from the Willow Grove exit of the Pennsylvania Turnpike.
- Additional access by Easton Rd (611), County Line Rd, Street Rd and York Rd.
- · Located in close proximity to ample restaurants, shops and local amenities
- Trenton Mercer Airport 22.6 mi | Philadelphia International Airport 28.1 mi

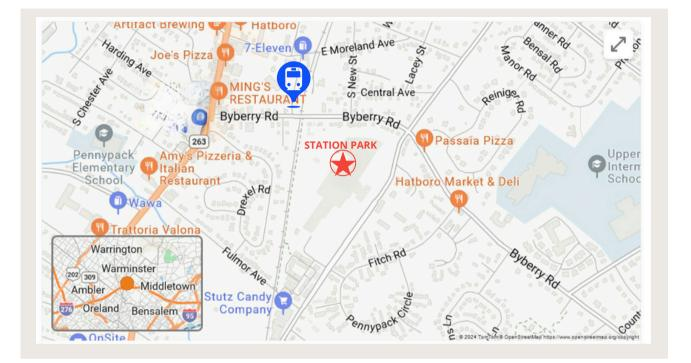
HATBORO TRAIN STATION LOCATED CATTY CORNER TO THE REAR OF THE SITE





STATION PARK | 330-339 S WARMINSTER ROAD

NEARBY AMENITIES



SUITE PHOTOS

