NEW CONSTRUCTION OFFICE/RETAIL 11915 I-30 | Little Rock, AR







PROPERTY HIGHLIGHTS

- 4,920 +/- SF available (SHELL CONDITION)
- Lease Rate: \$20.00/SF (NNN)
- 100 parking spots
- New construction with 300 feet of frontage to I-30
- High visibility and accessibility
- · Features a large digital ad board
- Competitive TI package available

FOR MORE INFORMATION PLEASE CONTACT:

ALEX BENNETT

501 350 7443 abennett@sagepartners.com

ROSE KLINE

817 965 1225 rkline@sagepartners.com

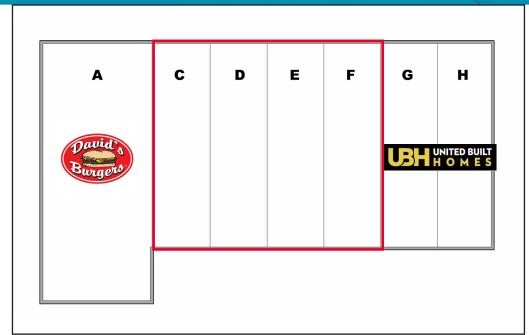
501 716 5511 sagepartners.com





ADDITIONAL PHOTOS 11915 I-30 | Little Rock, AR










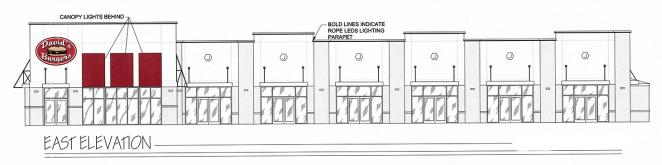


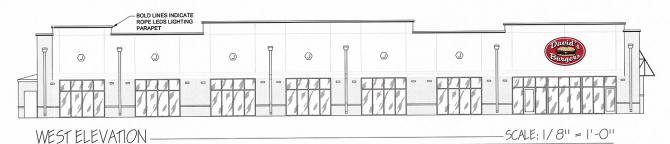
ELEVATIONS 11915 I-30 | Little Rock, AR

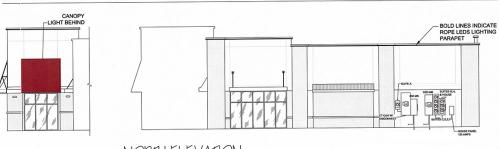












NORTH ELEVATION-





