PORTJEFFERSON STATION, NY ±4,000 Square Foot Former Bank Building For Lease

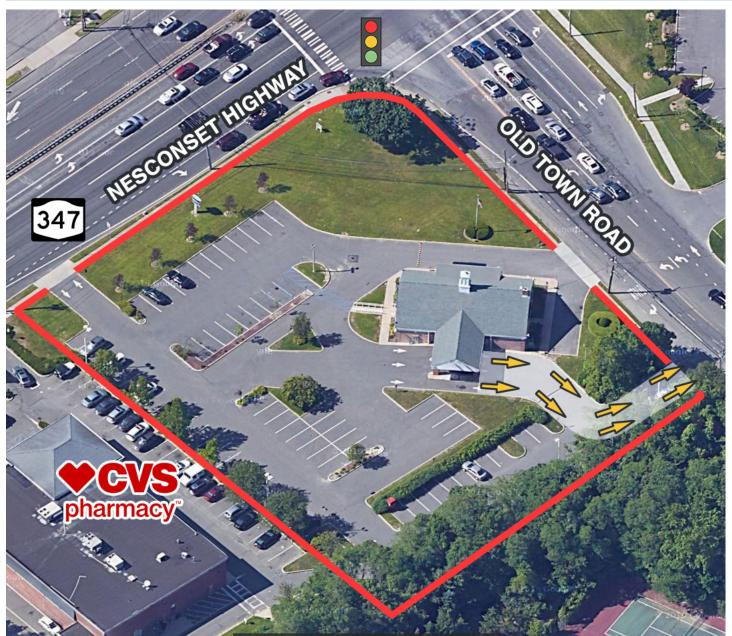
www.breslinrealty.com



PORT JEFFERSON STATION, NY

±4,000 Square Foot Former Bank Building For Lease

www.breslinrealty.com



SITE INFO

LOCATION

532 Old Town Road Port Jefferson Station

AVAILABLE

± 4,000 Square Feet (plus ± 3,000 SF Basement)

PROPERTY SIZE

1.21 Acres

PARKING

71 Spaces

TRAFFIC

72,000 total average vehicles per day

COMMENTS

- Nearby retail includes CVS,
 Walmart, BJ's Wholesale, Kohl's,
 Starbucks, Outback Steakhouse,
 HomeGoods, Dollar Tree, more
- Corner Location at a High Traffic Intersection with a Traffic Light

PRICE UPON REQUEST



Contact Robert Delavale | rdelavale@breslinrealty.com | 516-741-7400 ext. 230

PORTJEFFERSON STATION, NY ±4,000 Square Foot Former Bank Building For Lease

www.breslinrealty.com











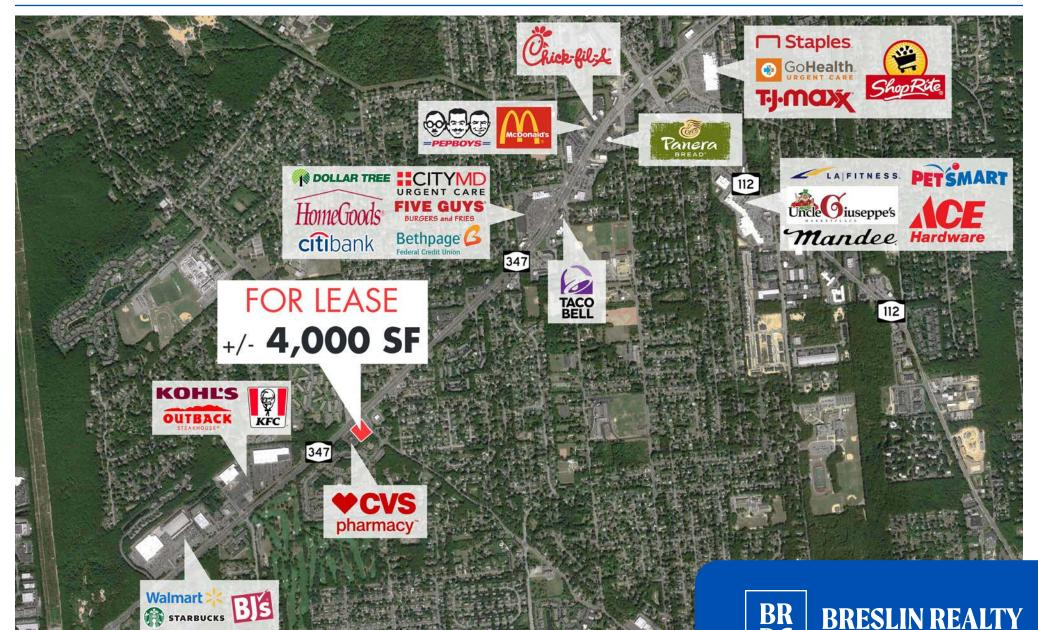
Contact Robert Delavale | rdelavale@breslinrealty.com | 516-741-7400 ext. 230

PORT JEFFERSON STATION, NY

±4,000 Square Foot Former Bank Building For Lease

www.breslinrealty.com

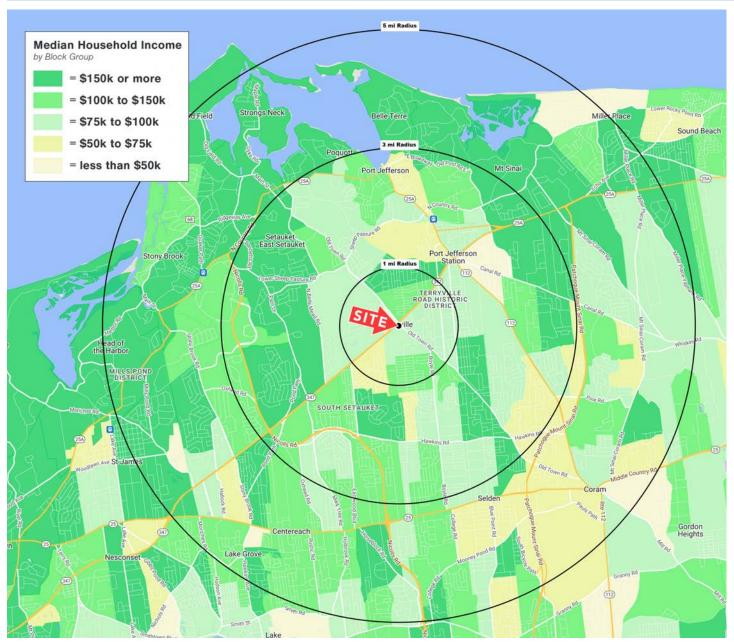
DEVELOPMENT CORP.



PORT JEFFERSON STATION, NY

±4,000 Square Foot Former Bank Building For Lease

www.breslinrealty.com



KEY DEMOS

TOTAL POPULATION

1 Mile: 11,890 3 Mile: 87,350 5 Mile: 197.106

HOUSEHOLDS

1 Mile: 4,501 3 Mile: 28,530 5 Mile: 65,576

MEDIAN H.H. INCOME

1 Mile: \$117,755 3 Mile: \$133,313 5 Mile: \$134,735

TOTAL EMPLOYEES (DAYTIME POP.)

1 Mile: 4,312 3 Mile: 24,869 5 Mile: 50,237

MEDIAN AGE

1 Mile: 41.8 3 Mile: 39.0 5 Mile: 39.6

BUYING POWER (Households x MHHI)

1 Mile: \$530 Million 3 Mile: \$3.8 Billion 5 Mile: \$8.8 Billion



BRESLIN REALTY
DEVELOPMENT CORP.