

Los Altos Crossing

5212 - 5318 SPARKS BLVD, SPARKS, NV 89436











PROPERTY INFO

ELEVEN parcels totaling ±9.97 AC

LEASEABLE SF 33,167

SEVEN build-ready pads totaling 291,762 SF

AREA OVERVIEW

NEC of Sparks Blvd & Los Altos Pkwy

1/2 MILE away from Sparks Crossing, Sparks Galleria, and Spanish Springs Town Center

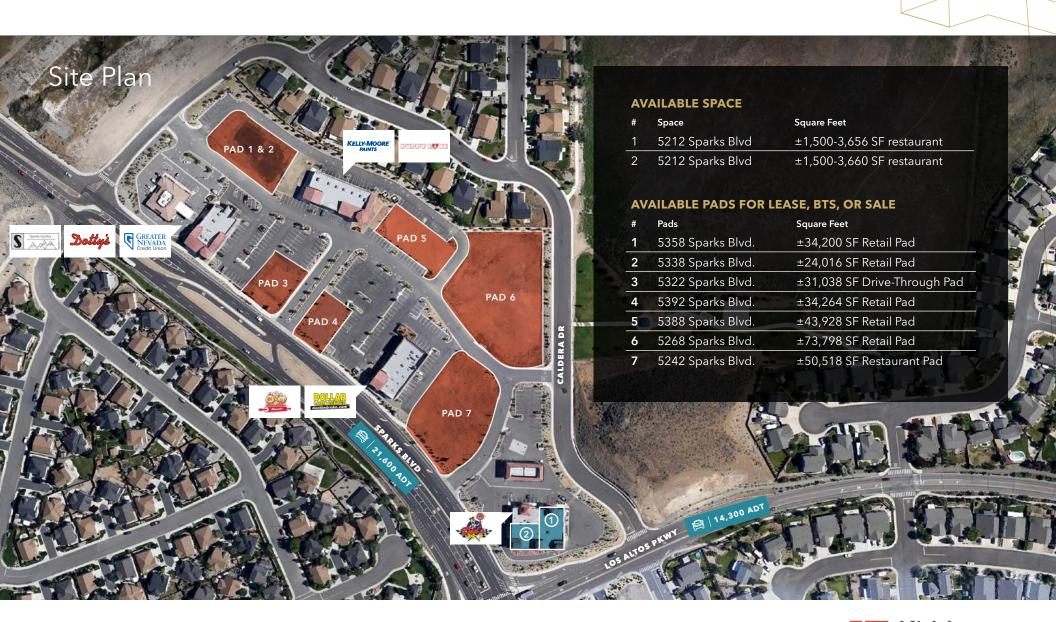
LOS ALTOS CROSSING is on one of the main arterials running east to west through Spanish Springs





Los Altos Crossing

5212 - 5318 SPARKS BLVD, SPARKS, NV 89436







Los Altos Crossing

5212 - 5318 SPARKS BLVD, SPARKS, NV 89436









KIDDER.COM

This information supplied herein is from sources we deem reliable. It is provided without any representation, warranty, or guarantee, expressed or implied as to its accuracy. Prospective Buyer or Tenant should conduct an independent investigation and verification of all matters deemed to be material, including, but not limited to, statements of income and expenses. Consult your attorney, accountant, or other professional advisor.



Los Altos Crossing

5212 - 5318 SPARKS BLVD, SPARKS, NV 89436



KIDDER.COM



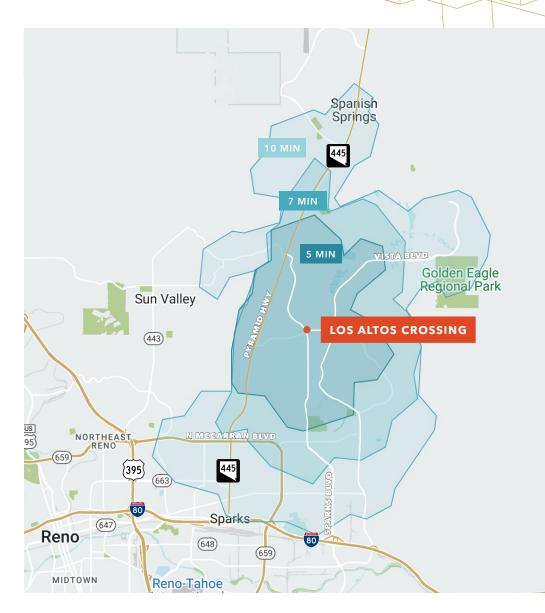


Los Altos Crossing

5212 - 5318 SPARKS BLVD, SPARKS, NV 89436

Demographics

POPULATION	5 min	7 min	10 min
2022 Est. Population	21,827	49,461	104,129
2027 Proj. Population	23,422	52,092	111,371
2022 Med. Age	37.3	37.1	36.9
Daytime Population	9,186	19,449	44,720
HOUSEHOLDS	5 min	7 min	10 min
2022 Est. HH	8,118	18,463	39,266
2027 Proj. HH	8,739	19,480	42,052
Proj. Annual Growth (2022-2027)	621 1.5%	6 1,017 1.1%	2,786 1.4%
Avg. HH Size	3.1	3.2	3.3
INCOME	5 min	7 min	10 min
2022 Est. Avg. HH Income	\$106,084	\$100,306	\$88,634
2027 Proj. Avg. HH Income	\$114,302	\$111,413	\$99,028
2022 Est. Med. HH Income	\$91,407	\$87,627	\$78,702
2027 Proj. Med. HH Income	\$108,719	\$104,495	\$94,223
2027 110j. 1110 a. 1111 111001110	•		Ψ, ./==0
2022 Est. Per Capita Income	\$39,486	\$37,480	\$33,450
	\$39,486 5 min	\$37,480	· '
2022 Est. Per Capita Income	·	<u>·</u>	\$33,450
2022 Est. Per Capita Income CONSUMER EXPENDITURE	5 min	7 min	\$33,450
2022 Est. Per Capita Income CONSUMER EXPENDITURE Annual HH Expenditure	5 min \$596.34 M	7 min \$1.3 B	\$33,450 10 min \$2.52 B







Los Altos Crossing

5212 - 5318 SPARKS BLVD, SPARKS, NV 89436

Reno/Sparks DMA Facts & Demographics 506,152 POPULATION

2.49 AVG HH SIZE

96.5%

\$108,356 AVG HH INCOME 38.4
MEDIAN AGE



HOME OWNERSHIP



8∠.∠I'

118.4K OWNERS



22.2%

10.0% ASSOCIATES

21.0%



GENDER & AGE

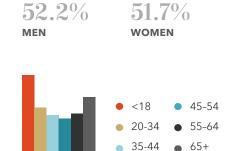
EDUCATION

63.6%
6.0%
0.7%
2.5%
25.2%

13.4%

RACE &

ETHNICITY



*** INCOME BY HOUSEHOLD

*** 0-35k*** 19.3%**

*** 0-35k*** 9.9%**

*** 50-100k*** 31.6%**

*** 100-200k*** 29.7%**

• 200K+

EMPLOYMENT

Blue Collar

White Collar 59.5%

22.8%

Services

17.7%

9.4%

3.5%



AVERAGE MONTHLY HOUSEHOLD SPENDING

\$1.9K HOUSING
\$245

\$916 FOOD



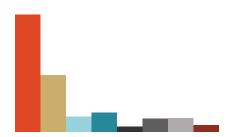
\$313 ENTERTAINMENT



SZIZ APPAREL



\$111 VEHICLE



DATA SOURCE: SITES USA

Two or More Races







EXCLUSIVELY REPRESENTED BY

SHAWN SMITH

775.470.8878

shawn.smith@kidder.com

LIC N° BS.0046702

SEAN RETZLOFF

775.470.8879

sean.retzloff@kidder.com

LIC N° S.0182046



