

13251 Whitchurch Ln

13251 Whitchurch Ln, Chico, CA 95973





Rob Haley Keller Williams Realty Chico Area 2080 20th St, Suite 170,Chico, CA 95928 <u>robhaley@kw.com</u> (530) 809-3482



Rental Rate:	\$12.64 /SF/YR
Property Type:	Flex
Property Subtype:	Light Manufacturing
Building Class:	С
Rentable Building Area:	7,500 SF
Year Built:	2001
Rental Rate Mo:	\$1.05 /SF/MO

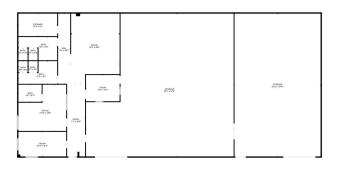
13251 Whitchurch Ln

\$12.64 /SF/YR

This 7,500 SF warehouse is equipped with an impressive office buildout and a massive yard area for equipment or materials. The showroom consists of 1 large office with private bathroom, 2 additional offices, break room area and two ADA bathrooms. The offices are climate controlled with central HVAC. The warehouse has two large bays, each with a roll up door. Private parking lot. The equipment yard can be fenced in if desired. The property is 3 acres in total. Solar Power System is in the process of being installed by owner for the benefit of lessee. Modified Gross Leases may be negotiated for the entire property, or fractional portions....

- Modern Showroom and Office Space
- Huge Equipment Yard

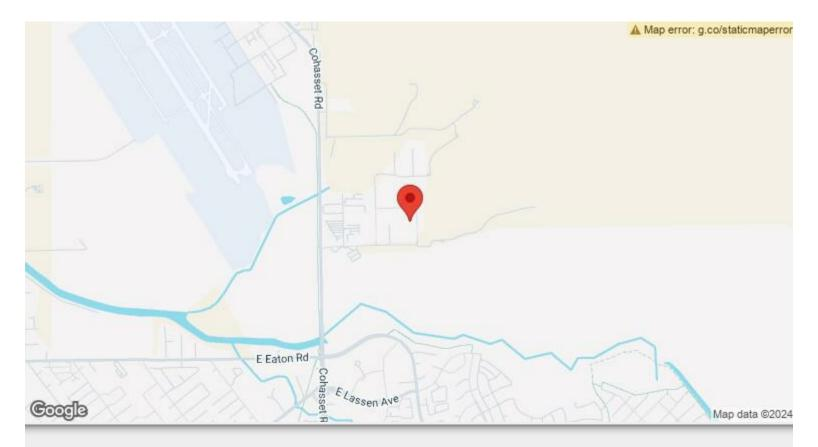




DOR PLAN CREATED BY CUBICASA APP. MEASUREMENTS DEENED HIGHLY RELIABLE BUT NOT GUARANTEED

1st Floor


Space Available	7,500 SF
Rental Rate	\$12.64 /SF/YR
Date Available	Now
Service Type	Modified Gross
Space Type	Relet
Space Use	Flex
Lease Term	Negotiable




13251 Whitchurch Ln, Chico, CA 95973

This 7,500 SF warehouse is equipped with an impressive office buildout and a massive yard area for equipment or materials. The showroom consists of 1 large office with private bathroom, 2 additional offices, break room area and two ADA bathrooms. The offices are climate controlled with central HVAC. The warehouse has two large bays, each with a roll up door. Private parking lot. The equipment yard can be fenced in if desired. The property is 3 acres in total. Solar Power System is in the process of being installed by owner for the benefit of lessee. Modified Gross Leases may be negotiated for the entire property, or fractional portions.










13251 Whitechurch Ln Chico CA-large-004-017-whitechurch 6 of 30-1500x1000-72dpi





13251 Whitechurch Ln Chico CA-large-006-016-whitechurch 10 of 30-1500x1000-72dpi





13251 Whitechurch Ln Chico CA-large-008-011-whitechurch 8 of 30-1500x1000-72dpi





13251 Whitechurch Ln Chico CA-large-010-019-whitechurch 4 of 30-1500x1000-72dpi





13251 Whitechurch Ln Chico CA-large-012-009-whitechurch 13 of 30-1500x1000-72dpi





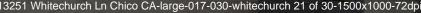
13251 Whitechurch Ln Chico CA-large-014-014-whitechurch 3 of 30-1500x1000-72dpi





13251 Whitechurch Ln Chico CA-large-016-027-whitechurch 20 of 30-1500x1000-72dpi








13251 Whitechurch Ln Chico CA-large-018-028-whitechurch 18 of 30-1500x1000-72dpi





13251 Whitechurch Ln Chico CA-large-021-024-whitechurch 16 of 30-1500x1000-72dpi





13251 Whitechurch Ln Chico CA-large-030-008-whitechurch 28 of 30-1334x1000-72dpi





13251 Whitechurch Ln Chico CA-large-024-002-whitechurch 22 of 30-1500x1000-72dpi





13251 Whitechurch Ln Chico CA-large-026-007-whitechurch 25 of 30-1500x1000-72dpi





13251 Whitechurch Ln Chico CA-large-029-005-whitechurch 27 of 30-1334x1000-72dpi