
170 EILEEN WAY



170 EILEEN WAY

SYOSSET, NEW YORK

A 20,750 SF flex space building on a 1.5 acre lot.

The property offers various uses, including medical, office,
R&D, and Child Care, with great access to the LIE.

The property features 80 parking spaces, 14' clear ceiling height,
loading dock, and drive-in door with access for large
tractor trailers.



Property Highlights

14'
Clear ceiling
height

1

80 parking spaces

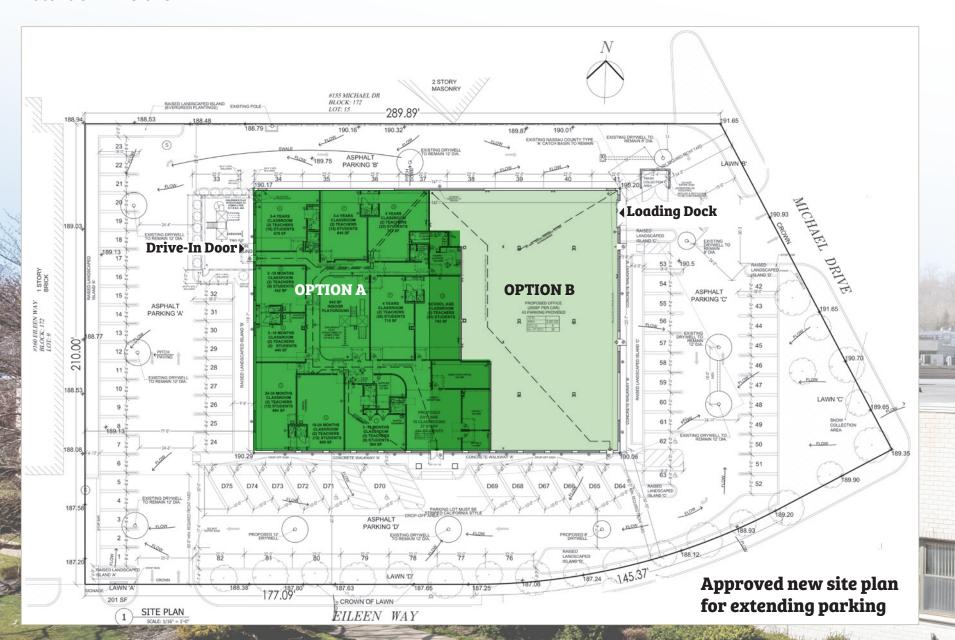


Loading dock and drive-in door

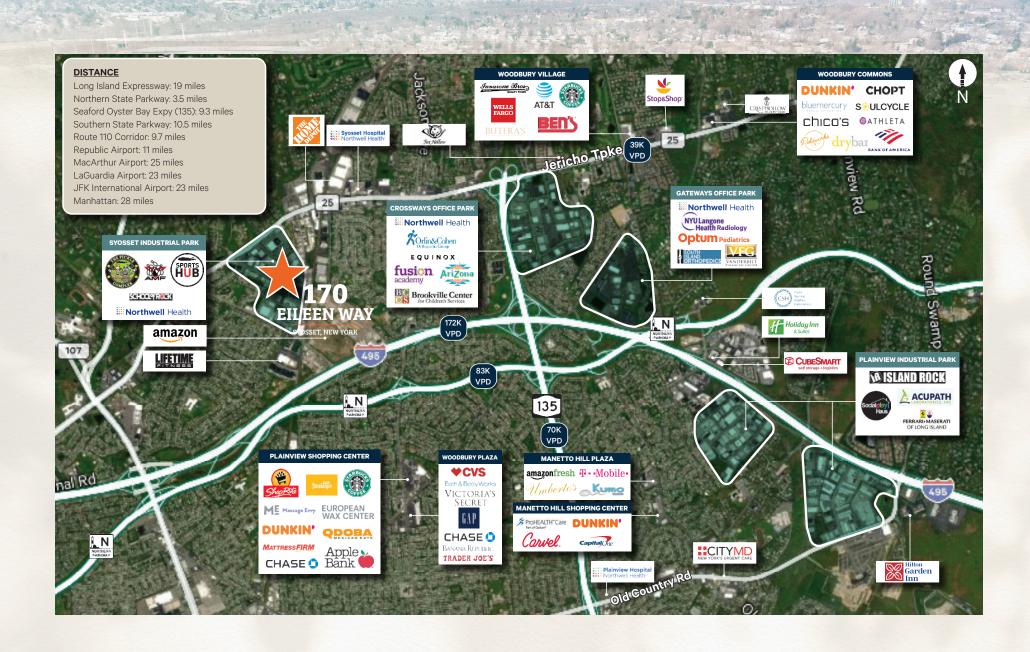


Site Plan

Potential Divisions



Excellent Access to LIE (I-495)



170 EILEEN WAY

SYOSSET, NEW YORK

Leasing Contact

Marko Glavadanovic

+1 631 807 7068

marko.glavadanovic@cbre.com

Paul Leone

+1 631 370 6052 paul.leone@cbre.com

CBRE

© 2025 CBRE, Inc. All rights reserved. This information has been obtained from sources believed reliable but has not been verified for accuracy or completeness. CBRE, Inc. makes no guarantee, representation or warranty and accepts no responsibility or liability as to the accuracy, completeness, or reliability of the information contained herein. You should conduct a careful, independent investigation of the property and verify all information. Any reliance on this information is solely at your own risk. CBRE and the CBRE logo are service marks of CBRE, Inc. All other marks displayed on this document are the property of their respective owners, and the use of such marks does not imply any affiliation with or endorsement of CBRE. Photos herein are the property of their respective owners. Use of these images without the express written consent of the owner is prohibited.

