THIELE'S SQUARE



LOCATION

2315 NW Westover Road in Portland, Oregon

AVAILABLE SPACE

4.000 SF - 18.975 SF

AREA TENANTS









TRAFFIC COUNTS

W Burnside » 22,844 ADT (18) / NW 23rd » 19,235 ADT (18)

COMMENTS

- Located at NW 23rd and Burnside A gateway to the NW 23rd retail area and Portland's West Hills
- Visibility from W Burnside
- · Free off-street parking
- Dense residential population

DEMOGRAPHICS Population 2019

 Population 2019
 40,243
 70,300
 149,550

 Est. Population 2024
 42,001
 73,011
 155,195

 Average HH Income
 \$95,401
 \$100,091
 \$101,081

 Employees
 51,627
 200,149
 262,226

1 MILE

2 MILE

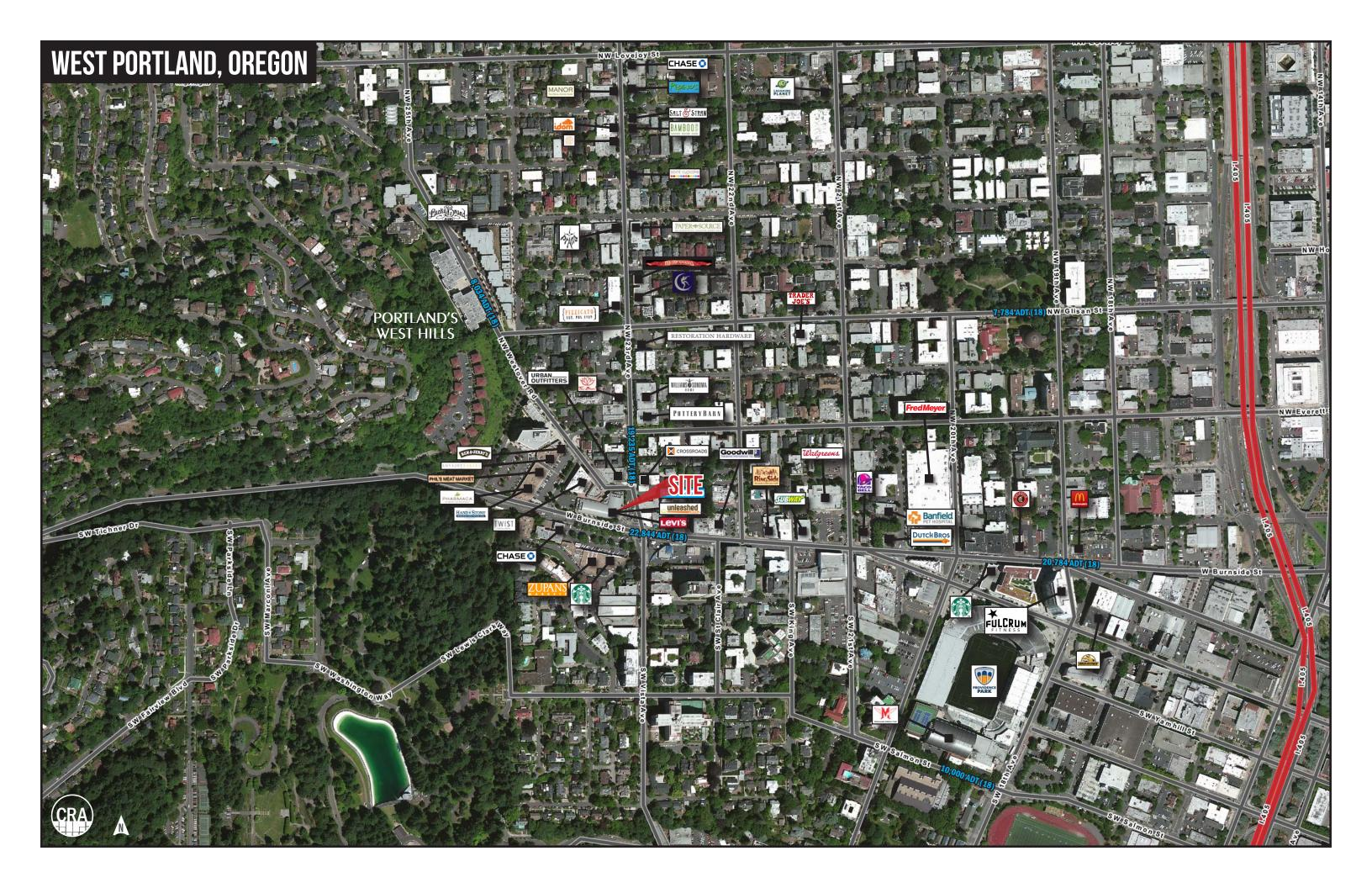
Source: Regis – SitesUSA (2019)

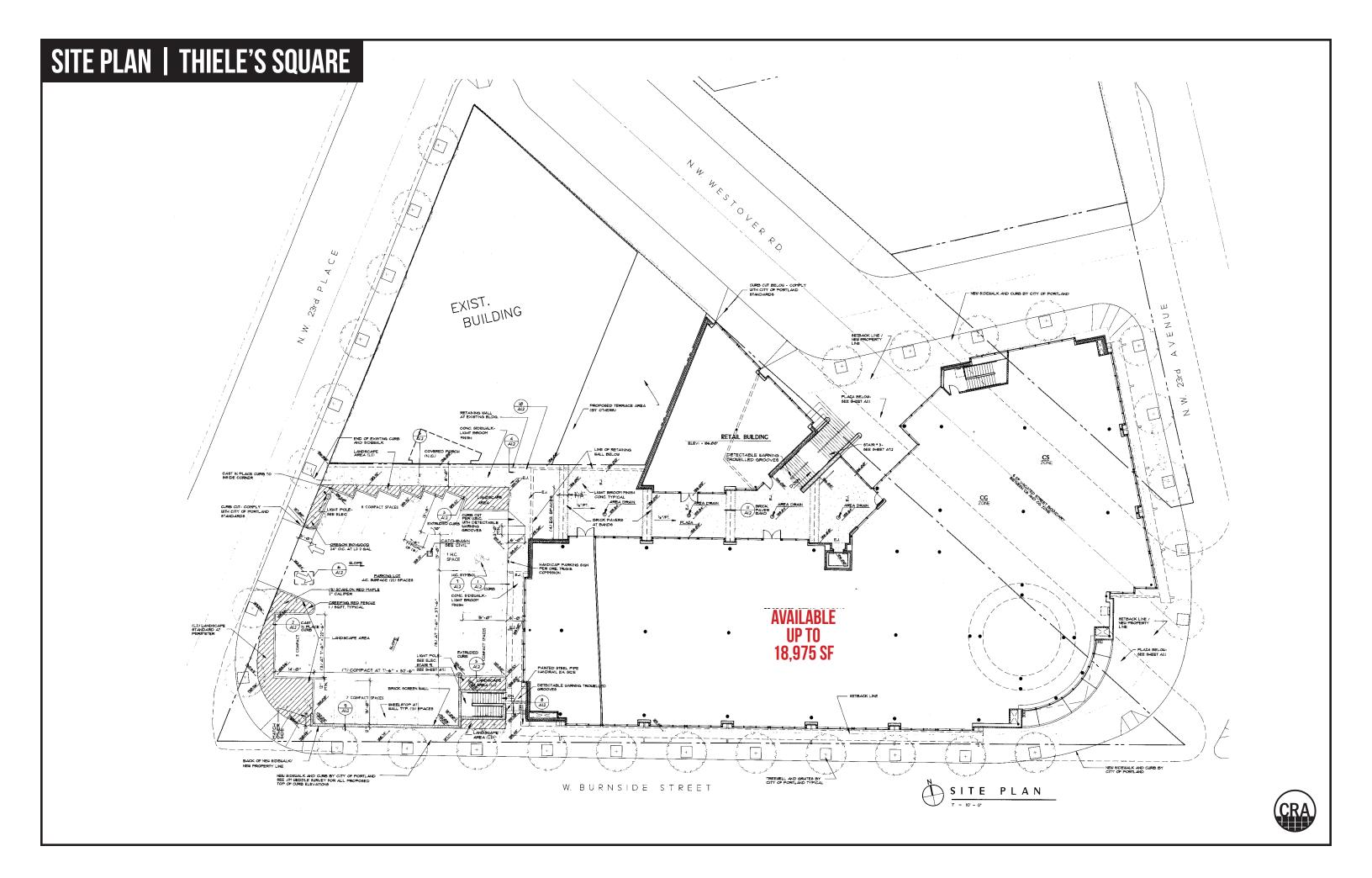


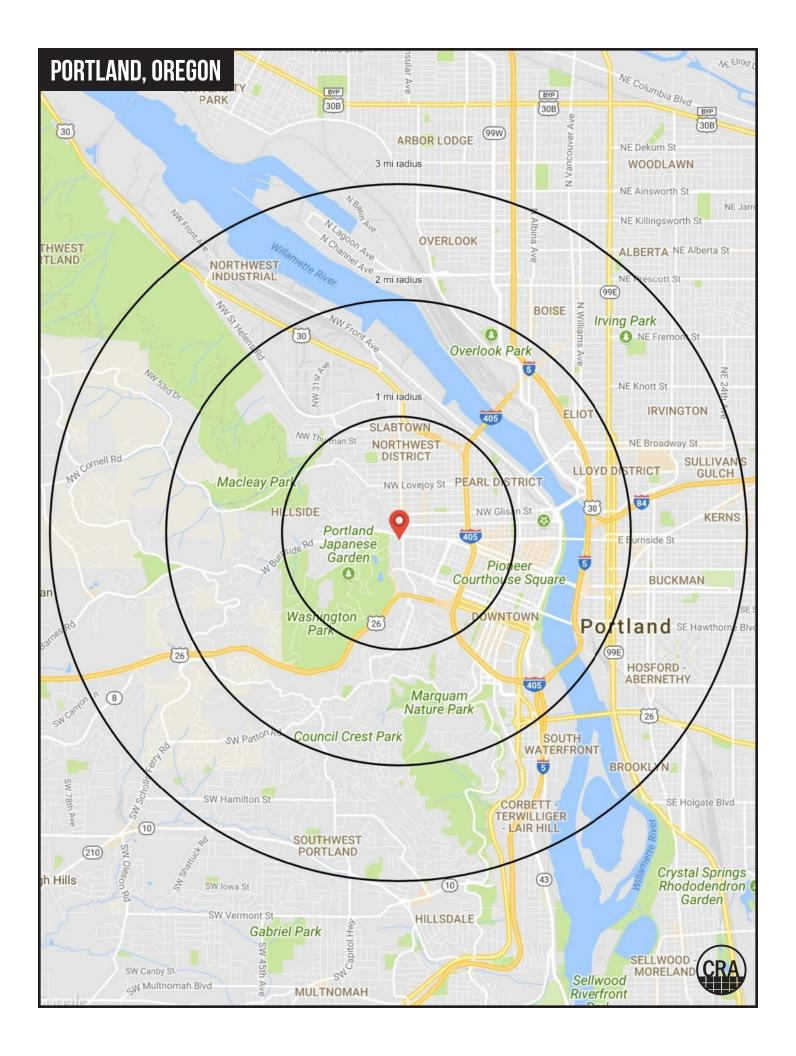
GEORGE MACOUBRAY » GEORGE@CRA-NW.COM NICK STANTON » NICK@CRA-NW.COM

Commercial Realty Advisors NW, LLC 733 SW Second Avenue, Suite 200 Portland, Oregon 97204 www.cra-nw.com Licensed brokers in OR & WA

3 MILE







FULL PROFILE

2000-2010 Census, 2019 Estimates with 2024 Projections

Calculated using Weighted Block Centroid from Block Groups



Lat/Lon: 45.5237/-122.6989

				RF1
	e's Square and, OR 97210	1 mi radius	2 mi radius	3 mi radius
	2019 Estimated Population	40,243	70,300	149,550
POPULATION	2024 Projected Population	42,001	73,011	155,195
	2010 Census Population	32,497	56,395	120,174
1	2000 Census Population	25,363	44,443	104,110
p	Projected Annual Growth 2019 to 2024	0.9%	0.8%	0.8%
"	Historical Annual Growth 2000 to 2019	3.1%	3.1%	2.3%
- 10	2019 Estimated Households	26,301	42,277	81,644
ноиѕеногрѕ	2024 Projected Households	27,928	44,846	86,487
ᅙ	2010 Census Households	20,682	32,735	63,706
SEI	2000 Census Households	16,571	26,362	54,268
no	Projected Annual Growth 2019 to 2024	1.2%	1.2%	1.2%
-	Historical Annual Growth 2000 to 2019	3.1%	3.2%	2.7%
	2019 Est. Population Under 10 Years	5.8%	6.3%	8.2%
	2019 Est. Population 10 to 19 Years	5.3%	6.6%	7.3%
	2019 Est. Population 20 to 29 Years	22.9%	21.8%	19.5%
۳ ا	2019 Est. Population 30 to 44 Years	28.5%	27.3%	28.2%
AGE	2019 Est. Population 45 to 59 Years	16.8%	17.7%	17.6%
	2019 Est. Population 60 to 74 Years	16.1%	15.5%	14.6%
	2019 Est. Population 75 Years or Over	4.6%	4.7%	4.6%
	2019 Est. Median Age	37.2	37.3	37.0
တ	2019 Est. Male Population	52.1%	52.9%	51.0%
L A	2019 Est. Female Population	47.9%	47.1%	49.0%
ST/ IDE	2019 Est. Never Married	50.2%	48.9%	46.9%
A P	2019 Est. Now Married	28.9%	30.3%	33.6%
RIT & C	2019 Est. Separated or Divorced	18.0%	17.8%	16.6%
MARITAL STATUS & GENDER	2019 Est. Widowed	2.9%	3.0%	3.0%
	2019 Est. HH Income \$200,000 or More	11.0%	12.1%	11.6%
	2019 Est. HH Income \$150,000 to \$199,999	6.9%	6.9%	8.1%
	2019 Est. HH Income \$100,000 to \$149,999	14.1%	14.2%	14.3%
	2019 Est. HH Income \$75,000 to \$99,999	11.4%	10.8%	12.4%
l	2019 Est. HH Income \$50,000 to \$74,999	13.1%	13.7%	15.0%
INCOME	2019 Est. HH Income \$35,000 to \$49,999	9.4%	9.2%	9.7%
2	2019 Est. HH Income \$25,000 to \$34,999	7.0%	7.0%	6.8%
=	2019 Est. HH Income \$15,000 to \$24,999	7.9%	8.2%	7.8%
	2019 Est. HH Income Under \$15,000	19.1%	17.8%	14.3%
	2019 Est. Average Household Income	\$95,401	\$100,091	\$101,081
	2019 Est. Median Household Income	\$65,833	\$70,046	\$74,872
	2019 Est. Per Capita Income	\$62,922	\$61,134	\$55,708
	2019 Est. Total Businesses	5,106	13,910	20,559
	2019 Est. Total Employees	51,627	200,149	262,226

FULL PROFILE

2000-2010 Census, 2019 Estimates with 2024 Projections

Calculated using Weighted Block Centroid from Block Groups



Lat/Lon: 45.5237/-122.6989

				RF1
	e's Square and, OR 97210	1 mi radius	2 mi radius	3 mi radius
RACE	2019 Est. White	80.8%	79.3%	78.9%
	2019 Est. Black	4.7%	5.4%	6.5%
	2019 Est. Asian or Pacific Islander	6.9%	7.3%	5.8%
₩	2019 Est. American Indian or Alaska Native	0.8%	0.9%	1.0%
	2019 Est. Other Races	6.9%	7.1%	7.7%
()	2019 Est. Hispanic Population	2,712	5,267	13,654
HISPANIC	2019 Est. Hispanic Population	6.7%	7.5%	9.1%
SP/	2024 Proj. Hispanic Population	7.1%	7.8%	9.5%
Î	2010 Hispanic Population	5.2%	5.1%	5.6%
	2019 Est. Adult Population (25 Years or Over)	32,238	54,883	115,360
er)	2019 Est. Elementary (Grade Level 0 to 8)	1.2%	1.2%	1.3%
N B	2019 Est. Some High School (Grade Level 9 to 11)	2.0%	2.2%	2.0%
EDUCATION ults 25 or Older)	2019 Est. High School Graduate	7.7%	8.1%	8.6%
UC/	2019 Est. Some College	16.8%	16.6%	16.8%
EDU (Adults	2019 Est. Associate Degree Only	4.9%	5.5%	5.8%
ĕ	2019 Est. Bachelor Degree Only	39.0%	37.0%	37.2%
	2019 Est. Graduate Degree	28.5%	29.5%	28.2%
O	2019 Est. Total Housing Units	27,498	44,233	84,614
HOUSING	2019 Est. Owner-Occupied	20.0%	23.5%	30.1%
on:	2019 Est. Renter-Occupied	75.6%	72.1%	66.4%
Ĭ	2019 Est. Vacant Housing	4.4%	4.4%	3.5%
ď	2019 Homes Built 2010 or later	9.2%	9.1%	9.6%
BUILT BY YEAR	2019 Homes Built 2000 to 2009	15.1%	14.9%	12.0%
 	2019 Homes Built 1990 to 1999	9.9%	10.5%	9.3%
15	2019 Homes Built 1980 to 1989	7.6%	7.9%	7.3%
≣	2019 Homes Built 1970 to 1979	8.6%	9.9%	10.5%
SE	2019 Homes Built 1960 to 1969	5.0%	6.1%	6.2%
HOMES	2019 Homes Built 1950 to 1959	6.2%	6.4%	6.9%
H	2019 Homes Built Before 1949	34.1%	30.7%	34.7%
	2019 Home Value \$1,000,000 or More	12.0%	11.7%	6.9%
	2019 Home Value \$500,000 to \$999,999	48.3%	52.5%	52.0%
	2019 Home Value \$400,000 to \$499,999	14.7%	13.1%	17.8%
S	2019 Home Value \$300,000 to \$399,999	20.2%	19.2%	19.6%
ÜE	2019 Home Value \$200,000 to \$299,999	8.5%	6.9%	8.3%
A	2019 Home Value \$150,000 to \$199,999	0.9%	0.7%	0.8%
HOME VALUES	2019 Home Value \$100,000 to \$149,999	0.5%	0.4%	0.5%
	2019 Home Value \$50,000 to \$99,999	0.5%	0.6%	0.7%
	2019 Home Value \$25,000 to \$49,999	0.2%	0.2%	0.2%
	2019 Home Value Under \$25,000	0.3%	0.4%	0.4%
	2019 Median Home Value	\$617,110	\$629,154	\$569,273
	2019 Median Rent	\$1,111	\$1,121	\$1,148

FULL PROFILE

2000-2010 Census, 2019 Estimates with 2024 Projections

Calculated using Weighted Block Centroid from Block Groups



Lat/Lon: 45.5237/-122.6989

				RF1
	e's Square	1 mi radius	2 mi radius	3 mi radius
Porti	and, OR 97210			
	2019 Est. Labor Population Age 16 Years or Over	36,868	63,753	131,290
빙	2019 Est. Civilian Employed	67.0%	64.2%	68.3%
%	2019 Est. Civilian Unemployed	2.3%	2.4%	2.1%
LABOR FORCE	2019 Est. in Armed Forces	-	-	-
Q	2019 Est. not in Labor Force	30.7%	33.4%	29.7%
5	2019 Labor Force Males	52.3%	53.2%	51.2%
	2019 Labor Force Females	47.7%	46.8%	48.8%
	2019 Occupation: Population Age 16 Years or Over	24,706	40,955	89,609
	2019 Mgmt, Business, & Financial Operations	23.9%	24.1%	22.7%
	2019 Professional, Related	35.3%	35.9%	35.4%
OCCUPATION	2019 Service	11.6%	11.7%	13.1%
AT	2019 Sales, Office	21.0%	20.1%	19.2%
Ϋ́	2019 Farming, Fishing, Forestry	0.2%	0.2%	0.2%
SS	2019 Construction, Extraction, Maintenance	3.2%	3.0%	3.2%
	2019 Production, Transport, Material Moving	4.9%	5.0%	6.1%
	2019 White Collar Workers	80.1%	80.1%	77.3%
	2019 Blue Collar Workers	19.9%	19.9%	22.7%
	2019 Drive to Work Alone	47.0%	48.3%	51.0%
TRANSPORTATION TO WORK	2019 Drive to Work in Carpool	5.8%	5.9%	6.8%
₹¥	2019 Travel to Work by Public Transportation	15.7%	14.7%	14.3%
½ §	2019 Drive to Work on Motorcycle	0.2%	0.2%	0.4%
SP(2019 Walk or Bicycle to Work	21.2%	20.3%	17.4%
\{ \(\)	2019 Other Means	1.0%	1.1%	1.0%
≝	2019 Work at Home	9.2%	9.5%	9.1%
ш	2019 Travel to Work in 14 Minutes or Less	24.8%	26.3%	24.4%
TIME	2019 Travel to Work in 15 to 29 Minutes	43.3%	42.2%	45.3%
	2019 Travel to Work in 30 to 59 Minutes	28.5%	25.9%	27.2%
RAVEL	2019 Travel to Work in 60 Minutes or More	6.2%	5.4%	5.8%
TR	2019 Average Travel Time to Work	21.5	20.7	21.4
	2019 Est. Total Household Expenditure	\$1.77 B	\$2.95 B	\$5.75 B
	2019 Est. Apparel	\$63.12 M	\$105.36 M	\$205.49 M
쀭	2019 Est. Contributions, Gifts	\$105.13 M	\$177.42 M	\$343.6 M
₽	2019 Est. Education, Reading	\$62.13 M	\$104.92 M	\$201.88 M
	2019 Est. Entertainment	\$99.32 M	\$166.47 M	\$325.72 M
🖁	2019 Est. Food, Beverages, Tobacco	\$269.78 M	\$448.03 M	\$874.08 M
<u>~</u>	2019 Est. Furnishings, Equipment	\$61.63 M	\$103.16 M	\$201.95 M
"	2019 Est. Health Care, Insurance	\$156.42 M	\$260.78 M	\$510.77 M
CONSUMER EXPENDITURE	2019 Est. Household Operations, Shelter, Utilities	\$581.52 M	\$965.72 M	\$1.88 B
	2019 Est. Miscellaneous Expenses	\$33.76 M	\$56.32 M	\$109.56 M
	2019 Est. Personal Care	\$23.77 M	\$39.59 M	\$77.21 M
	2010 Est. Transportation	¢310.84.M	¢519 01 M	¢1.02.B

2019 Est. Transportation

\$518.91 M

\$1.02 B

\$310.84 M



INITIAL AGENCY DISCLOSURE (OAR 863-015-215(4))

Consumers: This pamphlet describes the legal obligations of Oregon real estate licensees to consumers. Real estate brokers and principal real estate brokers are required to provide this information to you when they first contact you. A licensed real estate broker or principal broker need not provide the pamphlet to a party who has, or may be reasonably assumed to have, received a copy of the pamphlet from another broker. This pamphlet is informational only. Neither the pamphlet nor its delivery to you may be interpreted as evidence of intent to create an agency relationship between you and a broker or a principal broker.

Real Estate Agency Relationships

An "agency" relationship is a voluntary legal relationship in which a licensed real estate broker or principal broker (the "agent") agrees to act on behalf of a buyer or a seller (the "client") in a real estate transaction. Oregon law provides for three types of agency relationships between real estate agents and their clients:

Seller's Agent -- Represents the seller only.

Buyer's Agent -- Represents the buyer only.

Disclosed Limited Agent -- Represents both the buyer and seller, or multiple buyers who want to purchase the same property. This can be done only with the written permission of all clients.

The actual agency relationships between the seller, buyer and their agents in a real estate transaction must be acknowledged at the time an offer to purchase is made. Please read this pamphlet carefully before entering into an agency relationship with a real estate agent.

Definition of "Confidential Information"

Generally, licensees must maintain confidential information about their clients. "Confidential information" is information communicated to a real estate licensee or the licensee's agent by the buyer or seller of one to four residential units regarding the real property transaction, including but not limited to price, terms, financial qualifications or motivation to buy or sell. "Confidential information" does not mean information that:

- The buyer instructs the licensee or the licensee's agent to disclose about the buyer to the seller, or the seller instructs the licensee or the licensee's agent to disclose about the seller to the buyer; and
- The licensee or the licensee's agent knows or should know failure to disclose would constitute fraudulent representation.

Duties and Responsibilities of a Seller's Agent

Under a written listing agreement to sell property, an agent represents only the seller unless the seller agrees in writing to allow the agent to also represent the buyer.

An agent who represents only the seller owes the following affirmative duties to the seller, the other parties and the other parties' agents involved in a real estate transaction:

- 1. To deal honestly and in good faith;
- To present all written offers, notices and other communications to and from the parties in a timely manner without regard to whether the property is subject to a contract for sale or the buyer is already a party to a contract to purchase; and
- To disclose material facts known by the agent and not apparent or readily ascertainable to a party.

A seller's agent owes the seller the following affirmative duties:

- 1. To exercise reasonable care and diligence;
- To account in a timely manner for money and property received from or on behalf of the seller;
- To be loyal to the seller by not taking action that is adverse or detrimental to the seller's interest in a transaction;
- To disclose in a timely manner to the seller any conflict of interest, existing or contemplated;
- To advise the seller to seek expert advice on matters related to the transaction that are beyond the agent's expertise;
- To maintain confidential information from or about the seller except under subpoena or court order, even after termination of the agency relationship; and
- Unless agreed otherwise in writing, to make a continuous, good faith
 effort to find a buyer for the property, except that a seller's agent is not
 required to seek additional offers to purchase the property while the
 property is subject to a contract for sale.

None of these affirmative duties of an agent may be waived, except (7). The affirmative duty listed in (7) can only be waived by written agreement between seller and agent.

Under Oregon law, a seller's agent may show properties owned by another seller to a prospective buyer and may list competing properties for sale without breaching any affirmative duty to the seller.

Unless agreed to in writing, an agent has no duty to investigate matters that are outside the scope of the agent's expertise, including but not limited to investigation of the condition of property, the legal status of the title or the seller's past conformance with law.

Duties and Responsibilities of a Buyer's Agent

An agent, other than the seller's agent, may agree to act as the buyer's agent only. The buyer's agent is not representing the seller, even if the buyer's agent is receiving compensation for services rendered, either in full or in part, from the seller or through the seller's agent.

An agent who represents only the buyer owes the following affirmative duties to the buyer, the other parties and the other parties' agents involved in a real estate transaction:

- To deal honestly and in good faith;
- To present all written offers, notices and other communications to and from the parties in a timely manner without regard to whether the property is subject to a contract for sale or the buyer is already a party to a contract to purchase; and
- To disclose material facts known by the agent and not apparent or readily ascertainable to a party.

A buyer's agent owes the buyer the following affirmative duties:

- To exercise reasonable care and diligence;
- To account in a timely manner for money and property received from or on behalf of the buyer;
- To be loyal to the buyer by not taking action that is adverse or detrimental to the buyer's interest in a transaction;
- To disclose in a timely manner to the buyer any conflict of interest, existing or contemplated;
- To advise the buyer to seek expert advice on matters related to the transaction that are beyond the agent's expertise;
- To maintain confidential information from or about the buyer except under subpoena or court order, even after termination of the agency relationship; and
- Unless agreed otherwise in writing, to make a continuous, good faith
 effort to find property for the buyer, except that a buyer's agent is not
 required to seek additional properties for the buyer while the buyer is
 subject to a contract for purchase.

None of these affirmative duties of an agent may be waived, except (7). The affirmative duty listed in (7) can only be waived by written agreement between buyer and agent.

Under Oregon law, a buyer's agent may show properties in which the buyer is interested to other prospective buyers without breaching an affirmative duty to the buyer.

Unless agreed to in writing, an agent has no duty to investigate matters that are outside the scope of the agent's expertise, including but not limited to investigation of the condition of property, the legal status of the title or the seller's past conformance with law.

Duties and Responsibilities of an Agent Who Represents More than One Client in a Transaction

One agent may represent both the seller and the buyer in the same transaction, or multiple buyers who want to purchase the same property, only under a written "Disclosed Limited Agency Agreement" signed by the seller and buyer(s).

Disclosed Limited Agents have the following duties to their clients:

- To the seller, the duties listed above for a seller's agent;
- b. To the buyer, the duties listed above for a buyer's agent; and
- To both buyer and seller, except with express written permission of the respective person, the duty not to disclose to the other person:
 - That the seller will accept a price lower or terms less favorable than the listing price or terms;
 - That the buyer will pay a price greater or terms more favorable than the offering price or terms; or
 - iii. Confidential information as defined above.

Unless agreed to in writing, an agent has no duty to investigate matters that are outside the scope of the agent's expertise.

When different agents associated with the same principal broker (a real estate licensee who supervises other agents) establish agency relationships with different parties to the same transaction, only the principal broker will act as a Disclosed Limited Agent for both the buyer and seller. The other agents continue to represent only the party with whom the agents have already established an agency relationship unless all parties agree otherwise in writing. The principal real estate broker and the real estate licensees representing either seller or buyer shall owe the following duties to the seller and buyer:

- To disclose a conflict of interest in writing to all parties;
- To take no action that is adverse or detrimental to either party's interest in the transaction; and
- To obey the lawful instructions of both parties.

No matter whom they represent, an agent must disclose information the agent knows or should know that failure to disclose would constitute fraudulent misrepresentation.

You are encouraged to discuss the above information with the licensee delivering this pamphlet to you. If you intend for that licensee, or any other Oregon real estate licensee, to represent you as a Seller's Agent, Buyer's Agent, or Disclosed Limited Agent, you should have a specific discussion with the agent about the nature and scope of the agency relationship. Whether you are a buyer or seller, you cannot make a licensee your agent without the licensee's knowledge and consent, and an agent cannot make you a client without your knowledge and consent.