













neighboring amenities





availabilities

Suite	Size	Comments
205	4,328 SF	Move-In Ready Suite
210	1,706 SF	Move-In Ready Suite
212	2,133 SF	Move-In Ready Suite
215	4,091 SF	Second Generation Space
250	6,634 SF	Second Generation Space
360	6,437 SF	Second Generation Space
400	8,495 SF	Available 2/1/25
420	2,253 SF	Planned Spec Suite
430	3,313 SF	Move-In Ready Suite





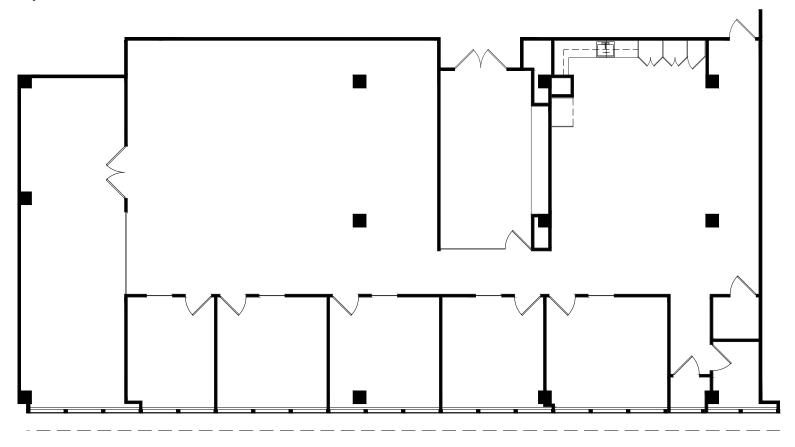








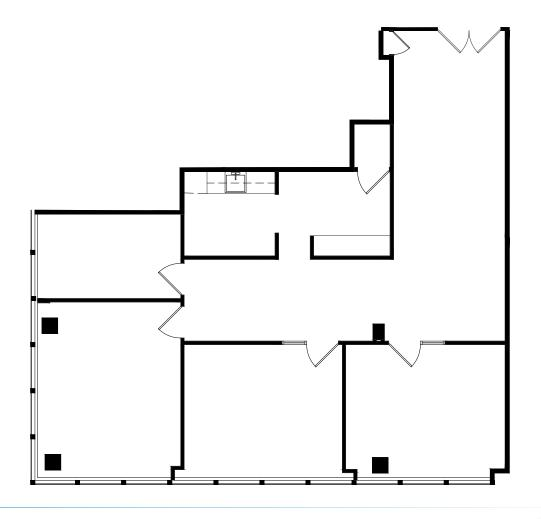
Suite 205 // 4,328 SF







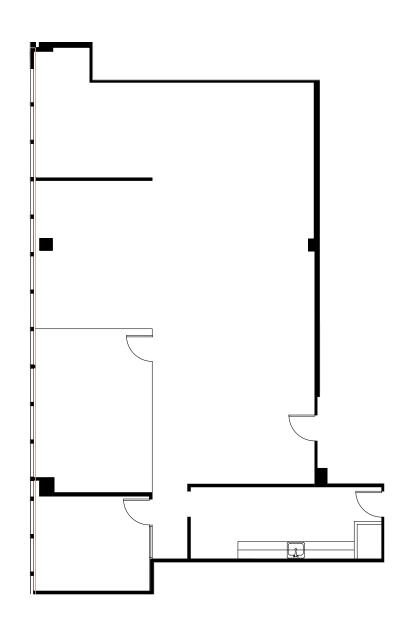
Suite 210 // 1,706 SF







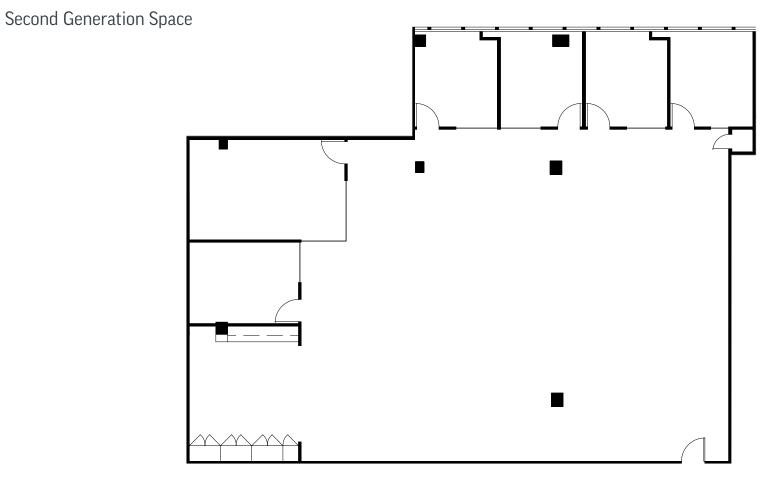
Suite 212 // 2,133 SF







Suite 215 // 4,091 SF

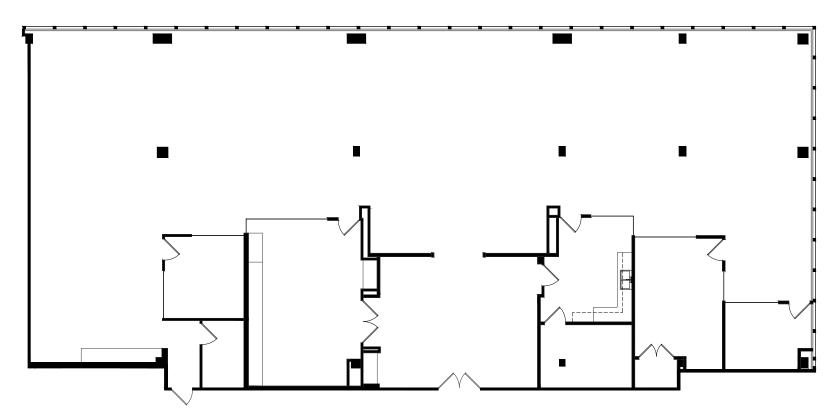






Suite 250 // 6,634 SF

Second Generation Space

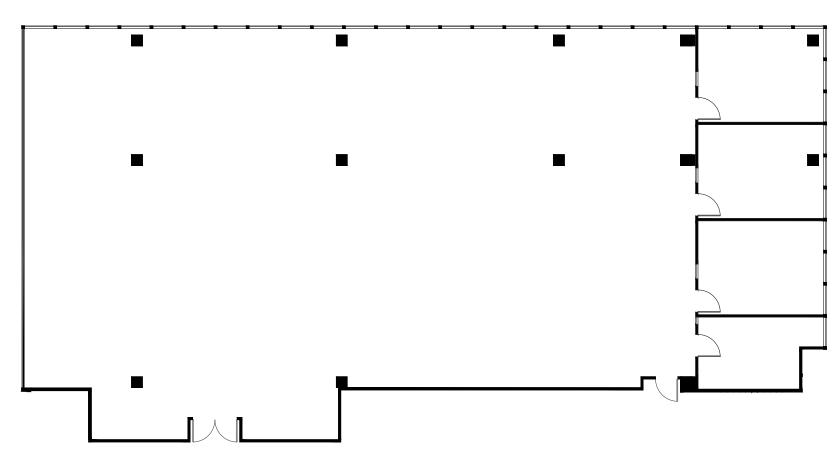






Suite 360 // 6,437 SF

Second Generation Space



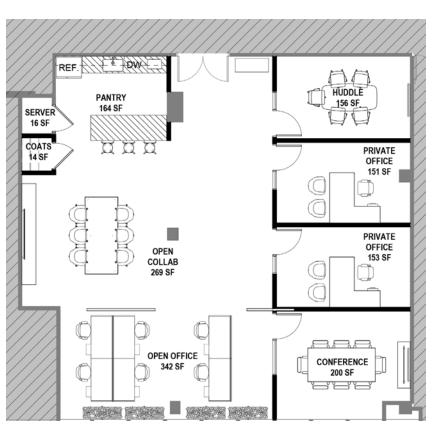




hypothetical floorplan

Suite 420 // 2,253 SF

Planned Spec Suite





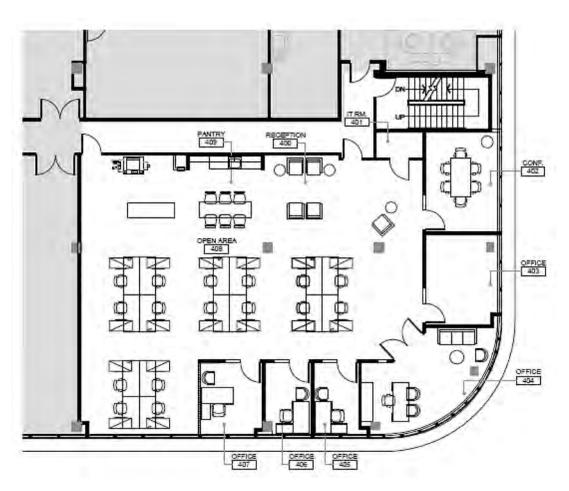






floorplan | hypothetical furniture plan

Suite 430 // 3,313 SF









forth in the brokerage agreement are fully and unconditionally satisfied. Although all information furnished regarding property for sale, rental, or financing is from sources deemed reliable, such information has not been verified and no express representation is made nor is any to be implied as to the accuracy thereof and it is submitted subject to errors, omissions, change of price, rental or other conditions prior sale, lease or financing, or withdrawal without notice and to any special

bill.bloodgood@nmrk.com CA RE License #01152045

john.ollen@nmrk.com CA RE License #00954350

alex.bergeson@nmrk.com CA RE License #01934076

nmrk.com