Northridge 80|35

990 E BROADWAY AVENUE | DES MOINES



Industrial | For Lease

CBRE

Industrial | For Lease

Northridge 80 35

PHASE I

NEW OCCUPIER SPACE

The first phase of Northridge 80|35--Des Moines' Premier Industrial and Logistics Center is now ready for occupancy at the crossroads of the US in Central Iowa. Fronting Interstate 80 & 35, stretching from New York to Los Angeles and from Canada to Mexico, this location provides an excellent location for companies delivery goods and services to much of the country. Northridge 80|35 is designed for multiple sized occupiers seeking facilities with immediate access to the greater population of Des Moines and under 6 hours access to Chicago, Minneapolis, St. Louis, Kansas City and Omaha.

AVAILABLE SPACE

- + 990 E Broadway (Building C)
 - 186,300 SF
 - Completed
 - Will divide

LEASE RATE

- + \$5.95 psf NNN (Full Building) to \$6.95 psf NNN (Demised Space, 3-bay Minimum)
- + Tax abatement
- + Low operating expense estimate
- + Office Build-to-suit

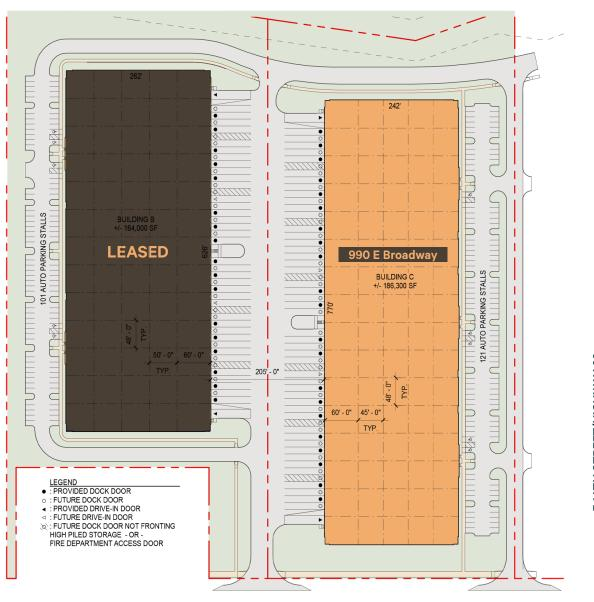
SPRING HAS SPRUNG! NORTHRIDGE 80/35 BROKER INCENTIVE IS BACK!


Additional \$0.50 psf commission to procuring co-broker for leases signed before 8/31/24—Call for details.



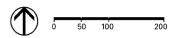
Northridge 80|35 - Phase I

990 E BROADWAY AVENUE | DES MOINES



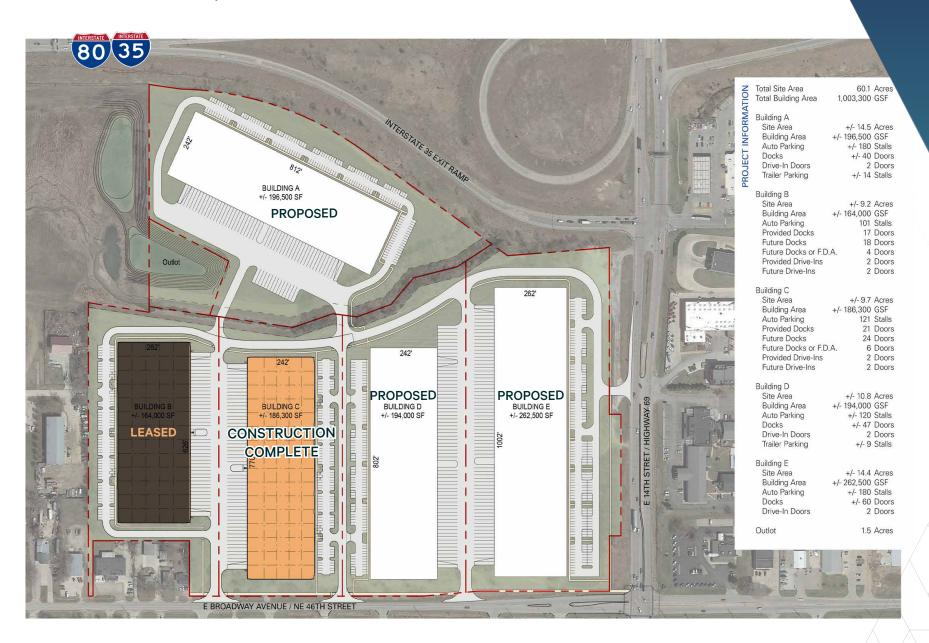


E 14TH STREET/HIGHWAY 69



Northridge 80|35 - Phase I

990 E BROADWAY AVENUE | DES MOINES



Building Information






- + Ceiling Height: 32 ft.
- + Loading: superior dock flexibility, including drive-in doors
- + ESFR sprinklers
- + Large truck courts with excellent maneuverability
- + Parking: Designed for ample car parking and potential trailer storage



- + Located inside the "Loop" of 80|35.
- + Minutes to Interstate 80/35/235 Interchange
- + 11 minutes to Des Moines CBD (4.6 Miles)
- + 341 miles to Chicago (5 hrs 15 minutes)
- + Zoned: Commercial Industrial Mixed Use
- + PUD Light Industrial
- + Interstate visibility and signage opportunity
- + Dual access onto E Broadway with future access onto NE 14th St.
- + Dual routes to I-80 & 35 via NE 14th St and 2nd Ave



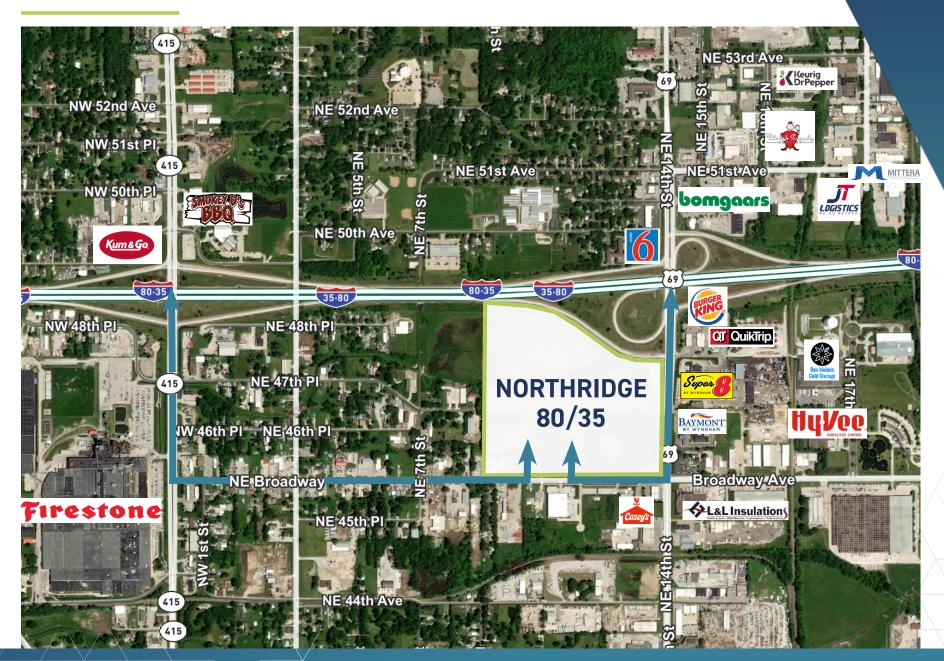
- + Interstate 80|35: 86,700 vpd
- + NE 14th Street: 17,700 vpd



Location Map



Location Map



For Lease Mileage from Des Moines 90 MINNEAPOLIS 241.7 mi MILWAUKEE 372.3 mi 90 NJ DE CHICAGO 331.1 mi OMAHA 139.2 mi 80 80 80 74 INDIANAPOLIS 472.0 mi 35 80 ST. LOUIS 350.8 mi KANSAS CITY 197.7 mi TX 35



Contact Us

Chris Pendroy, CCIM, SIOR

Senior Vice President +1 515 402 6600 chris.pendroy@cbre.com Licensed in the State of Iowa

Bill Wright

Senior Vice President +1 515 210 3050 bill.wright2@cbre.com Licensed in the State of Iowa

Grant Wright

Senior Associate +1 515 745 5113 grant.wright@cbre.com Licensed in the State of Iowa

Dakota Little

Sales Associate +1 515 745 4378 dakota.little@cbre.com Licensed in the State of Iowa

© 2024 CBRE, Inc. All rights reserved. This information has been obtained from sources believed reliable, but has not been verified for accuracy or completeness. You should conduct a careful, independent investigation of the property and verify all information. Any reliance on this information is solely at your own risk. CBRE and the CBRE logo are service marks of CBRE, Inc. All other marks displayed on this document are the property of their respective owners, and the use of such logos does not imply any affiliation with or endorsement of CBRE. Photos herein are the property of their respective owners. Use of these images without the express written consent of the owner is prohibited.

