# 275,744 SF Available For Sublease



## 8416 Kelso Drive

Essex, Maryland 21221



66 Dock Doors + 2 Drive-Ins



30' Clear Height



Excellent Access



3.5 Additional Acreage
Outside Storage + Parking



ESFR Sprinkler System

#### Please contact

**Toby Mink** 

CBRE. Inc.

+1 410 244 3171

toby.mink@cbre.com

Luke Wilson

CBRE, Inc.

+1 410 244 3126

luke.wilson@cbre.com

**Chad Tuck** 

KBC Advisors

+1 615 336 8190

chad.tuck@kbcadvisors.com

Andrea Roy

**KBC** Advisors

+1 206 853 0382

andrea.roy@kbcadvisors.com



## **Property Aerials**

8416 Kelso Drive, Essex, Maryland 21221













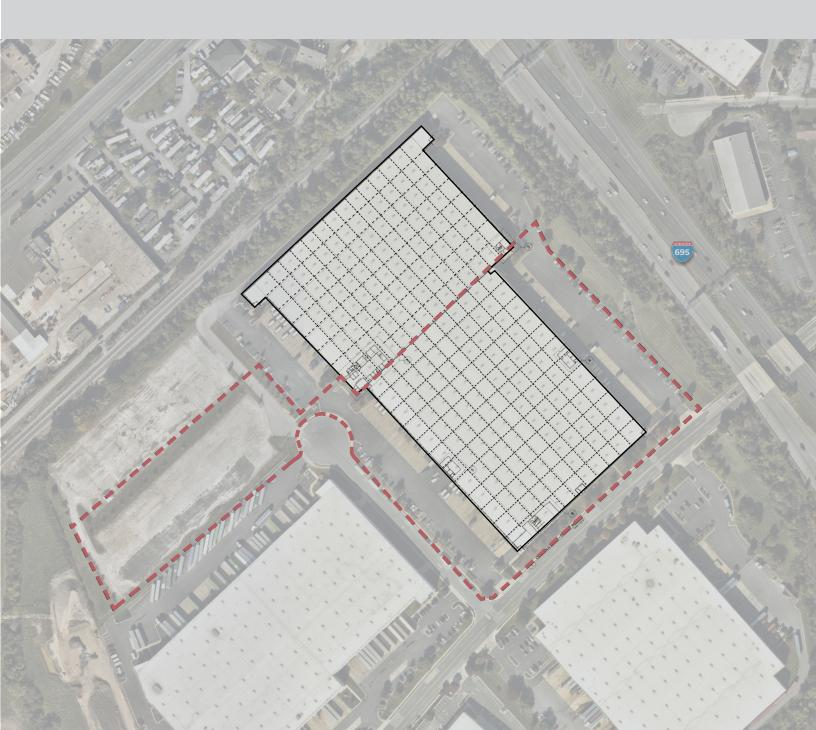


## **Property Specifications**

8416 Kelso Drive, Essex, Maryland 21221

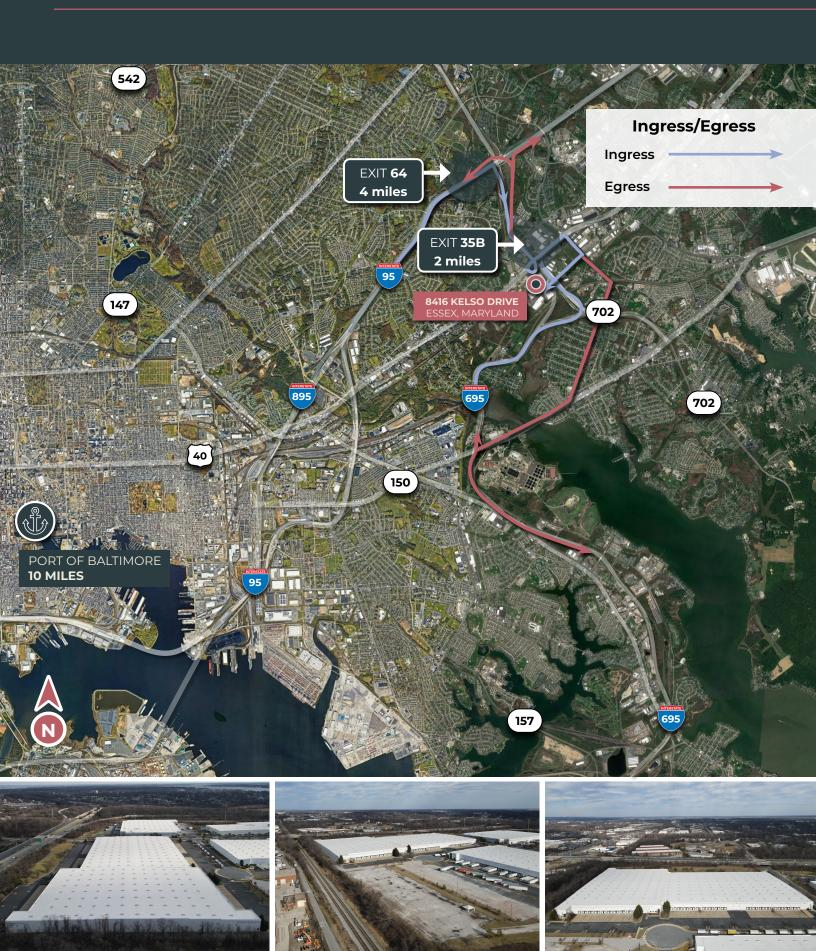
275,744 SF 50' x 40' ESFR 7,500±
AVAILABLE COLUMNS SPRINKLER SYSTEM OFFICE

66 2 120+
DOCK DOORS DRIVE-IN DOORS PARKING STALLS



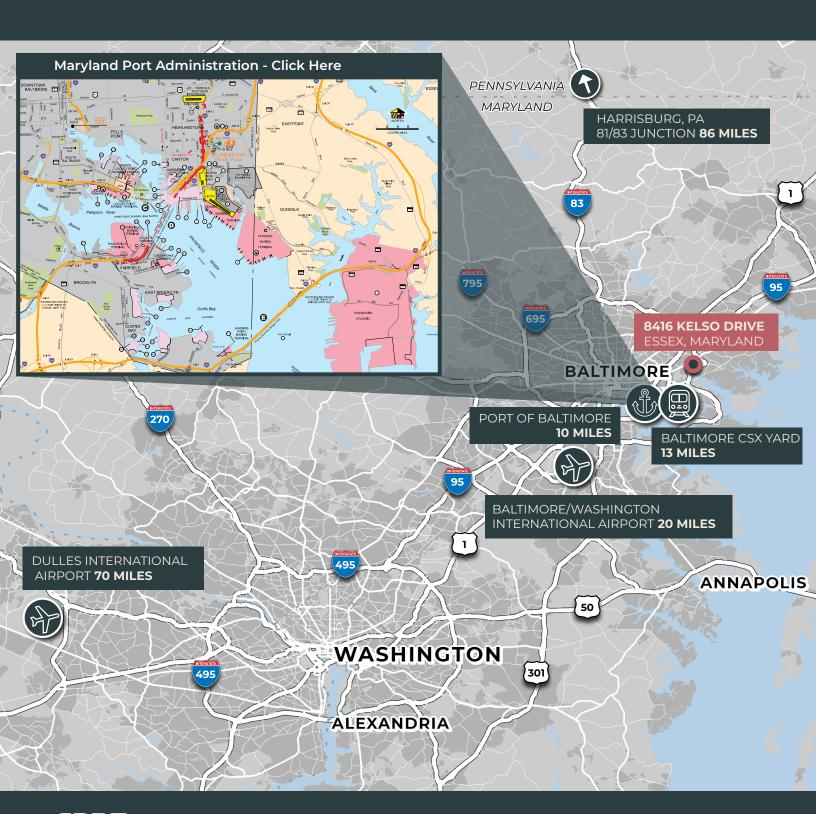
## **Exceptional Regional Access**

Immediate Access to I-695 & I-95



## **Premier Regional Connectivity | Exceptional Port Access**

8416 Kelso Drive, Essex, Maryland 21221



#### **CBRE KBC**ADVISORS

This information has been obtained from sources believed to be reliable but has not been verified for accuracy or completeness, and we disclaim any guarantees, warranties or representations, express or implied, as to the completeness or accuracy as to the information contained herein. You should conduct a careful, independent investigation of the property and verify all information. Any reliance on this information is solely at your own risk. All logostare service marks of their respective owners. Photos herein are the property of their respective owners. Use of these images without the express written consent of the owners is prohibited.