BRAND NEW PADS AVAILABLE ON BOOMING LITCHFIELD ROAD IN NEW TRADE AREA

SWEETWATER COMMONS - SWC Litchfield Road & Sweetwater Avenue, Surprise, Arizona 85379







PROPERTY HIGHLIGHTS



- Over 5 Million Square Feet of Industrial Space Under Construction or Planned for the Immediate Trade Area Equaling <u>over 4,000</u> <u>New Jobs</u> in the next 3 Years.
- Litchfield Road 2023 Traffic Counts increased 23% in 12 months.
- Adjacent to Beautiful and Fully Built out Marley Park Master Planned Community with an <u>Avg.</u> <u>HH Income of \$119,669 comprised of Young</u> <u>Families with Children</u>.
- Underserved Trade Area for Retail, Restaurants, Entertainment, Medical, and Office.



GREAT PAD LOCATIONS IN GROWING SURPRISE, ARIZONA

Various Pad Sizes Available

Location:	Sweetwater Commons
Sweetwater Commor	ns: 151,460 SF (Divisible)
Nearby Retailers:	Fry's, Safeway, Walgreens, AMC Theatres, McDonalds, Taco Bell, Panda Express, Starbucks, EOS Fitness, Chipotle, Chase Bank, O'Reilly Auto Parts, Dutch Bros, Bank of America, etc.
Zoning:	C-1, C-2, Business Park & I-1 allowed

LOCATION HIGHLIGHTS

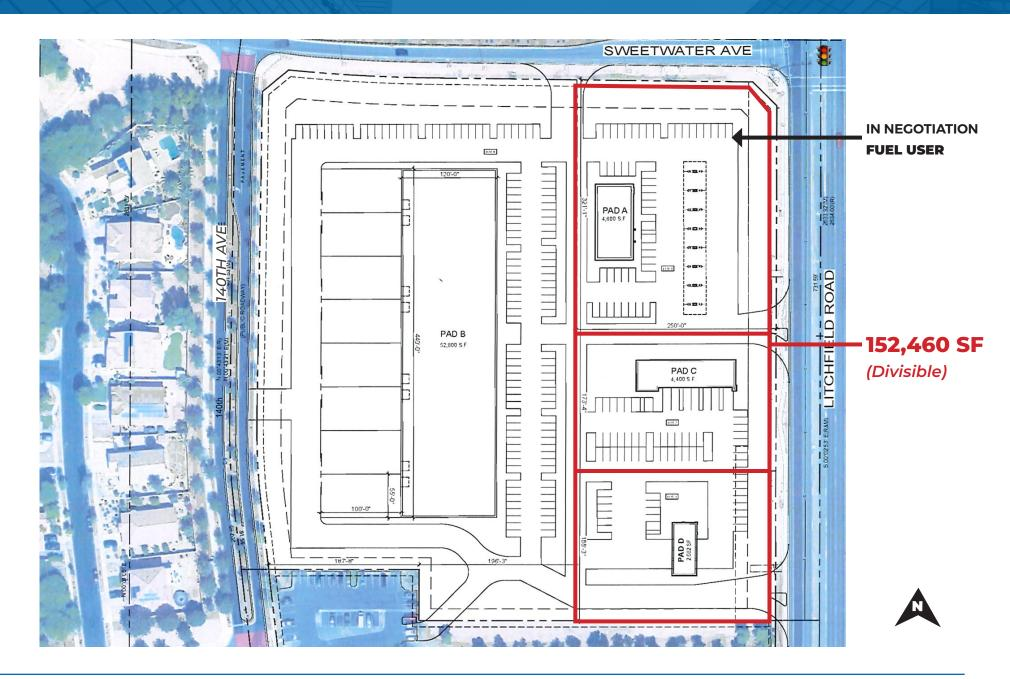
- » Next retail hub is at Camelback Road 6 miles to the south
- » Thousands of new jobs and employers
- » Beautiful residential neighborhoods
- » Access to multiple freeways
- » Great schools and parks
- » An abundance of new apartments
- » Just north of Luke Air Force Base
- » 30-minute drive to TSMC

- » Over 1 million people within 30-minute drive
- » Located less than four miles from Loop 303, and 3 miles from the expanding Northern Parkway, gateway to California and the West Coast via the 303
- » Within 1-day delivery zone of Southern California ports
- » 488,300 workforce within a 30-minute drive

CONCEPTUAL SITE PLAN - SWEETWATER COMMONS



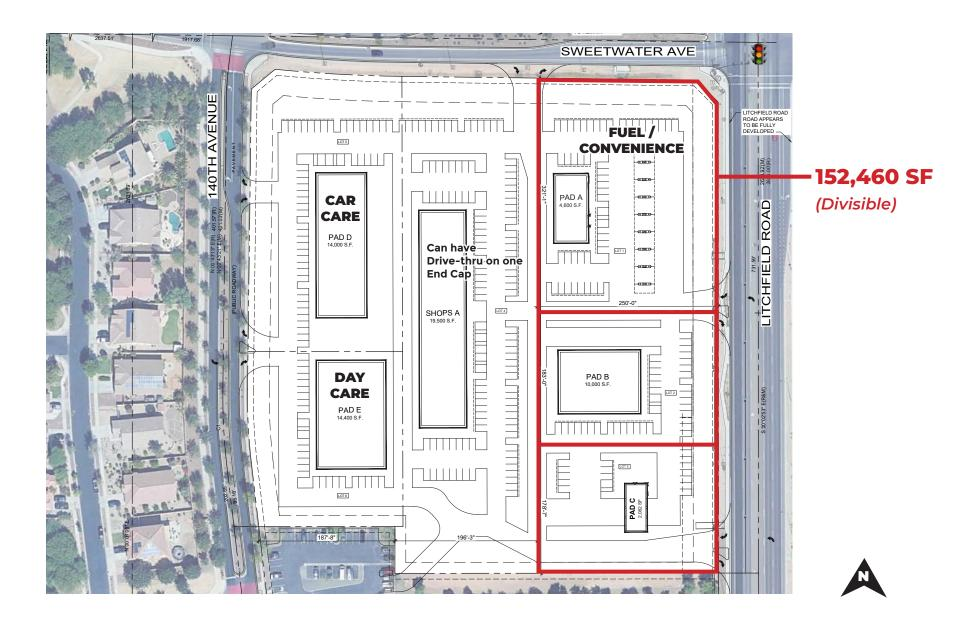
SWC Litchfield Road & Sweetwater Avenue - Surprise, Arizona 85379



ALTERNATIVE CONCEPTUAL SITE PLAN - SWEETWATER COMMONS

SWC Litchfield Road & Sweetwater Avenue - Surprise, Arizona 85379





DISTANT AERIAL VIEW





SOUTH SURPRISE FUTURE COMMERCIAL PADS | ORION Investment Real Estate

AREA **DEMOGRAPHICS**

ORION INVESTMENT REAL ESTATE

4 Mile Estimated Population 142,313	2 Mile Averag Household I \$119,6	ncome	4 Mile Averag Family Inc \$138,	ge Average come Household Size
2024 SUMMARY (SitesUSA)	2 Mile	3 Mile	4 Mile	60 SUNRISE Asante Heritage 303
Estimated Population:	55,389	99,875	142,313	60 Sun City West
Average Household Income:	\$119,669	\$114,161	\$102,868	
Average Family Income:	\$129,845	\$130,381	\$138,111	303 Surprise Sun City El Mirage
Median Age:	34.3	35.7	42.4	Youngtown
Average Household Size:	3.6	3.6	3.6	Citrus Park
Labor Population 16 Years+ (2024):	42,558	77,829	113,175	LUF - Luke Air Force Base
Total Employees:	6,395	15,388	24,889	Litchfield Park

SOUTH SURPRISE FUTURE COMMERCIAL PADS | ORION Investment Real Estate

NEARBY NEW DEVELOPMENT & EMPLOYMENT





Summit Business Park NWC Cactus & Dysart Rds







Litchfield Logistics Park and U-Haul Center

Phoenix Ranks #1 in U.S. for Manufacturing Job Growth

Phoenix is **#1 in the** Nation for Largest Active Industrial Pipeline

Arizona is Nationally known as a **Top State for Workforce Quality and Availability**,

Ranking #2 in the Country and #1 in Higher Education Degree Opportunities

















WEST VALLEY FOREIGN TRADE ZONE



TSMC (Taiwan Semiconductor Manufacturing Company)

is under construction at the intersection of Loop 303 and I-17 in the city of Phoenix. This groundbreaking campus will eventually employee 6000 people in high-tech, high wage jobs.

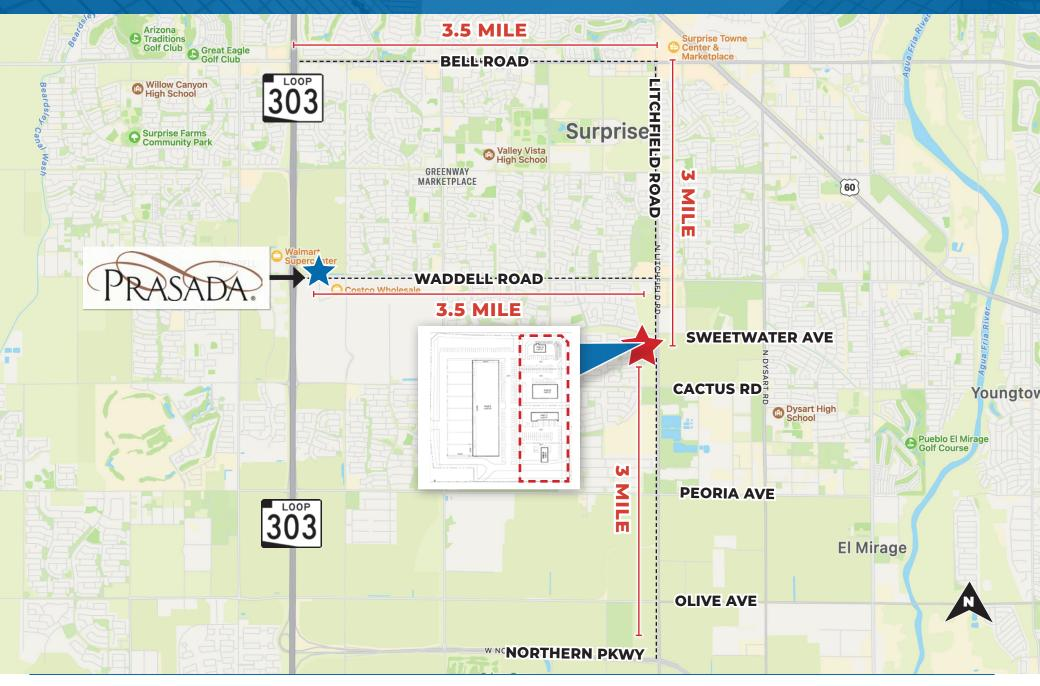
Moreover, this plant will be joined by many other facilities to support them. They will be located through Maricopa and Pinal County and will number around 50.

Surprise is home to the West Valley Foreign Trade Zone which offers tenants and owners benefits from fee operational efficiency and other potential cost reductions. <u>Companies</u> <u>supporting TSMC will want</u> <u>to locate in the Railplex</u> <u>directly across from the</u> <u>subject property in order</u> <u>to take advantage of better</u> <u>practices involving customs</u> <u>clearance, duty, tariffs, and</u> <u>tax reductions.</u>

This Surprise location is also a **day's drive to Southern** California with easy access to the Northern Parkway, Loop 303 and ultimately to I-10 heading west to California.

PROXIMITY MAP





PROPERTY **OVERVIEW**



TRADE AREA OVERVIEW

Located just north of Luke Air Fore Base, the trade area is now experiencing significant new housing and employment opportunities. Businesses recently opening in this area include Amazon, Red Bull, Rauch, Ball, White Claw, Puma, Nestle, Janus, Brentwood, Microsoft, TriColor, Interstate, Sub-Zero, FedEx and UPS.

The immediate trade area offers high household incomes with younger parents and several children. In a four mile radius, there are 142,313 residents with more on the way. Jobs are expected to increase during the next few years because Surprise has over 300 acres of "BNSF certified" shovel-ready sites in its awardwinning Surprise Rail Plex.

SURPRISE ARIZONA

Located just 35 minutes from downtown Phoenix, Surprise is one of several fast-growing suburbs in the West Valley. With a more than 300 square mile planning area, the City of Surprise is absorbing a tremendous share of this home growth, along with its West Valley neighboring communities of Peoria and Buckeye.

The City of Surprise is on target to add between 2,000-3,000 new single-family residences to its market each year for the next decade. By 2030, Surprise is estimated to grow from a population of almost 150,000 today to 215,000, according to the Maricopa Association of Governments.



BRAND NEW PADS AVAILABLE ON BOOMING LITCHFIELD ROAD IN NEW TRADE AREA

Sweetwater Commons

SWC Litchfield Road & Sweetwater Avenue - Surprise, Arizona 85379

JUDI BUTTERWORTH Office: (480) 750-1215 Mobile: (602) 315-2541 judi.butterworth@orionprop.com



WWW.ORIONPROP.COM

7150 East Camelback Road | Suite 425 Scottsdale, Arizona 85251