

Indianapolis, IN 46227 For Sale



PROPERTY DESCRIPTION

Enjoy US31 visibility but not at the high price. The property's strategic placement offers excellent visibility and accessibility, making it an appealing option for investors seeking to capitalize on this retail market. Currently for sale including the convenience store business, or the business will sign a lease and sell to an investor. Additionally, the building still has vacancy.

PROPERTY HIGHLIGHTS

- Onsite Parking
- Easy Entry/Exit
- · Adjacent to Signalized Intersection

OFFERING SUMMARY

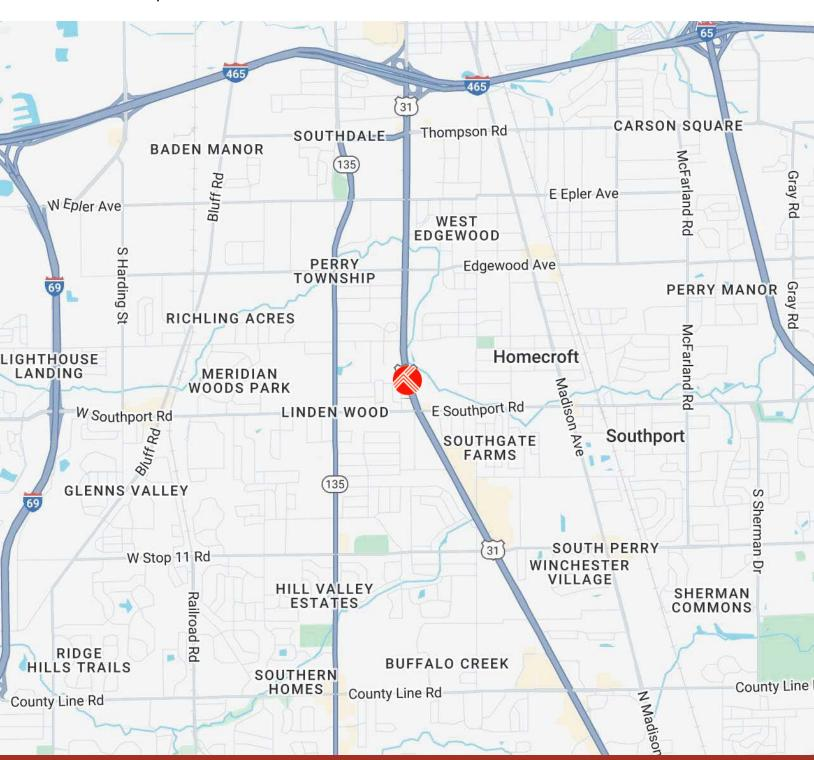
| Sale Price: | | | \$1,150,000 |
|-------------------|----------|----------|-------------|
| Lot Size: | | | 0.32 Acres |
| Building Size: | | | 4,624 SF |
| DEMOGRAPHICS | 1 MILE | 3 MILES | 5 MILES |
| Total Households | 3,843 | 35,263 | 79,808 |
| Total Population | 9,410 | 90,600 | 203,840 |
| Average HH Income | \$88,466 | \$86,602 | \$90,460 |



510 E. Southport Rd. Indianapolis, IN 46227

For Sale

Area Map

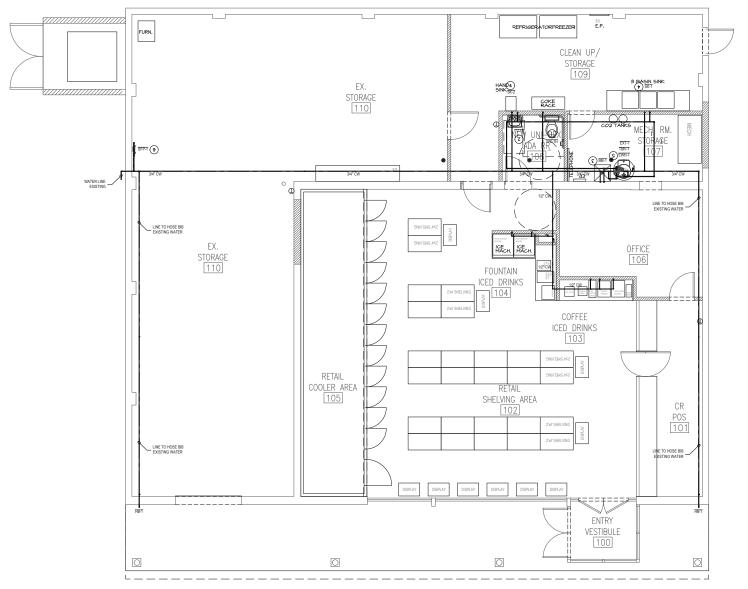


BROKERAGE | MANAGEMENT | DEVELOPMENT



Indianapolis, IN 46227 For Sale

Floor Plan




E. Southport Rd.



510 E. Southport Rd. Indianapolis, IN 46227

For Sale

Floor Plan



BROKERAGE | MANAGEMENT | DEVELOPMENT



Indianapolis, IN 46227 For Sale

Surrounding Businesses

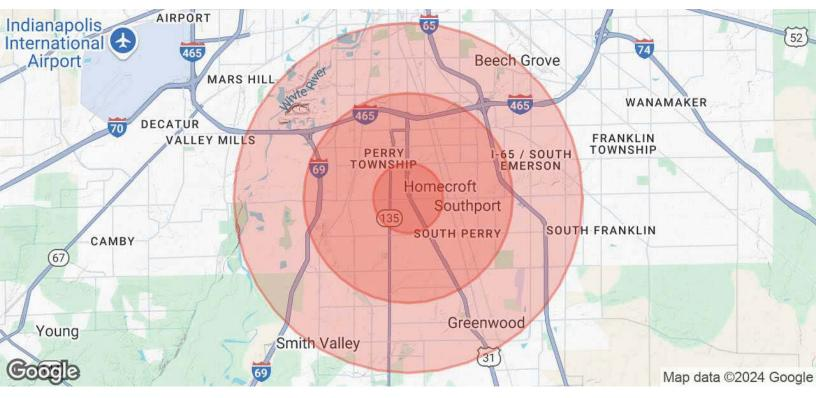


BROKERAGE | MANAGEMENT | DEVELOPMENT



Indianapolis, IN 46227 For Sale

Demographics



| POPULATION | 1 MILE | 3 MILES | 5 MILES |
|----------------------|-----------|-----------|-----------|
| Total Population | 9,410 | 90,600 | 203,840 |
| Average Age | 39 | 38 | 38 |
| Average Age (Male) | 38 | 37 | 37 |
| Average Age (Female) | 41 | 39 | 40 |
| HOUSEHOLDS & INCOME | 1 MILE | 3 MILES | 5 MILES |
| Total Households | 3,843 | 35,263 | 79,808 |
| # of Persons per HH | 2.4 | 2.6 | 2.6 |
| Average HH Income | \$88,466 | \$86,602 | \$90,460 |
| Average House Value | \$259,630 | \$240,497 | \$247,775 |

Demographics data derived from AlphaMap