

# **Orchard Plaza**

## Retail Space for Lease

Lien Ma CCIM, CRRP (425)306-5458 lien@easerich.us Megan Eu (425)306-4842 megan@greatearthrealty.com



### **Availability**

- 1,300 SF
- \$20.00 PSF
- Estimated \$9.00 NNN

Last Available space in busy center along highly travelled 108th Ave SE in Kent! A perfect space for retail, professional office, restaurant and more. A great space you can make your own to fit your business.




Lien Ma CCIM, CRRP (425)306-5458 lien@easerich.us Megan Eu [425]306-4842 megan@greatearthrealty.com







### **Pictures**





Lien Ma CCIM, CRRP [425]306-5458 lien@easerich.us Megan Eu [425]306-4842 megan@greatearthrealty.com









### **Demographics**

CITY, STATE

Kent, WA

**POPULATION** 

90,455

AVG. HHSIZE

2.78

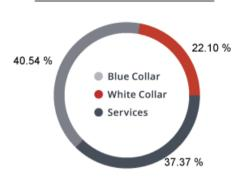
MEDIAN HHINCOME

\$69,576

HOME OWNERSHIP



#### **EMPLOYMENT**



**50.18** % Employed

1.97 % Unemployed

#### **EDUCATION**

High School Grad: 24.25 %

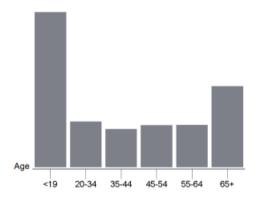
Some College: 25.37 %

Associates: 8.41 %

Bachelors: 31.84 %

### GENDER & AGE





#### RACE & ETHNICITY

White: 44.54 %

Asian: 23.11 %

Native American: 0.11 %

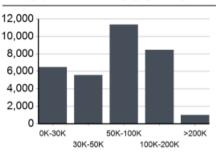
Pacific Islanders: 1.00 %

African-American: 8.82 %

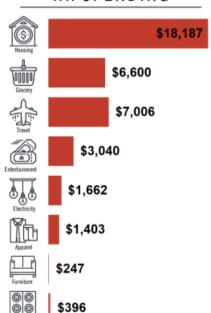
Hispanic: 11.83 %

Two or More Races: 10.57 %

#### **INCOME BY HOUSEHOLD**



#### **HH SPENDING**



Lien Ma CCIM, CRRP (425)306-5458 lien@easerich.us

Megan Eu [425]306-4842 megan@greatearthrealty.com







