

PUTNAM COUNTY MANUFACTURING FACILITY 100,000SF Manufacturing facility, Cookeville, TN



OFFERING SUMMARY

| Lease Rate: | \$6.00 - 8.00 SF/yr (NNN) |
|---------------------|------------------------------|
| Building Size: | 151,812 SF |
| Available SF: | 18,988 - 129,635 SF |
| Lot Size: | 21.71 Acres |
| Number of Units: | 3 |
| Year Built: | 1974 |
| Zoning: | LM |

PROPERTY OVERVIEW


The climate controlled manufacturing facility is available in 18,000SF to 100,000SF in a phased approach. The ceiling height varies ranging from 20'- 28'. There are multiple 480 volt 3 phase service entrances throughout the facility with sealed concrete floors. The updated office delivers an upscale corporate presentation with all of the amenities of a premium manufacturing facility.

PROPERTY HIGHLIGHTS

- - Up to 100,000 SF of available space
- - Ample parking for storage and employees
- - Versatile layout for customizable use
- Modern facilities and infrastructure
- Convenient access for logistics and transportation
- High ceilings 20'-28'
- Meticulously maintained manufacturing facility
- Flexible lease terms




PUTNAM COUNTY MANUFACTURING FACILITY 100,000SF Manufacturing facility, Cookeville, TN



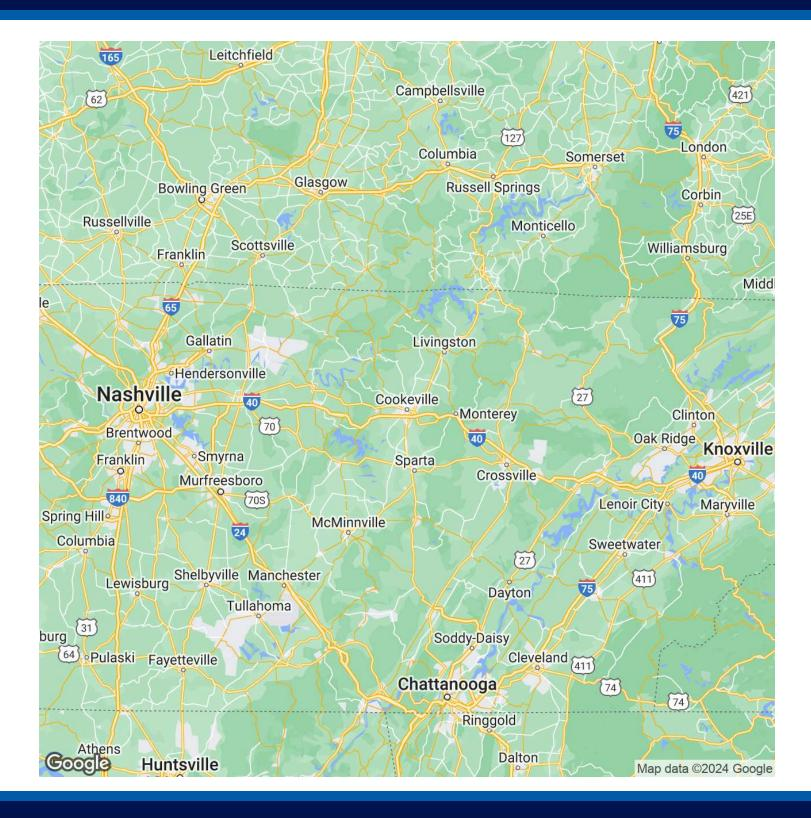


PUTNAM COUNTY MANUFACTURING FACILITY | 100,000SF Manufacturing facility, Cookeville, TN





PUTNAM COUNTY MANUFACTURING FACILITY 100,000SF Manufacturing facility, Cookeville, TN



CRAIG HUGHES



PUTNAM COUNTY MANUFACTURING FACILITY | 100,000SF Manufacturing facility, Cookeville, TN



| POPULATION | 10 MILES | 50 MILES | 200 MILES |
|----------------------|----------|----------|------------|
| Total Population | 81,996 | 550,352 | 22,750,843 |
| Average Age | 40 | 43 | 41 |
| Average Age (Male) | 38 | 42 | 39 |
| Average Age (Female) | 41 | 44 | 42 |

| HOUSEHOLDS & INCOME | 10 MILES | 50 MILES | 200 MILES |
|---------------------|-----------|-----------|-----------|
| Total Households | 33,146 | 220,099 | 8,910,553 |
| # of Persons per HH | 2.5 | 2.5 | 2.6 |
| Average HH Income | \$81,946 | \$78,712 | \$97,669 |
| Average House Value | \$307,813 | \$277,537 | \$333,701 |

Demographics data derived from AlphaMap