

125 E Jericho Tpke Huntington Station, NY 11746



| Offering Summary | | |
|------------------|--------------|--|
| Sale Price: | Upon Request | |
| Building Size: | 3,625 SF | |
| Taxes: | +/- \$29,000 | |
| Lot Size: | 14,810 SF | |
| Zoning: | C6 | |
| Heat: | Gas | |

Property Overview

Prime Retail Property for SALE....Located on heavily travelled Jericho Tpk., in Huntington Station. This 1/3 acre property is directly across from Target and Chik-Fil-A and features two buildings on one lot. Former home to Selmer Pet Store, this building features a basement level and second floor loft office area. There is a detached 1,000 SF building with overhead door with ample parking and two means of egress on Jericho Tpk. Great redevelopment or end user opportunity.

Property Highlights

- · Prime Location
- · 2 Buildings
- · 2 Egress Points
- Ample Parking

For More Information:


Dennis Gandley

Licensed Real Estate Salesperson Douglas Elliman Commercial - Long Island 631.858.2406 dennis.gandley@elliman.com






125 E Jericho Tpke Huntington Station, NY 11746













For More Information:

Dennis Gandley

Licensed Real Estate Salesperson Douglas Elliman Commercial - Long Island 631.858.2406 dennis.gandley@elliman.com





125 E Jericho Tpke Huntington Station, NY 11746







For More Information:

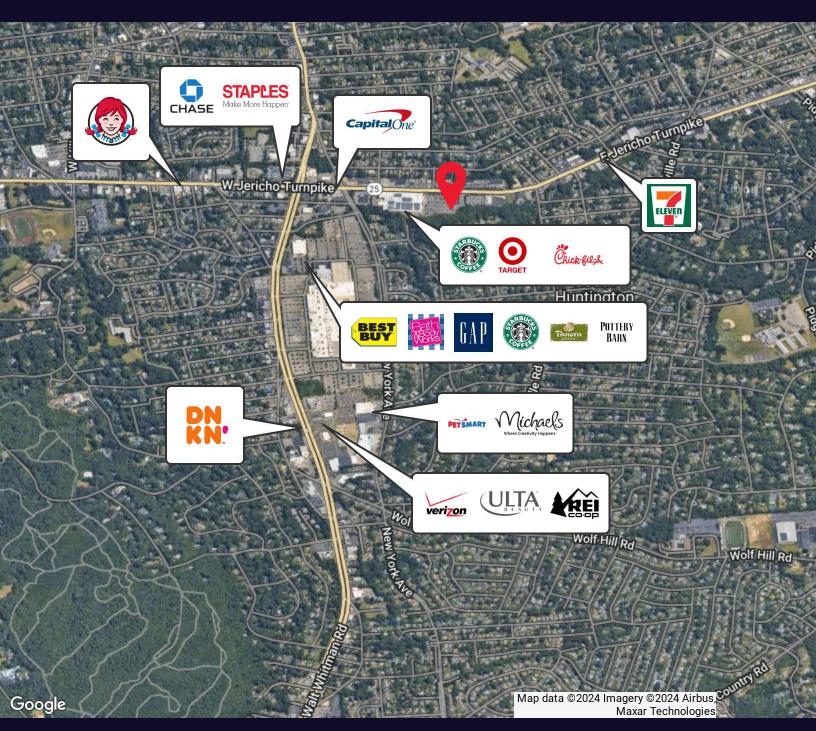
Dennis Gandley

Licensed Real Estate Salesperson Douglas Elliman Commercial - Long Island 631.858.2406 dennis.gandley@elliman.com





125 E Jericho Tpke Huntington Station, NY 11746



For More Information:

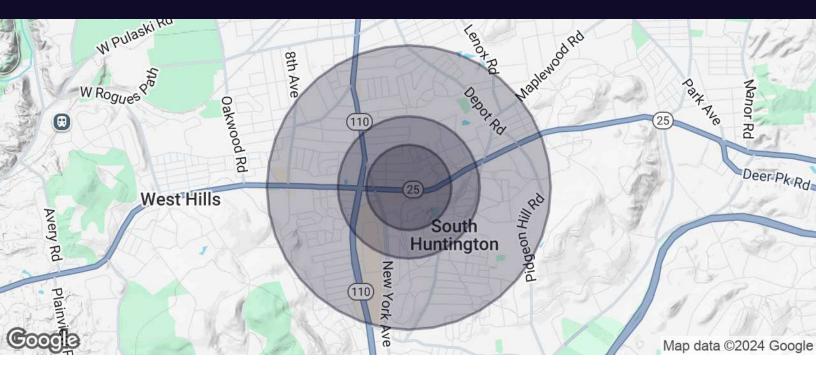
Dennis Gandley

Licensed Real Estate Salesperson Douglas Elliman Commercial - Long Island 631.858.2406 dennis.gandley@elliman.com





125 E Jericho Tpke Huntington Station, NY 11746



| Population | 0.3 Miles | 0.5 Miles | 1 Mile |
|----------------------|-----------|-----------|--------|
| Total Population | 1,661 | 3,985 | 16,342 |
| Average Age | 41 | 41 | 41 |
| Average Age (Male) | 40 | 40 | 40 |
| Average Age (Female) | 42 | 42 | 42 |

| Households & Income | 0.3 Miles | 0.5 Miles | 1 Mile |
|---------------------|-----------|-----------|-----------|
| Total Households | 553 | 1,335 | 5,294 |
| # of Persons per HH | 3 | 3 | 3.1 |
| Average HH Income | \$135,572 | \$140,786 | \$157,532 |
| Average House Value | \$560,327 | \$565,389 | \$590,091 |

For More Information:

Dennis Gandley

Licensed Real Estate Salesperson
Douglas Elliman Commercial - Long Island
631.858.2406
dennis.gandley@elliman.com





WE ARE COMMERCIAL REAL ESTATE

Commercial real estate involves more than just property listings. To get the most effective results, you need to partner with a company that has a full complement of services and an in-depth team of professionals to help with all of your needs. Douglas Elliman's team of commercial real estate experts is committed to unrivaled performance standards when working with tenants, investors, purchasers and owners. We represent all major property types including office, industrial, retail, apartment and land. We treat each assignment with commitment and focus, from a single transaction in a local market to national and multi-market assignments. We help negotiate contracts, coordinate construction and provide both property management as well as ongoing advisory service to satisfy your changing real estate needs. Our breadth of market knowledge, unprecedented network and use of innovative technology extend to all types of property transactions.

For More Information:

Dennis Gandley

Licensed Real Estate Salesperson 631.858.2406 dennis.gandley@elliman.com Office: 631.858.2405 Fax: 631.543.0851 550 Smithtown Bypass Smithtown, NY 11787