
FOR LEASE: 730 SW 10TH AVE, PORTLAND, OR 97205



THE STASH TEA BUILDING is conveniently located between 10th and 11th with MAX stops in front of the retail suites on Morrison and Yamhill. The building consists of 21,428 SF of twelve dedicated retails spaces with SmartPark garage on the


upper floors. Current tenants include: Compound, OROX, Abbey Creek and coming soon Stash Tea. Available spaces range from 619 SF - 2,939 SF restaurant space which includes hood and grease trap. Storage units are also available to tenants.

CHRIS GUINN III

503-703-4462 CGII65@GMAIL.COM







• Price: \$23/SF

• Estimated NNN: \$10/SF

• Tenant Improvement Allowance: negotiable

• Zoning: CX





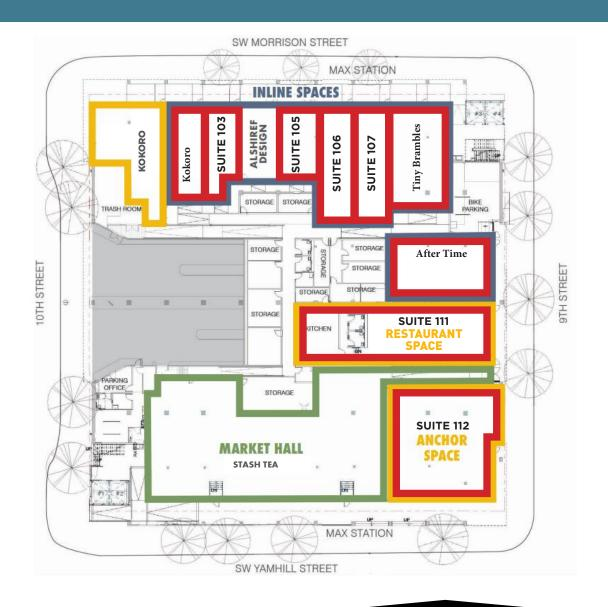


CHRIS GUINN III

503-703-4462 CGII65@GMAIL.COM



THE STASH TEA BUILDING SITE PLAN



AVAILABLE SPACES:

Suite 103: \$23/SF NNN, 733 SF

Suite 105: \$23/SF NNN, 619 SF

Suite 106: \$23/SF NNN, 989 SF

Suite 107: \$23/SF NNN, 989 SF

Suite 111: \$23/SF NNN, 2937 SF

Suite 112: \$23/SF NNN, 2,634 SF

CHRIS GUINN III
503-703-4462
CGII65@GMAIL.COM





Nearby businesses with similar land use



CHRIS GUINN III
503-703-4462
CGII65@GMAIL.COM





Pop-Facts® Executive Summary | Population & Household



Trade Area: 730 SW 10th Ave - 3 mi.



The population in this area is estimated to change from 146,589 to 175,032, resulting in a growth of 19.4% between 2010 and the current year. Over the next five years, the population is projected to grow by 4.6%

The population in the base area is estimated to change from 308,745,538 to 334,279,739, resulting in a growth of 8.3% between 2010 and the current year. Over the next five years, the population is projected to grow by 3.2%

The current year median age for this area is 39.7, while the average age is 41.7. Five years from now, the median age is projected to be 42.3.

The current year median age for the base area is 39.0, while the average age is 40.0. Five years from now, the median age is projected to be 40.1.

Of this area's current year estimated population:

82.8% are White Alone, 3.9% are Black or African American Alone, 0.7% are American Indian and Alaska Nat. Alone, 6.1% are Asian Alone, 0.2% are Nat. Hawaiian and Other Pacific Isl. Alone, 1.4% are Some Other Pace, and 4.8% are Two or More Races.

Of the base area's current year estimated population:

69.0% are White Alone, 12.9% are Black or African American Alone, 1.0% are American Indian and Alaska Nat. Alone, 6.0% are Asian Alone, 0.2% are Nat. Hawaiian and Other Pacific Isl. Alone, 7.2% are Some Other Race, and 3.6% are Two or More Races.

This area's current estimated Hispanic or Latino population is 5.6% while the base area's current estimated Hispanic or Latino population is 19.3%



The number of households in this area is estimated to change from 75,440 to 92,304, resulting in an increase of 22.4% between 2010 and the current year. Over the next five years, the number of households is projected to increase by 5.1%

The number of households in the base area is estimated to change from 116,716,292 to 127,073,679, resulting in an increase of 8.9% between 2010 and the current year. Over the next five years, the number of households is projected to increase by 3.4%



Ourrently, it is estimated that 19.0% of the population age 25 and over in this area had earned a Master's Degree, 6.9% had earned a Professional School Degree, 4.1% had earned a Doctorate Degree and 38.8% had earned a Bachelor's Degree.

In comparison, for the base area, it is estimated that for the population over age 25, 9.1% had earned a Master's Degree, 2.2% had earned a Professional School Degree, 1.5% had earned a Doctorate Degree and 20.2% had earned a Bachelor's Degree.



The average household income is estimated to be \$130,881 for the current year, while the average household income for the base area is estimated to be \$103,625 for the same time frame.

The average household income in this area is projected to change over the next five years, from \$130,881 to \$149,275.

The average household income in the base area is projected to change over the next five years, from \$103,625 to \$116,275.







TRAFFIC COUNTS



From public record & internet resources. Information deemed reliable, but not guaranteed.

CHRIS GUINN III
503-703-4462
CGII65@GMAIL.COM

