



Suite 202 Retail Center

Plantation Plaza

22-30 Plantation Park Dr Bluffton, SC 29910

MORE INFORMATION:

JOHN GILBERT, CCIM Partner +1 912 547 4464 jgilbert@gilbertezelle.com

Plantation Park







PROPERTY SUMMARY

Address	22-30 Plantation Park Dr Bluffton, SC 29910
Total SF	32,818 SF
Available Suites	202 (2,119 SF)
Rate	Negotiable
Year Built	2000
Land Acres	3.37 acres
Zoning	С

HIGHLIGHTS

- Centrally located in the heart of Bluffton's Central Business District on Highway 278
- Traffic counts of approximately 60,000 vpd
- Direct frontage and visibility on Highway 278 with direct access
- Abundant Parking
- Surrounded by national and local retailers, professional office tenants, as well as residential developments

SURROUNDING TENANTS











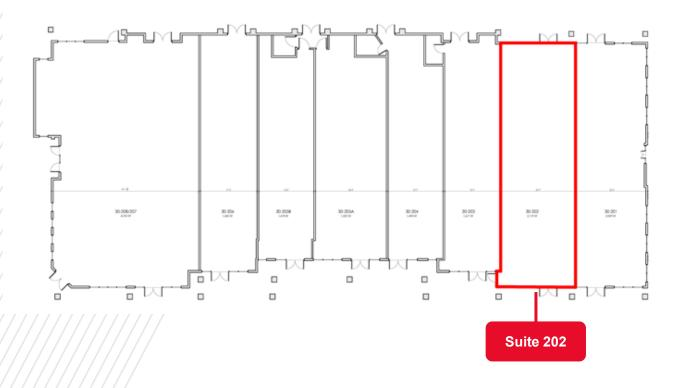


Plantation Park





FLOOR PLAN



Suite	SF	Asking Rate
202	2,119	Negotiable





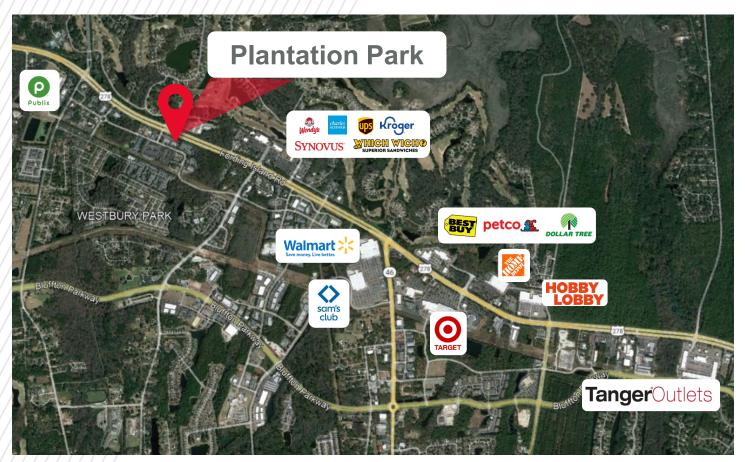


Plantation Park





LOCATION & DEMOGRAPHICS



POPULATION	1 MILE	3 MILES	5 MILES
Total Population	5,468	27,363	45,875
Average Age	34.0	34.9	35.8
Average Age (Male)	34.7	35.2	35.8
Average Age (Female)	33.1	34.5	35.7

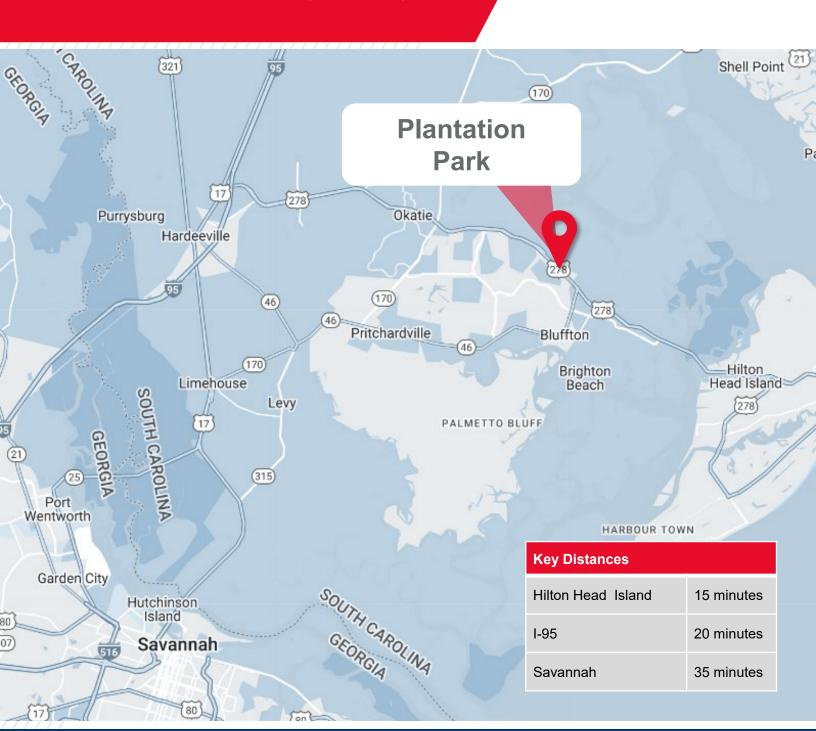
HOUSEHOLDS & INCOME	1 MILE	3 MILES	5 MILES
Total Households	2,171	9,922	17,432
# of Persons per HH	2.52	2.76	2.63
Average HH Income	\$89,384	\$95,996	\$108,403
Average House Value	\$339,292	\$339,189	\$336,116

Plantation Park









MORE INFORMATION:

JOHN GILBERT, CCIM Partner +1 912 547 4464 jgilbert@gilbertezelle.com Cushman & Wakefield | Gilbert & Ezelle 820 Abercorn St Savannah, GA 31401 912-236-8992