# The Wellesleyan 25-35 Central Street, Wellesley, MA 02482 Space for Lease





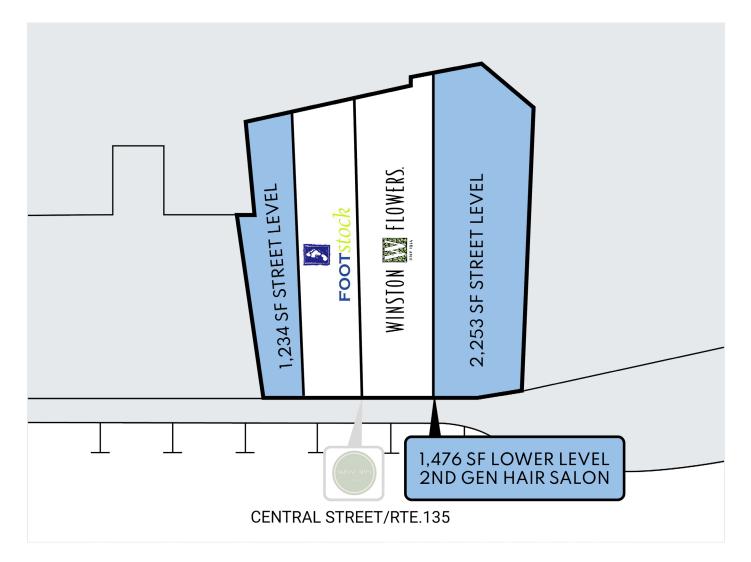
## DESCRIPTION

- 1,234 3,500 available
- 10,863 SF shopping center
- Dominant block in downtown Wellesley's high-end Central Street shopping district
- Neighboring area retailers: Lululemon, Orange Theory, Faherty, Starbucks, Ardan Medspa + Salon, Chase Bank
- Central Street shopping district with over 186,000 annual visitors\* (\*Source: Placer.ai)



#### FOR MORE INFORMATION

Evan Eisenhardt, SVP - Leasing | eeisenhardt@linearretail.com | Office 781.202.3536 | Cell 617.807.0577 Adriana Major, Leasing Representative | amajor@linearretail.com | Office 781.202.3555 | Cell 603.391.2502



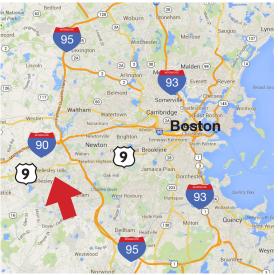
### **SITE DATA**

Space Available: 1,234 - 3,500 SF Available

ATD: 17,000 Average Daily Cars

### **DEMOGRAPHICS**

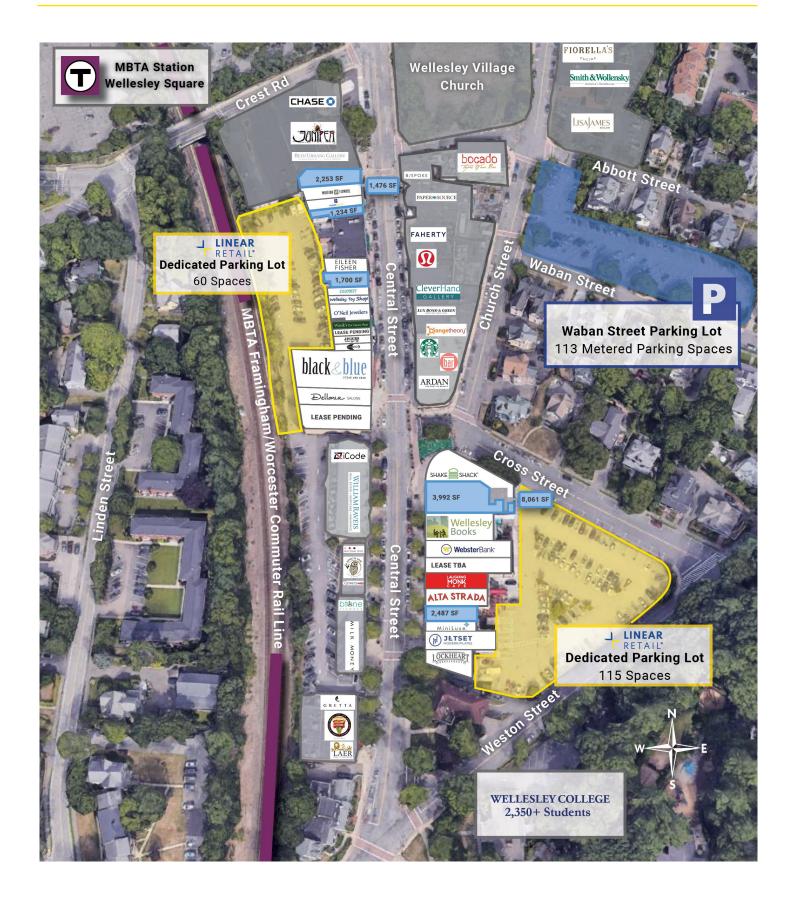
Radius	Residential Population	Average HH Income	Office Population
1 mile	10,476	\$280,679	5,259
2 mile	28,558	\$304,221	12,645
3 mile	59,111	\$278,781	31,239





FOR MORE INFORMATION Evan Eisenhardt, SVP - Leasing Adriana Major, Leasing Representative eeisenhardt@linearretail.com | amajor@linearretail.com | linearretail.com

# 25-35 Central Street, Wellesley, MA 02482



#### FOR MORE INFORMATION

Evan Eisenhardt, SVP - Leasing | eeisenhardt@linearretail.com | Office 781.202.3536 | Cell 617.807.0577 Adriana Major, Leasing Representative | amajor@linearretail.com | Office 781.202.3555 | Cell 603.391.2502