

2219 W EULESS BLVD

EULESS, TX 76040

Broker Contact:

Jim Sager 817.259.3542 jim.sager@transwestern.con

2219 W EULESS BLVD


EULESS, TX 76040



PROPERTY OVERVIEW

Strategically located in the mid-cities, between Dallas and Fort Worth, the building as a long history of service to the residents of the H-E-B area. The 53,089 SF building was originally constructed in 1970 as the Hurst Euless Bedford Hospital and later in the mid 1990's the buildings was operated as The American Indian Center, providing health services to native Americans. With more than 100 licensed beds, the property most recently served an inpatient behavioral health and rehab center. The current operator will be relocating to a new facility and the owner is evaluating sale or lease options.





Broker Contact:

Jim Sager 817.259.3542 jim.sager@transwestern.com

2219 W EULESS BLVD

EULESS, TX 76040



INVESTMENT HIGHTLIGHTS

- 53,089 SF building on 6.2982 acres
- Convenient Mid-Cities location provides access to a large market area
- Easy access from major freeways
- Plenty of parking
- Minutes from D/FW Airport
- Excess land for outdoor activities
- Zoning of I-2 allows for a variety of uses including hospital or treatment facility
- Currently licensed for 111 beds
- Attractive lobby and intake area
- Multiple meeting rooms and group rooms
- Full industrial kitchen and large dining area
- Two interior courtyards
- Forty-four (44) spacious rooms with interior bathrooms
- Large workout room
- Outdoor basketball and volleyball courts





Broker Contact:

Jim Sager 817.259.3542 jim.sager@transwestern.com

2219 W EULESS BLVD

EULESS, TX 76040





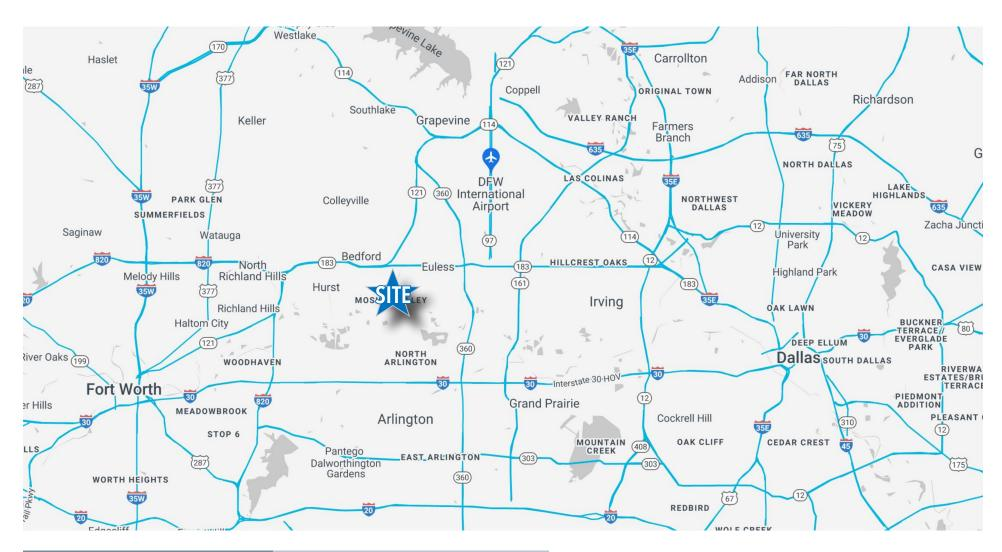
Broker Contact:

Jim Sager 817.259.3542 iim.sager@transwestern.cor

2219 W EULESS BLVD

EULESS, TX 76040





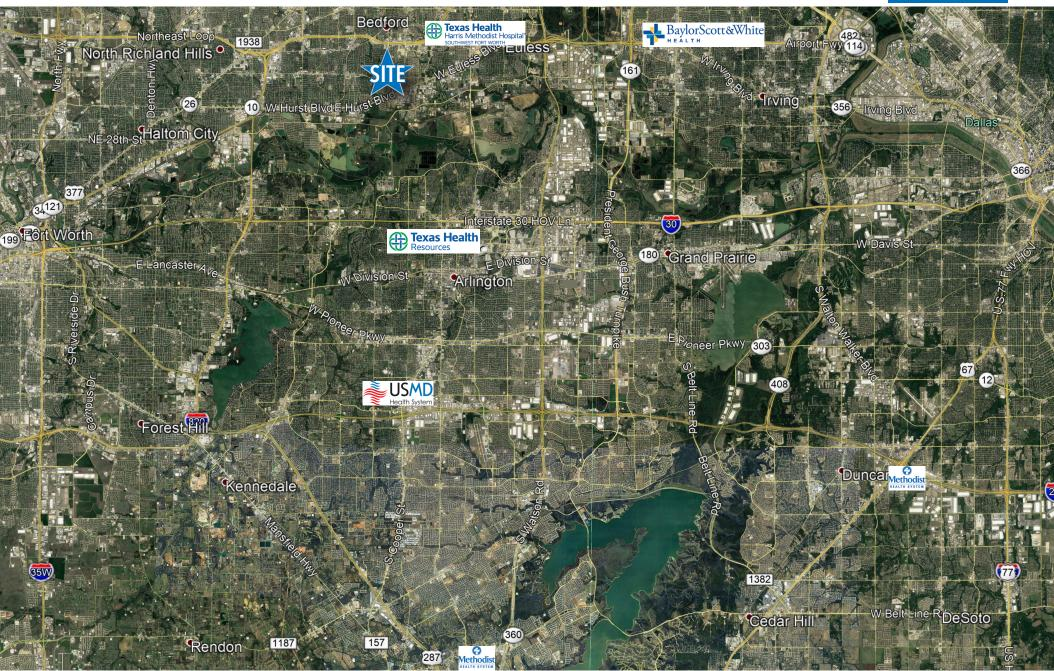
Broker Contact:

Jim Sager 817.259.3542 jim.sager@transwestern.con

2219 W EULESS BLVD

EULESS, TX 76040





2219 W EULESS BLVD

EULESS, TX 76040





Broker Contact:

Jim Sager 817.259.3542 jim.sager@transwestern.com

2219 W EULESS BLVD

EULESS, TX 76040





















2219 W EULESS BLVD

EULESS, TX 76040















Broker Contact:

Jim Sager 817.259.3542 iim.sager@transwestern.com



Business Summary

Source: Copyright 2021 Data Axle, Inc. All rights reserved. Esri Total Residential Population forecasts for 2021.

2219 W Euless Blvd, Euless, Texas, 76040 Rings: 5 mile radii

Prepared by Esri Latitude: 32.81947

Longitude: -97.12063

Data for all businesses in area		5 miles				
Total Businesses:		9,977				
Total Employees:		125,303				
Total Residential Population:		263,128				
Employee/Residential Population Ratio (per 100 Residents)		48				
		sses	Emplo	yees		
by SIC Codes	Number	Percent	Number	Percent		
Agriculture & Mining	115	1.2%	1,039	0.8%		
Construction	518	5.2%	4,945	3.9%		
Manufacturing	274	2.7%	5,054	4.0%		
Transportation	259	2.6%	10,800	8.6%		
Communication	88	0.9%	1,358	1.1%		
Utility	20	0.2%	431	0.3%		
Wholesale Trade	282	2.8%	5,659	4.5%		
Retail Trade Summary	2,132	21.4%	32,081	25.6%		
Home Improvement	126	1.3%	2,204	1.8%		
General Merchandise Stores	74	0.7%	2,936	2.3%		
Food Stores	244	2.4%	3,946	3.1%		
Auto Dealers, Gas Stations, Auto Aftermarket	202	2.0%	2,833	2.3%		
Apparel & Accessory Stores	160	1.6%	1,363	1.1%		
Furniture & Home Furnishings	150	1.5%	1,869	1.5%		
Eating & Drinking Places	657	6.6%	11,992	9.6%		
Miscellaneous Retail	518	5.2%	4,938	3.9%		
Finance, Insurance, Real Estate Summary	1,133	11.4%	9,976	8.0%		
Banks, Savings & Lending Institutions	203	2.0%	1,506	1.2%		
Securities Brokers	174	1.7%	827	0.7%		
Insurance Carriers & Agents	233	2.3%	3,761	3.0%		
Real Estate, Holding, Other Investment Offices	523	5.2%	3,882	3.1%		
Services Summary	4,025	40.3%	50,256	40.1%		
Hotels & Lodging	77	0.8%	1,735	1.4%		
Automotive Services	205	2.1%	1,442	1.2%		
Motion Pictures & Amusements	245	2.5%	3,127	2.5%		
Health Services	808	8.1%	12,378	9.9%		
Legal Services	199	2.0%	1,035	0.8%		
Education Institutions & Libraries	150	1.5%	5,999	4.8%		
Other Services	2,340	23.5%	24,539	19.6%		
Government	128	1.3%	3,073	2.5%		
Unclassified Establishments	1,004	10.1%	630	0.5%		
Totals	9,977	100.0%	125,303	100.0%		
10000	3,311	_00.070	120,000	_55.576		

Date Note: Data on the Business Summary report is calculated using Esri's Data allocation method which uses census block groups to allocate business summary data to custom areas.



Business Summary

2219 W Euless Blvd, Euless, Texas, 76040 Rings: 5 mile radii

Prepared by Esri Latitude: 32.81947

Longitude: -97.12063

		esses	Employees	
by NAICS Codes	Number	Percent	Number	Percent
Agriculture, Forestry, Fishing & Hunting	13	0.1%	159	0.1%
Mining	13	0.1%	109	0.1%
Utilities	9	0.1%	197	0.2%
Construction	548	5.5%	5,583	4.5%
Manufacturing	310	3.1%	5,283	4.2%
Wholesale Trade	274	2.7%	5,605	4.5%
Retail Trade	1,390	13.9%	19,659	15.7%
Motor Vehicle & Parts Dealers	162	1.6%	2,699	2.2%
Furniture & Home Furnishings Stores	87	0.9%	624	0.5%
Electronics & Appliance Stores	57	0.6%	1,227	1.0%
Bldg Material & Garden Equipment & Supplies Dealers	126	1.3%	2,199	1.8%
Food & Beverage Stores	164	1.6%	3,566	2.8%
Health & Personal Care Stores	158	1.6%	1,242	1.0%
Gasoline Stations	42	0.4%	160	0.1%
Clothing & Clothing Accessories Stores	194	1.9%	1,509	1.2%
Sport Goods, Hobby, Book, & Music Stores	62	0.6%	657	0.5%
General Merchandise Stores	74	0.7%	2,936	2.3%
Miscellaneous Store Retailers	173	1.7%	1,255	1.0%
Nonstore Retailers	91	0.9%	1,586	1.3%
Transportation & Warehousing	210	2.1%	10,590	8.5%
Information	205	2.1%	6,705	5.4%
Finance & Insurance	619	6.2%	6,135	4.9%
Central Bank/Credit Intermediation & Related Activities	208	2.1%	1,534	1.2%
Securities, Commodity Contracts & Other Financial	179	1.8%	840	0.7%
Insurance Carriers & Related Activities; Funds, Trusts &	233	2.3%	3,761	3.0%
Real Estate, Rental & Leasing	586	5.9%	3,726	3.0%
Professional, Scientific & Tech Services	1,014	10.2%	7,885	6.3%
Legal Services	214	2.1%	1,104	0.9%
Management of Companies & Enterprises	26	0.3%	228	0.2%
Administrative & Support & Waste Management & Remediation	369	3.7%	3,905	3.1%
Educational Services	210	2.1%	6,173	4.9%
Health Care & Social Assistance	970	9.7%	14,669	11.7%
Arts, Entertainment & Recreation	152	1.5%	3,091	2.5%
Accommodation & Food Services	776	7.8%	13,932	11.1%
Accommodation	77	0.8%	1,735	1.4%
Food Services & Drinking Places	699	7.0%	12,197	9.7%
Other Services (except Public Administration)	1,153	11.6%	7,959	6.4%
Automotive Repair & Maintenance	176	1.8%	1,178	0.9%
Public Administration	129	1.3%	3,094	2.5%
Unclassified Establishments	1,003	10.1%	616	0.5%
Total	9,977	100.0%	125,303	100.0%
Source: Copyright 2021 Data Axle. Inc. All rights reserved. Esri Total Residential Population forecasts for 2021.	2,2		,_	

Source: Copyright 2021 Data Axle, Inc. All rights reserved. Esri Total Residential Population forecasts for 2021.

Date Note: Data on the Business Summary report is calculated using Esri's Data allocation method which uses census block groups to allocate business summary data to custom areas.