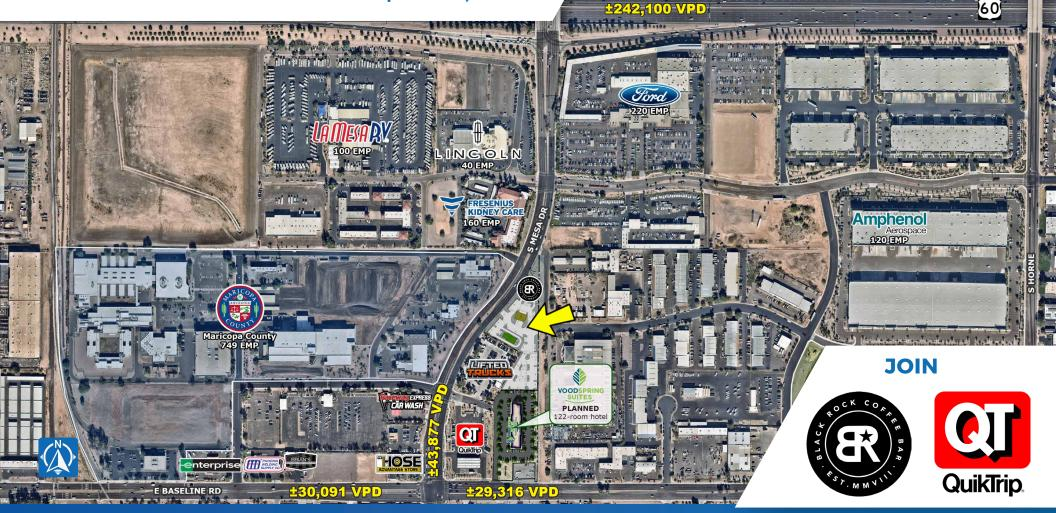
PADS FOR BUILD-TO-SUIT OR GROUND LEASE



NEC MESA DR & BASELINE RD | MESA, AZ



ZACHARY PACE 602.734.7212 zpace@pcaemail.com DILLON YOUNG 602.288.3474 dyoung@pcaemail.com



PADS FOR BUILD-TO-SUIT OR GROUND LEASE



NEC MESA DR & BASELINE RD | MESA, AZ

PROPERTY DETAILS

AVAILABLE ±60,000 SF (divisible) Light Industrial Mesa (allows for all retail uses) ZONING

PROPERTY HIGHLIGHTS

- Planned Woodspring Suites Hotel with 122 rooms
- Less than one-half mile from US-60 and full-diamond interchange where Mesa Dr is a heavily trafficked arterial for rush hour traffic
- Strong daytime population; over 169,000 persons within 3 miles . of site. Notable employers include Go Daddy (1,370 employees), City of Mesa (860 Employees), Empire Southwest (770 Employees), and Hunter Contracting Co (550 Employees)
- Dense industrial along Baseline Rd, over 280,000 SF of warehouse, distribution, and services.

Sources: ESRI 2020, MAG, AZBEX

TRAFFIC COUNTS

N ±43,877 VPD (NB & SB)

S ±35,275 VPD (NB & SB)

Mesa 2019, Gilbert 2019

E ±29,316 VPD (EB & WB)

₩ ±30,091 VPD (EB & WB)







zpace@pcaemail.com

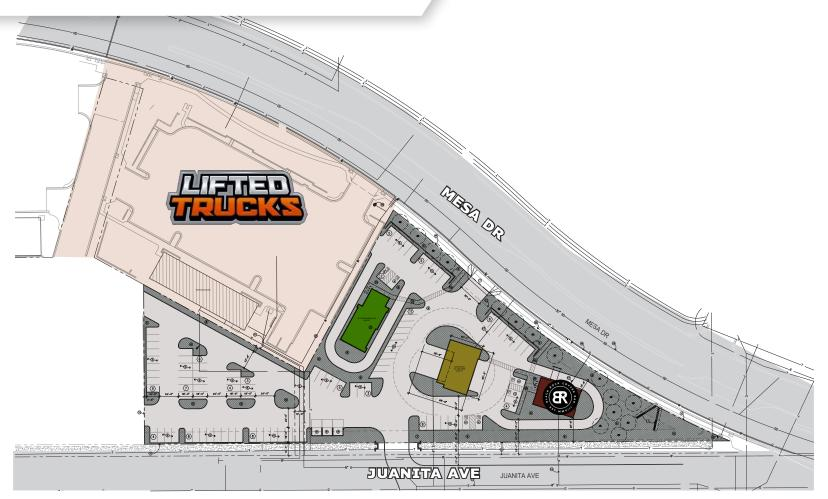
DILLON YOUNG 602.288.3474 dyoung@pcaemail.com

CHAINLINKS RETAIL ADVISORS

PADS FOR BUILD-TO-SUIT OR GROUND LEASE



NEC MESA DR & BASELINE RD | MESA, AZ





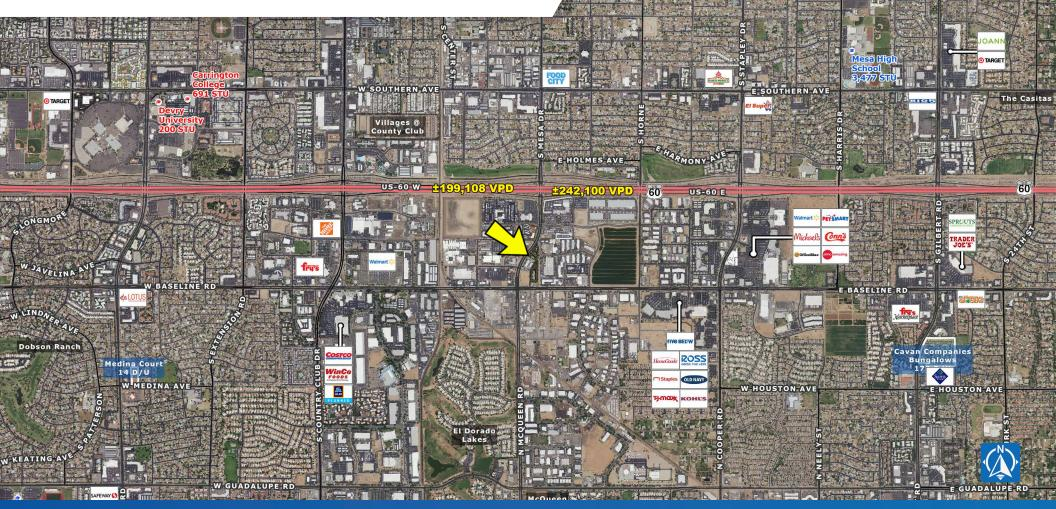
ZACHARY PACE 602.734.7212 zpace@pcaemail.com DILLON YOUNG 602.288.3474 dyoung@pcaemail.com



PADS FOR BUILD-TO-SUIT OR GROUND LEASE



NEC MESA DR & BASELINE RD | MESA, AZ



ZACHARY PACE 602.734.7212 zpace@pcaemail.com DILLON YOUNG 602.288.3474 dyoung@pcaemail.com





PADS FOR **BUILD-TO-SUIT OR GROUND** LEASE

ZACHARY PACE 602.734.7212 zpace@pcaemail.com

DILLON YOUNG 602.288.3474 dyoung@pcaemail.com

DEMOGRAPHICS

POP

	1-Mile
2020 Total Population	6,750
2025 Total Population	7,301

2020 Households	
2025 Households	

Average HH Income
Median HH Income
Per Capita Income

4	7			
HOUS	ING	UN	TS	

2020 INCOMES

HOUSEHOLDS

DAYTIME	

POPULATION

BUSINESSES

	1-N
2020 Total Daytime Pop	16,2
Workers	12,5
Residents	3,6
	1 - N

2020 Businesses

2020 Housing Units	2,274	63,350	178,325
Owner Occupied	55.7%	44.1%	51.0%
Renter Occupied	40.5%	47.1%	39.9%
Vacant	3.8%	8.9%	9.1%
	1-Mile	3-Miles	5-Miles
2020 Total Daytime Pop	16,226	169,699	416,653
Workers	12,546	87,638	195,423
Residents	3,680	82,061	221,230

6.439

1.081

	PARADISE	
	VALLEY	
	MALL	
	PARADISE	
	VALLEY	1
HOENIX	BILTMORE	
	FASHION PARK	
	FASHION SQUARE	
\mathbf{v}		
	(
Е Рис	INIX	
	IRBOR	
INT. A		MESA RIVERVIEW
		ARKETPLACE
202		
		•
		61
LAVEEN		
	Темре	
	ĪÕI	
AHWATIIKE	F CHANDLER FASHION CENTER	
AHWATUKE	E PASHION CENTER	
·		
		ANDLER
	PREMIUM	CH.
	OUTLETS	Mu
		(T)

SCOTTSDALE Scot

KIERLAND

SCOTTSDALE

2020 POPULATION 442,241 WITHIN 5-MILES

2020 ESRI ESTIMATES

13.338

5-Miles

442.24]

469,370

5-Miles

162,115

171,866

5-Miles

\$78,583

\$59.425

\$28.895

5-Miles

3-Miles

162.958

173,709

3-Miles

57,718

61,454

\$71,225

1-Mile 3-Miles

\$55.630 \$54.148

\$25,142 \$25,232

1-Mile 3-Miles

1-Mile

2,188

2,362

\$77,502

NEC MESA DR & BASELINE RD | MESA, AZ