

EXECUTIVE SUMMARY

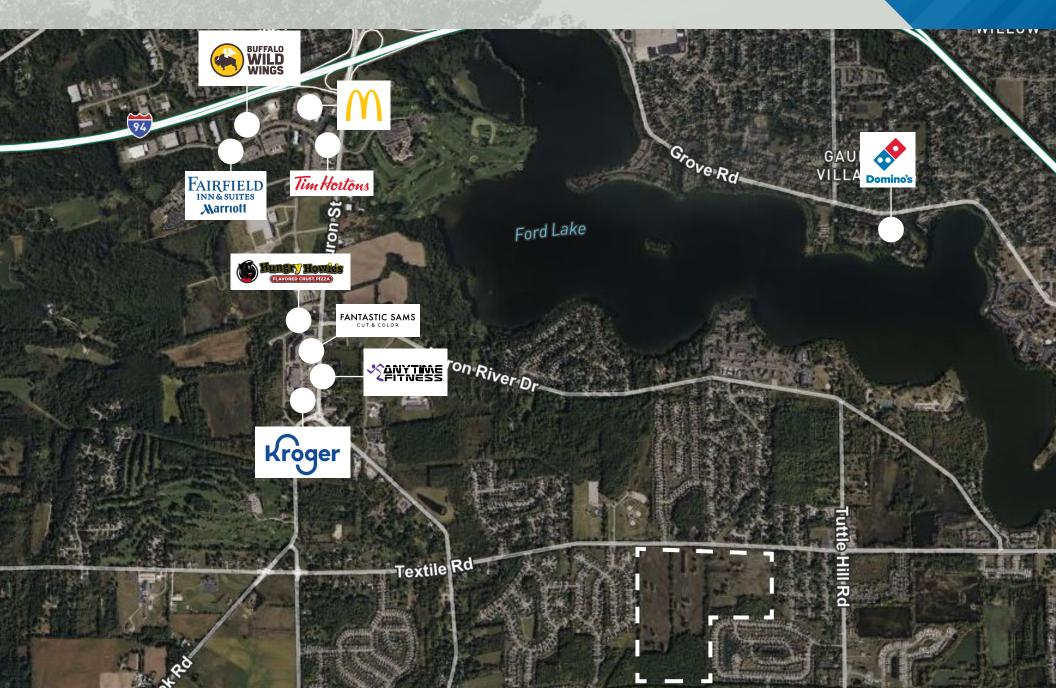
Investment Highlights


CBRE is pleased to offer a development opportunity located near Textile & Tuttle Hill road in Ypsilanti, Michigan. The site consists of one parcel of land, totaling 120 acres.

Zoning for a medium to high-density residential development leaves the door open for a variety of options. The location of the site is extremely desirable; situated within walking distance to Ford Lake and a 20-minute drive to downtown Ann Arbor.

In addition, the city of Ypsilanti offers its residents a wide range of commerce, Including; specialty grocers, restaurants, and a variety of retail shops. This residential development site offers close proximity to I-94, Detroit Metro Airport, and Willow Run Airport.

LOCAL AMENITIES





B Lot lines for the Pines were plotted per found monumentation from "Whispering Meadows Subdivision No. 1" & "Whispering Meadows Subdivision No. 2"

Pence extends over the North line of Whispering Meadows No. 1 onto subject property by 0.8'±. See Detail A.

- 3) There was no observable evidence of cemeteries / burial grounds on the subject property.

- 6) No proposed changes in street right of way lines were made available to the surveyor. There is no evidence of recent street or sideralk construction or repairs observed in the process of conducting the field work.
- The location of surface improvements on this site, such as drives, walks and utilities, may be approximate or incomplete due to snow and loc conditions.

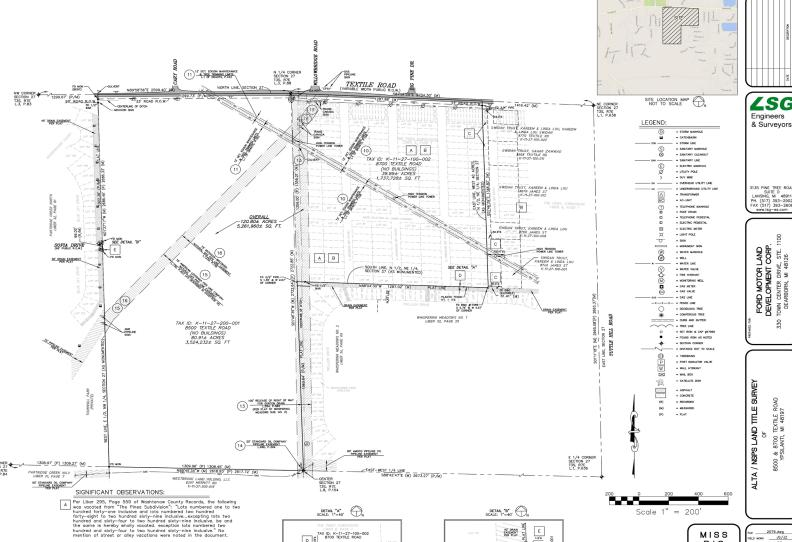
ALTA/NSPS LAND TITLE SURVEY CERTIFICATE:

To: Ford Motor Land Development Corporation, a Delaware corporation and Fidelity National Title Insurance Company:

This is to certify that this map or plat and the survey on which it is based were made in accordance with the 2016 Minimum Standard Detail Requirements for ALTA/RSPS Land Title Surveys, plantly established and adopted by ALTA and NSPS, and includes Items 1, 2, 3, 4, 6(a), 6(b), 7(a), 7(b)(1), 7(c), 8, 9, 10(c), 13, 14, 16 and 17 of table A thereof. The field work was completed on January 2, 15



W/S. Fuller B. Wendy S. Fuller



40° DRAN EASEMENT PER PLAT

SOFIA DRIVE

TEXTILE F MI 48197 8700 ANTI,

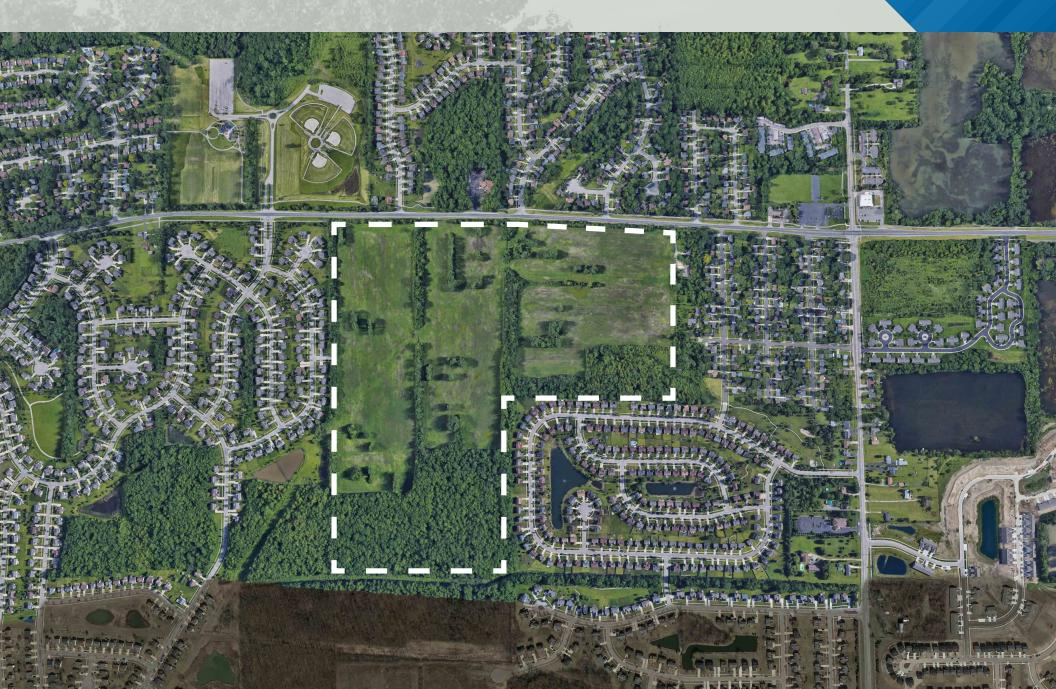
N/A

2076

DIG

(now what's below Call before you dig.

SITE AERIAL



DEMOGRAPHICS









53,646
HOUSEHOLDS WITHIN 5 MILES



\$91,719
5 MILE HOUSEHOLD INCOME



4.5 Miles to eastern michigan university



12 Miles

TO THE UNIVERSITY OF MICHIGAN

MARKET OVERVIEW

POPULATION	2 MILES	5 MILES	10 MILES
2028 Population – Five Year Projection	39,234	127,324	416,754
2020 Population Census	40,145	127,149	412,955
2020 – 2023 Annual Population Growth Rate	-0.30%	0.15%	0.21%
2023 – 2028 Annual Population Growth Rate	-0.26%	0.05%	0.20%
2023 Median Age	31.6	34.5	34.8
HOUSEHOLDS	2 MILES	5 MILES	10 MILES
2023 Household – Current Year Estimate	17,106	53,646	165,001
2028 Households – Five Year Projection	16,966	53,770	166,651
2020 Households - Census	17,240	53,390	162,889
2020 – 2023 Annual Household Growth Rate	-0.24%	0.10\$	0.40%
2023 – 2028 Annual Household Growth Rate	-0.16%	0.05%	0.20%
2023 Average Household Size	2.15	2.30	2.39
HOUSEHOLD INCOME	2 MILES	5 MILES	10 MILES
2023 Average Household Income	\$85,665	\$77,250	\$96,730
2023 Medium Household Income	\$70,953	\$59,578	\$70,662
Household Income < \$100,000	20.7%	30%	42.3%
Household Income > \$100,000	79.3%	70%	57.7%

HOUSING UNIT	Н	\bigcirc	U	S			IG	U		1	П	-5
--------------	---	------------	---	---	--	--	----	---	--	---	---	----

2 MILES

5 MILES

10 MILES

2023 Owner Occupied Household	7,868	29,644	102,294
2023 Owner Occupied Household	7,000	23,044	102,294
2023 Renter Occupied Household	9,238	24,002	62,707
Median Home Value	\$175,260	\$232,213	\$319,745
Median Year Built	1963	1976	1979

PLACE OF WORK

2 MILES

5 MILES

10 MILES

2023 Businesses	1,264	3,374	12,518
2023 Employees	15,517	51,067	250,757

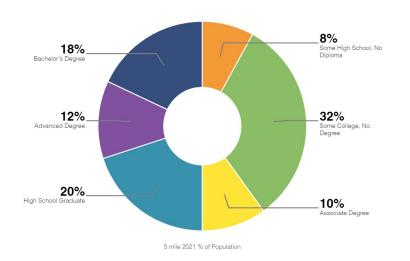
EDUCATION

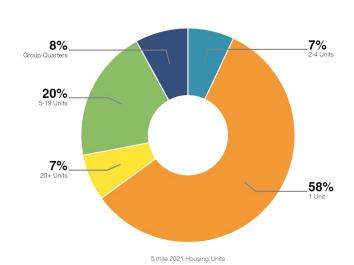
2 MILES

5 MILES

10 MILES

Bachelor's Degree or Higher	20.8%	25.2%	28.7%







© 2024 CBRE, Inc. All rights reserved. This information has been obtained from sources believed reliable, but has not been verified for accuracy or completeness. Any projections, opinions, or estimates are subject to uncertainty. The information may not represent the current or future performance of the property. You and your advisors should conduct a careful, independent investigation of the property and verify all information. Any reliance on this information is solely at your own risk. CBRE and the CBRE logo are service marks of CBRE, Inc. and/or its affiliated or related companies in the United States and other countries. All other marks displayed on this document are the property of their respective owners. Photos herein are the property of their respective owners and use of these images without the express written consent of the owner is prohibited. PMStudio_July2021