

ABOUT PROPERTY

- 1,904 SF | Available Immediately
- Conveniently located off W. Mercury Blvd.
- Exhaust hood
- Zoned C-2
- Great signage
- LEASE RATE: \$21.00 PSF | NNN



2024 DEMOGRAPHICS	1-Mile	3-Miles	5-Miles
Population	11,243	83,897	139,070
Average HH Income	\$72,290	\$83,200	\$84,623
Total Businesses	222	2,410	3,874
Total Employees	2,162	40,685	62,168

ADDITIONAL PROPERTY IMAGES | 26 W. Mercury Boulevard, Hampton, VA



















Bars and Pubs



Coffee Shops



Juice Bars



Doughnut Shops



Ice Cream Parlors



Pizza Restaurants



204Other Restaurants

83,897

35,537

2.27

36.1

\$83,200

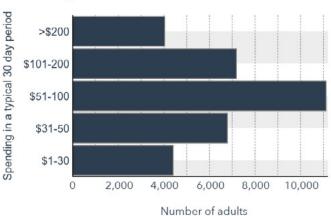
\$254,189

Population

Households

Avg Size Household Median Age Average HH IncomeMedian Home Valu

Family Restaurants Market Potential Annual Household Spending



2,410

Total Businesses

\$2,867

Meals at

Restaurants

\$540

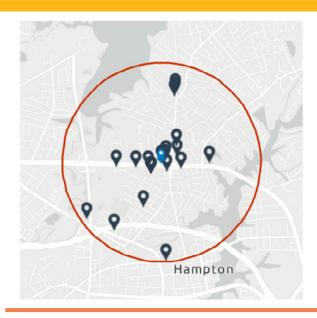
Food & Drink on Trips

Local Business Summary

40,685

Total Employees

AVERAGE ANNUAL SPEND PER HOUSEHOLD ON EATING OUT At-a-Glance



Average Annual Spend per Household on Eating Out

RING OF 1 MILE





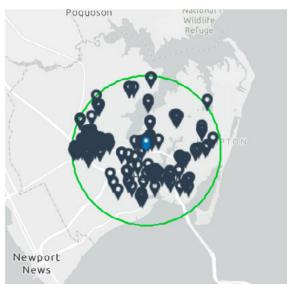


\$2,563

Food Away from Home \$2,853

Food Services & Drinking Places (NAICS 722) \$175

Alcoholic Beverages Away from Home



Average Annual Spend per Household on Eating Out

RING OF 3 MILES





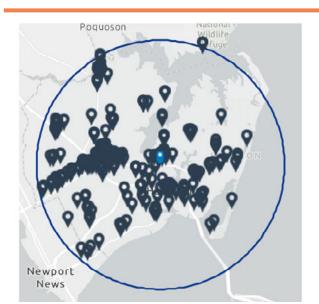


\$2,979

Food Away from Home \$3,298

Food Services & Drinking Places (NAICS 722) \$200

Alcoholic Beverages Away from Home



Average Annual Spend per Household on Eating Out

RING OF 5 MILES







\$2,996

Food Away from Home \$3,325

Food Services & Drinking Places (NAICS 722) \$199

Alcoholic Beverages Away from Home



AREA MAP | 26 W. Mercury Boulevard | Hampton, VA 23669

