

The Access - Retail Shop Space Near ASU

1811 E Apache Blvd | Tempe, AZ 85281


PRESENTED BY:

Bryan MortensenAssociate Broker / 602.621.3770 / bryanm@lraphx.comDon MortensenPrincipal, Broker / 602.451.3684 / don@lraphx.com



The Access - Retail Shop Space Near ASU

1811 E Apache Blvd | Tempe, AZ 85281



www.lrarealestate.com

 $/ \triangle$

BRYAN MORTENSEN Associate Broker C 602.621.3770 bryanm@lraphx.com

DON MORTENSEN Principal, Broker

Principal, Broker C 602.451.3684 don@lraphx.com



The Access - Retail Shop Space Near ASU

1811 E Apache Blvd | Tempe, AZ 85281



OFFERING SUMMARY

Lease Rate:	\$24.00 SF/yr (NNN)	
Total Available SF:	6,000 SF	
Available Contiguous SF:	1,200 - 4,800 SF	
Year Built:	2009	
Zoning:	MU-4	

PROPERTY OVERVIEW

Incredible opportunity to open a retail location along the light rail (across the street from the McClintock/Apache station), on the bottom floor of a 408-unit apartment complex, 1 MILE FROM ASU. Property has 4 suites available ranging from 1,200 SF - 2,600 SF (4,800 SF Contiguous) with excellent frontage along Apache Blvd and McClintock Rd. Plenty of FREE parking on site with ease of access from the parking garage. Clients will not have to pay to park nor have trouble finding your suite.

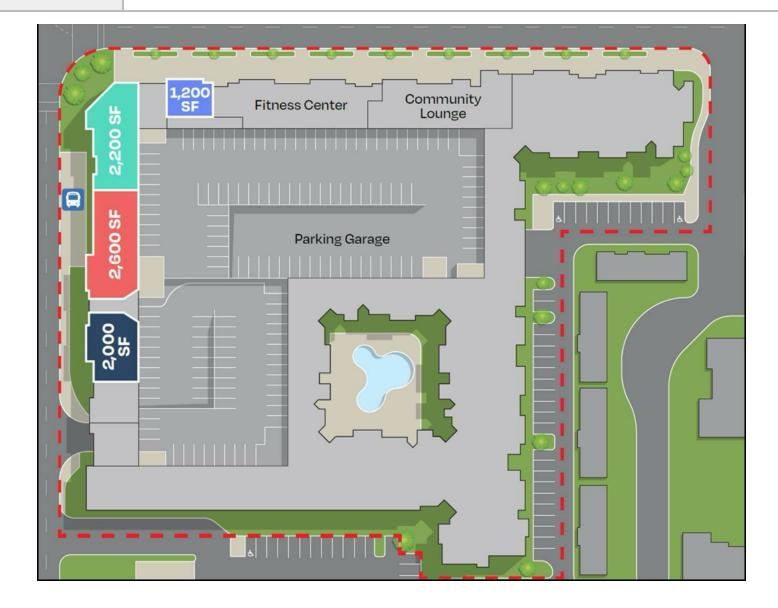
www.lrarealestate.com

BRYAN MORTENSEN Associate Broker C 602.621.3770 bryanm@lraphx.com DON MORTENSEN Principal, Broker C 602.451.3684 don@lraphx.com



The Access - Retail Shop Space Near ASU

1811 E Apache Blvd | Tempe, AZ 85281



www.lrarealestate.com


BRYAN MORTENSEN Associate Broker C 602.621.3770 bryanm@lraphx.com

DON MORTENSEN Principal, Broker C 602.451.3684 don@lraphx.com



The Access - Retail Shop Space Near ASU

1811 E Apache Blvd | Tempe, AZ 85281



BRYAN MORTENSEN Associate Broker C 602.621.3770 bryanm@Iraphx.com

www.lrarealestate.com

 $\langle \triangle \rangle$

DON MORTENSEN Principal, Broker C 602.451.3684 don@lraphx.com



The Access - Retail Shop Space Near ASU

1811 E Apache Blvd | Tempe, AZ 85281



BRYAN MORTENSEN Associate Broker C 602.621.3770 bryanm@lraphx.com

DON MORTENSEN Principal, Broker

Principal, Broker C 602.451.3684 don@lraphx.com



www.lrarealestate.com

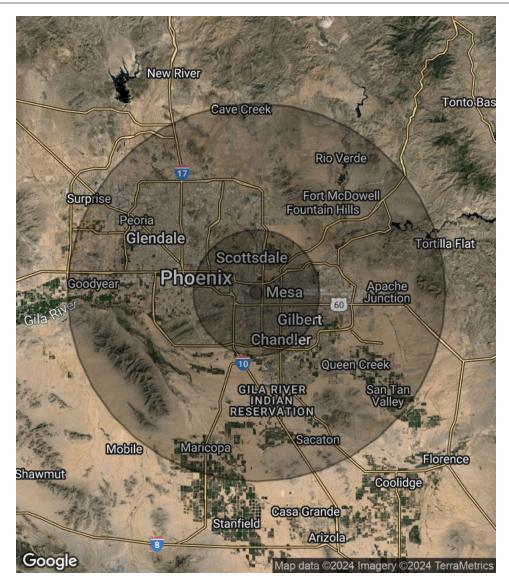


The Access - Retail Shop Space Near ASU

1811 E Apache Blvd | Tempe, AZ 85281

POPULATION	1 MILE	10 MILES	30 MILES
Total Population	29,653	1,178,896	4,261,490
Average Age	26.6	35.3	37.6
Average Age (Male)	25.6	34.5	36.8
Average Age (Female)	27.5	36.3	38.5
HOUSEHOLDS & INCOME	1 MILE	10 MILES	30 MILES
HOUSEHOLDS & INCOME Total Households	1 MILE 14,228	10 MILES 493,822	30 MILES 1,710,886
Total Households	14,228	493,822	1,710,886

* Demographic data derived from 2020 ACS - US Census



www.lrarealestate.com

BRYAN MORTENSEN Associate Broker C 602.621.3770

bryanm@lraphx.com

DON MORTENSEN

Principal, Broker C 602.451.3684 don@lraphx.com

