



1.8 MILES | 5 MINS

Burger King Church's Chicken Kuomi Japanese Food Lion Subway

U.S. Postal Service



2.0 MILES | 5 MINS

Chick-fil-A Chipotle Mexican Grill Freddy's Frozen Custard & Steakburgers Goodberry's Frozen Custard Lowe's Home Improvement Panera Bread Zaxby's



2.0 MILES | 5 MINS

CVS Pharmacy Dunkin' Donuts Five Guys Marco's Pizza PNC Bank

Captain D's



2.4 MILES | 6 MINS

Cook Out Firehouse Subs Hardee's Jersey Mike's Subs KFC McDonald's

Pizza Inn Starbucks Coffee Wendy's



3.3 MILES | 8 MINS

Costco



OVER 1MSF

INDUSTRIAL / FLEX / **GMP / LIFE SCIENCE**

±394,800 SF available in Phase I Spaces available from 4,800 SF+

PHASE I

Building	SF
D - 1613	103,200
E - 1601	74,400
F - 1607	192,000
G - 1507	25,200

PHASE II

Building	SF
C - 1539	100,100
H - 1225	100,450

PHASE III

Building	SF	
Α	255,000	
В	28,000	
I	240,000	Alternate Plan
J	192,000	I 385,560



ENJOY THE OUTDOORS

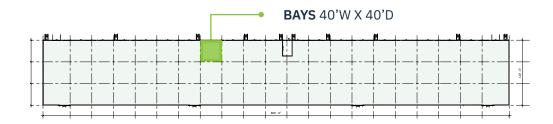
WELLNESS AT WORK, NATURALLY.



PHASE I BUILDING D 1613 HAMLIN ROAD

103,200 SF

FLOOR PLAN



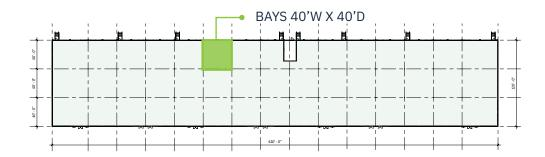
Building Size	103,200 SF
Dimensions	120' deep x 860'
Date Available	Q4 2024
Column Spacing	40' x 40'
Dock Doors	up to 44 9'x10' dock high (21) / up to 8 14'x16' OH (2)
Lighting	Lease lighting - single fixture per bay
Clear Height	24' clear
Electrical	2,000 AMP service

Associate Parking	195 spaces / 1.8 per 1K SF
Sprinkler System	ESFR
Exterior Wall Material	Tilt Up Concrete Walls
Roofing	60 mil over 5" rigid insulation
Floor/Slab	6" concrete
Truck Court Depth	120'
Zoning	IL - City of Durham

PHASE I BUILDING E 1601 HAMLIN ROAD

74,400 SF

FLOOR PLAN



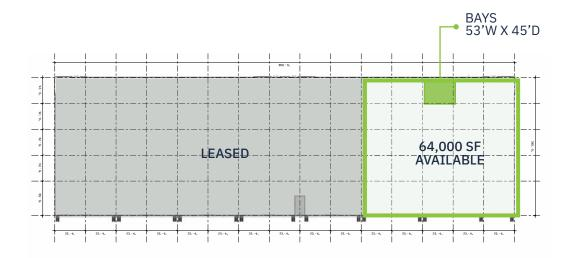
Building Size	74,400 SF
Dimensions	120' deep x 620'
Date Available	Q4 2024
Column Spacing	40' x 40'
Dock Doors	up to 33 9'x10' dock high (15) / up to 6 14'x16' OH (4)
Lighting	Lease lighting - single fixture per bay
Clear Height	24' clear
Electrical	2,000 AMP service

Associate Parking	154 spaces / 2.0 per 1K SF
Sprinkler System	ESFR
Exterior Wall Material	Tilt Up Concrete Walls
Roofing	60 mil over 5" rigid insulation
Floor/Slab	6" concrete
Truck Court Depth	175' shared
Zoning	IL - City of Durham

PHASE I BUILDING F 1607 HAMLIN ROAD

64,000 SF AVAILABLE

FLOOR PLAN



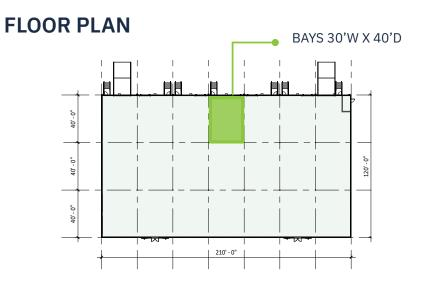


Building Size	192,000 SF
Dimensions	240' deep x 800'
Date Available	Q4 2024
Column Spacing	53' x 45' w/ 60' x 53' speed bay
Dock Doors	up to 43 9'x10' dock high (15) / up to 2 14'x16' OH (2)
Lighting	Lease lighting - single fixture per bay
Clear Height	32' clear
Electrical	3,000 AMP service

Space Available	64,000 SF
Associate Parking	257 spaces / 1.3 per 1K SF
Sprinkler System	ESFR
Exterior Wall Material	Tilt Up Concrete Walls
Roofing	60 mil over 5" rigid insulation
Floor/Slab	7" concrete
Truck Court Depth	175' shared

PHASE I BUILDING G 1507 HAMLIN ROAD

25,200 SF

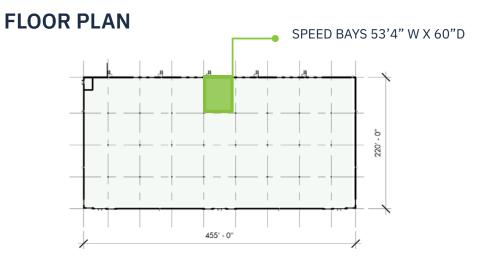


Building Size	25,200 SF
Dimensions	120' deep x 210'
Date Available	Q1 2025
Column Spacing	30' x 40'
Dock Doors	9 9'x10' dock high (9) / 2 14'x16' OH (2)
Lighting	Lease lighting - single fixture per bay
Clear Height	24' clear
Electrical	800 AMP service

Associate Parking	46 spaces / 2.0 per 1K SF
Sprinkler System	ESFR
Exterior Wall Material	Tilt Up Concrete Walls
Roofing	60 mil over 5" rigid insulation
Floor/Slab	6" concrete
Truck Court Depth	120'
Zoning	IL - City of Durham

PHASE II BUILDING C 1539 HAMLIN ROAD

100,100 SF

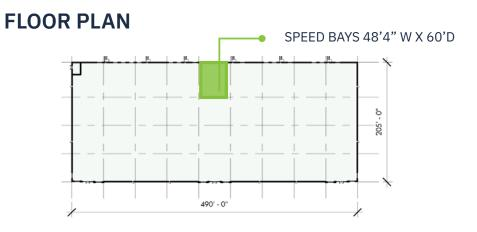


Building Size	100,100 SF
Dimensions	220' deep x 455' wide
Date Available	Q3 2025
Column Spacing	53' - 4" x 53' - 4"
Dock Doors	(14) 9'x10' Dock Doors (9) 9'x10' Dock Knock outs (4) 14'x12' Drive-in Knock outs
Lighting	Lease lighting - single fixture per bay
Clear Height	32' clear
Electrical	2,000 AMP

Associate Parking	125 parking spaces
Sprinkler System	ESFR
Exterior Wall Material	Tilt Up Concrete Walls
Roofing	45 mil over 3.5" rigid insulation
Floor/Slab	7" concrete
Truck Court Depth	120'
Zoning	IL - City of Durham

PHASE II BUILDING H 1225 HAMLIN ROAD

100,450 SF





Building Size	100,450 SF
Dimensions	205' deep x 490' wide
Date Available	Q3 2025
Column Spacing	48' - 4" x 54' - 6"
Dock Doors	(17) 9'x10' Dock Doors (8) 9'x10' Dock Knock outs (5) 14'x12' Drive-in Knock outs
Lighting	Lease lighting - single fixture per bay
Clear Height	32' clear
Electrical	2,000 AMP

Associate Parking	86 Parking Spaces
Sprinkler System	ESFR
Exterior Wall Material	Tilt Up Concrete Walls
Roofing	45 mil over 3.5" rigid insulation
Floor/Slab	7" concrete
Truck Court Depth	120'
Zoning	IL - City of Durham

CONTACT

LARRY LAKINS, SIOR

Executive Vice President

+1 919 815 5327

larry.lakins@colliers.com

ANDREW YOUNG

Senior Vice President

+1 919 880 6194

andrew.young@colliers.com

HUNTER WILLARD, SIOR

Executive Vice President

+1 919 264 0304

hunter.willard@colliers.com

SHIELDS BENNETT

Associate

+1 919 538 5707

shields.bennett@colliers.com

Colliers Raleigh

4208 Six Forks Road, Suite 800 Raleigh, NC 27609 colliers.com/raleigh



