

# 3425 S EMERSON AVE 3425 S Emerson Avenue, Beech Grove, IN 46107









#### **ABOUT THE PROPERTY**

- 0.52 ac corner lot
- Great location + exposure
- Road Frontage:
  - 195' S Emerson Ave
  - 210' Churchman Ave

#### **OUR PROPERTY FEATURES**

- Parcel Alt ID: 49-10-27-100-038.000-302
- Convenient access to property
- Zoning: I-4
  - o Permitted Uses: Greenway, Park, Vocational, Public Safety, Agricultural Use, Commercial/Heavy Equipment, Manufacturing, Automobile
  - o Accessory Uses: Daycare/Nursery, Medical/Dental, Hair Salon, Eating Establishment, Light Retail



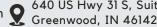
nformation contained herein has been obtained from sources deemed reliable but is not guaranteed and is subject to change without notice













### 3425 S EMERSON AVE 3425 S Emerson Avenue, Beech Grove, IN 46107









### **OFFERING SUMMARY:**

\$ 425,000 Price:

0.52 + / - acresLot Size:

Zoning:



formation contained herein has been obtained from sources deemed reliable but is not guaranteed and is subject to change without notice





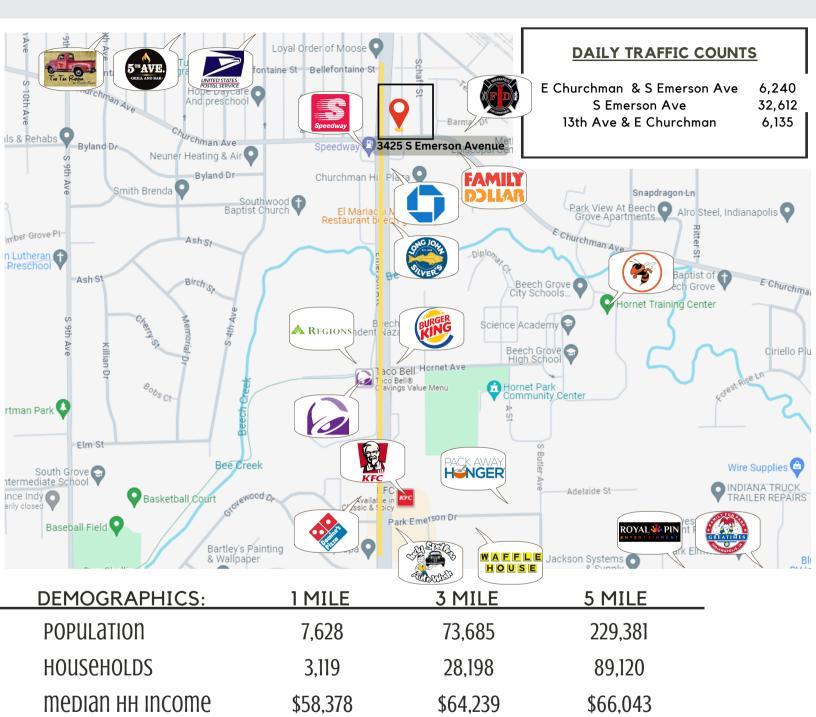








## 3425 S EMERSON AVE 3425 S Emerson Avenue, Beech Grove, IN 46107



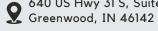


average age

ormation contained herein has been obtained from sources deemed reliable but is not guaranteed and is subject to change without notice







35.5

35.8

34.9