

695 Johnnie Dodds Blvd

Mount Pleasant, South Carolina 29464

Property Description

Situated along the bustling stretch of Johnnie Dodds Blvd just off the intersection of S. Shelmore Blvd, this center consists of $\pm 11,180$ SF of retail space with tenants including Orange Theory Fitness, Charleston Orthodontics, and PetMedic Urgent Care. This last available suite (102) is ± 1.407 SF and was previously a Clean Juice/Cravewell Cafe. The center has ample onsite parking and great visibility.

Property Highlights

- ±1.407 SF suite for lease in the heart of Mt. Pleasant
- Ideal for food/beverage type of business (existing grease trap)
- · Zoned: AB (Area Business) in the Town of Mt. Pleasant
- TMS #: 517-04-00-358
- Estimated NNN expenses are \$13.12/SF
- LEASE RATE: \$35/SF, NNN



For more information

Christi Copenhaver

843 513 0595 ccopenhaver@naicharleston.com

Thomas M. Boulware, SIOR, CCIM 843 270 9124


tboulware@naicharleston.com









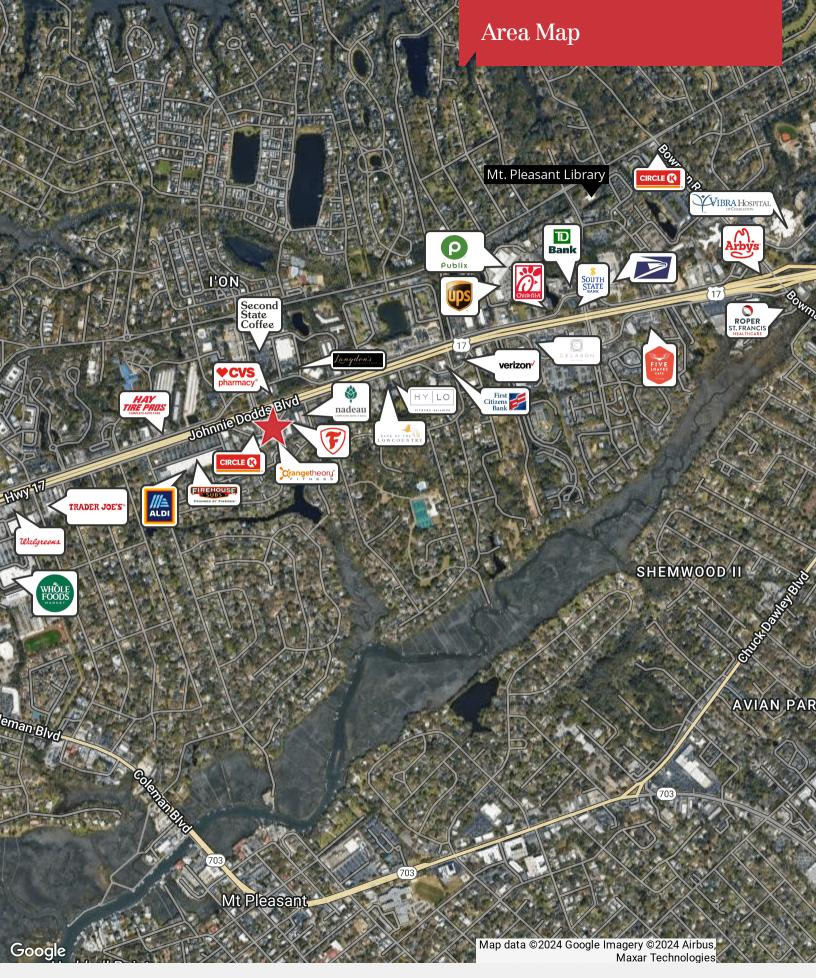




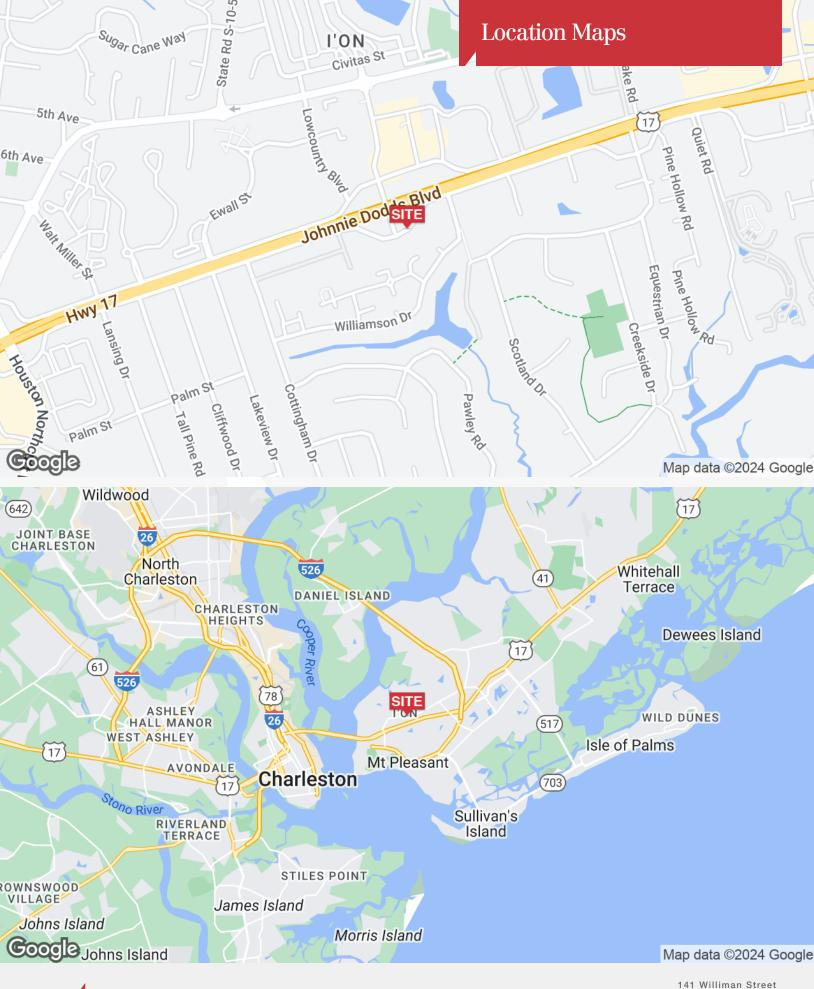




141 Williman Street Charleston, SC 29403 843 720 4944 tel









Demographics



695 Johnnie Dodds Blvd, Mount Pleasant, South Carolina, 695 Johnnie Dodds Blvd, Mount Pleasant, South Carolina, 29464 Drive time: 5, 10, 15 minute radii Prepared by Esri Latitude: 32.80731 Longitude: -79.87781

| | 5 minutes | 10 minutes | 15 minutes |
|-------------------------------|-----------|------------|-------------|
| Census 2020 Summary | 5 milates | 10 minutes | 15 millates |
| Population | 5,721 | 33,133 | 90,902 |
| Households | 2,811 | 15,071 | 39,326 |
| Average Household Size | 1.95 | 2.14 | 2.20 |
| 2023 Summary | | | |
| Population | 5,792 | 36,564 | 96,133 |
| Households | 2,847 | 16,538 | 41,924 |
| Families | 1,164 | 8,394 | 20,800 |
| Average Household Size | 1.95 | 2.16 | 2.19 |
| Owner Occupied Housing Units | 1,398 | 8,395 | 22,538 |
| Renter Occupied Housing Units | 1,449 | 8,143 | 19,386 |
| Median Age | 43.5 | 41.2 | 38.0 |
| Median Household Income | \$104,698 | \$83,494 | \$80,708 |
| Average Household Income | \$151,020 | \$123,460 | \$119,892 |
| 2028 Summary | | | |
| Population | 5,882 | 39,053 | 101,283 |
| Households | 2,914 | 17,882 | 44,712 |
| Families | 1,183 | 9,046 | 22,039 |
| Average Household Size | 1.94 | 2.14 | 2.17 |
| Owner Occupied Housing Units | 1,473 | 8,834 | 23,747 |
| Renter Occupied Housing Units | 1,441 | 9,049 | 20,965 |
| Median Age | 44.9 | 42.4 | 39.2 |
| Median Household Income | \$113,241 | \$93,369 | \$89,537 |
| Average Household Income | \$166,672 | \$135,941 | \$133,043 |
| Trends: 2023-2028 Annual Rate | | | |
| Population | 0.31% | 1.33% | 1.05% |
| Households | 0.47% | 1.57% | 1.30% |
| Families | 0.32% | 1.51% | 1.16% |
| Owner Households | 1.05% | 1.02% | 1.05% |
| Median Household Income | 1.58% | 2.26% | 2.10% |

