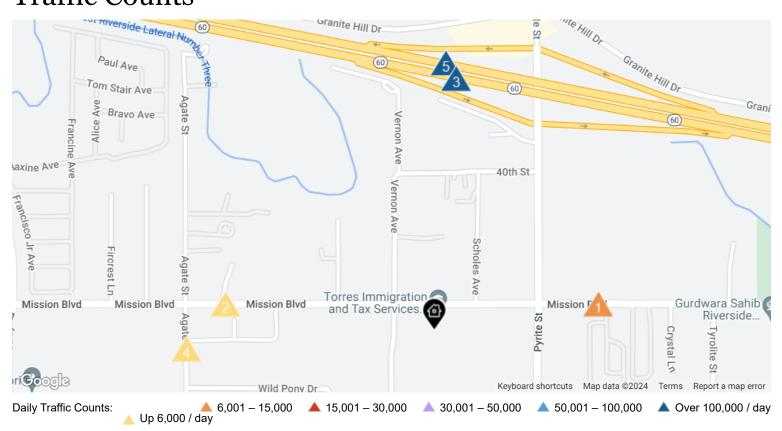


#### **Traffic Counts**





#### 11,508

2023 Est. daily traffic counts

Street: Mission Blvd Cross: Pyrite St Cross Dir: W Dist: 0.09 miles

Historical counts										
Year		Count	Type							
2009	<b>A</b>	10,205	ADT							
2007	_	12,862								
2001	_	9,882	ADT							
1999	_	8,957	ADT							
1998	•	8,239	ADT							



# 3,907

2023 Est. daily traffic counts

Street: Mission Blvd
Cross: Agate St
Cross Dir: W
Dist: 0.06 miles

Historical counts


•																																	
1		E	)	ć	3	ľ	,									(	C		C	)	l	Į	r	ľ	t		1	1	У		0	6	9
2	2	C	)	(	)	ç	)											3	3	, 8	8	8	3	ę	)		4	Δ	١	C	)	7	Γ
								٠																									
										1					,	,																	
										1																							



# 168,367

2023 Est. daily traffic counts

Street: 60 Cross: Pyrite St Cross Dir: E Dist: 0.11 miles






#### 966

2023 Est. daily traffic counts

Street: Agate St Cross: Wild Pony Dr Cross Dir: S Dist: 0.05 miles





# 167,347

2023 Est. daily traffic counts

Street: 60
Cross: Pomona Fwy
Cross Dir: E
Dist: 0.13 miles

2040		164 000									
Year		Count	Ty								
Historical counts											

2016 A 104,000 AAD1

NOTE: Daily Traffic Counts are a mixture of actual and Estimates (\*)



