3150 W LINCOLN AVE, SUITE 124 ANAHEIM, CA 92801

3150 W LINCOLN AVE, SUITE 124

±2,400 SF Retail Space Located in Anaheim West Plaza

Join Anaheim West Plaza tenants: Subway, YourDentist, Mon Amour Banquet, Aqua-Tots Swim School, and Panaderia

McDonalds and Del Taco across the street


Access from W Lincoln Ave and S Western Ave

Close to Cypress College, Knott's Berry Farm, Beach Blvd, schools, neighborhoods, and parks









JIMMY KIM

949.557.5037 | jimmy.kim@kidder.com

LIC N° 01992028

KIDDER.COM


This information supplied herein is from sources we deem reliable. It is provided without any representation, warranty, or guarantee, expressed or implied as to its accuracy. Prospective Buyer or Tenant should conduct an independent investigation and verification of all matters deemed to be material, including, but not limited to, statements of income and expenses. Consult your attorney, accountant, or other professional advisor. All Kidder Mathews designs are the sole property of Kidder Mathews. Branded materials and layouts are not authorized for use by any other firm or person.















JIMMY KIM Senior Vice President 949.557.5037 jimmy.kim@kidder.com LIC N° 01992028

KIDDER.COM

This information supplied herein is from sources we deem reliable. It is provided without any representation, warranty, or guarantee, expressed or implied as to its accuracy. Prospective Buyer or Tenant should conduct an independent investigation and verification of all matters deemed to be material, including, but not limited to, statements of income and expenses. Consult your attorney, accountant, or other professional advisor.













JIMMY KIM Senior Vice President 949.557.5037 jimmy.kim@kidder.com LIC N° 01992028

KIDDER.COM





DEMOGRAPHICS

POPULATION				INCOME			
	1 Mile	3 Miles	5 Miles		1 Mile	3 Miles	5 Miles
2024 ESTIMATED	37,472	263,407	653,210	2024 AVERAGE HH INCOME	\$105,175	\$126,427	\$129,947
2029 PROJECTED	35,710	256,306	637,024	2029 PROJECTED AVG HH INCOME	\$110,377	\$133,321	\$136,294
2020 CENSUS	38,160	268,735	668,276	ANNUAL CHANGE 2024 - 2029	1.0%	1.1%	1.0%
PROJECTED GROWTH 2024 - 2029	-0.9%	-0.5%	-0.5%	EMPLOYMENT			
MEDIAN AGE & GENDER					1 Mile	3 Miles	5 Miles
	1 Mile	3 Miles	5 Miles	TOTAL BUSINESSES	774	9,037	24,662
MEDIAN AGE	37.9	37.2	38.3	TOTAL EMPLOYEES	5,449	85,715	225,204
% FEMALE	49.9%	50.4%	50.5%	WHITE COLLAR WORKERS	9,989	76,495	196,299
% MALE	50.1%	49.6%	49.5%	BLUE COLLAR WORKERS	7,658	55,402	130,902
HOUSEHOLDS				EDUCATION			
	1 Mile	3 Miles	5 Miles		1 Mile	3 Miles	5 Miles
2024 ESTIMATED	11,809	80,152	202,152	SOME HIGH SCHOOL	8.7%	8.3%	7.7%
2028 PROJECTED	11,353	78,888	199,387	HIGH SCHOOL GRADUATE	25.6%	23.0%	21.9%
2020 CENSUS	11,932	80,362	202,687	SOME COLLEGE	21.1%	20.2%	19.2%
PROJECTED GROWTH 2024 - 2029	-0.8%	-0.3%	-0.3%	ASSOCIATE DEGREE ONLY	7.2%	7.3%	7.7%
OWNER-OCCUPIED	38.4%	49.7%	52.9%	BACHELOR DEGREE ONLY	19.9%	21.5%	22.5%
RENTER-OCCUPIED	61.6%	50.3%	47.1%	GRADUATE DEGREE	6.5%	8.7%	10.3%

Data Source: Regis Online, ©2024, Sites USA, Chandler, Arizona, 480-491-1112 Demographic Source: Applied Geographic Solutions 5/2024, TIGER Geography - RFULL9

KIDDER.COM



