
# INDUSTRIAL PROPERTY FOR SALE OR LEASE

# 13340 MID ATLANTIC BLVD Laurel, MD 20708







## 13340 MID ATLANTIC BLVD

Laurel, MD 20708

#### PROPERTY HIGHLIGHTS

- Total of 21,953± SF available
- Includes 8,000± SF of office, split on first floor and mezzanine
- 24' clear ceiling height
- 200' x 98' dimensions
- 41 parking spaces
- · Fenced outdoor storage area
- Two docks (9' x 10')
- One drive-in (12' x 14' oversized)
- 231C sprinkler system
- Excellent access to the Capital Beltway (I-495/I-95), the BW Parkway (Route 295), the Intercounty Connector (ICC 200) and Route 1
- · Near many amenities, including restaurants, shopping, professional services, gas stations, and more

#### PETER BURLEIGH

301.918.2913 pburleigh@naimichael.com

#### **BRADY THOMPSON**

301.918.2912 bthompson@naimichael.com


#### LANCE SCHWARZ

301.918.2938 lschwarz@naimichael.com












PETER BURLEIGH 301.918.2913 | pburleigh@naimichael.com

**BRADY THOMPSON** 301.918.2912 | bthompson@naimichael.com

LANCE SCHWARZ 301.918.2938 | Ischwarz@naimichael.com









PETER BURLEIGH

301.918.2913 | pburleigh@naimichael.com

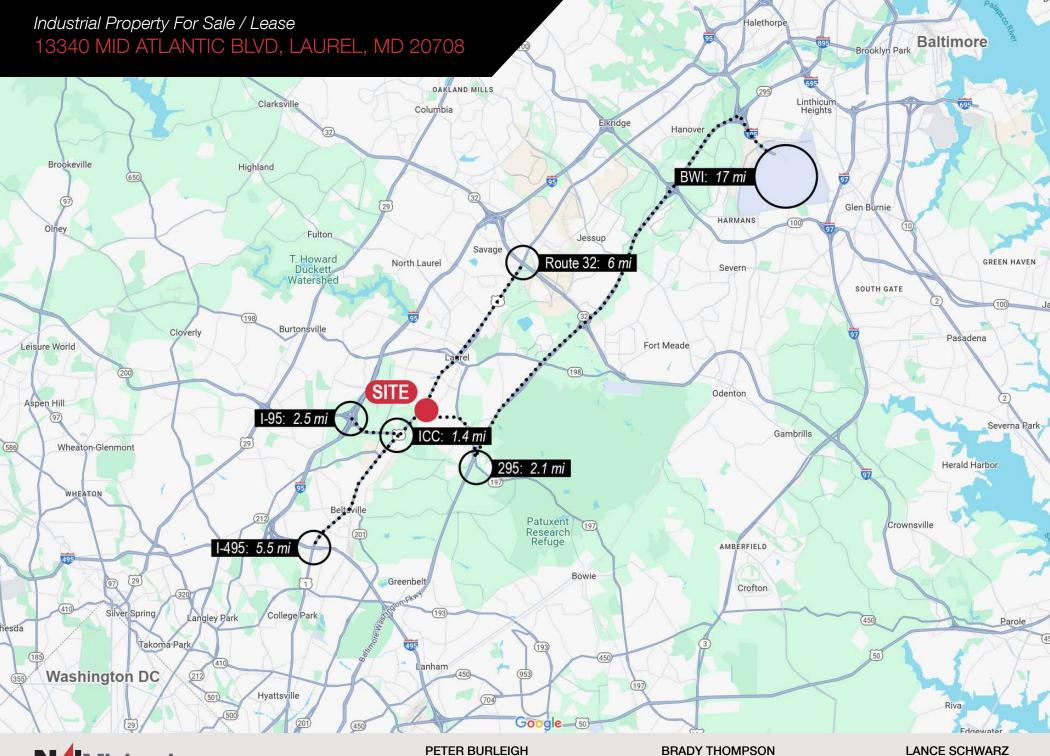
**BRADY THOMPSON** 

301.918.2912 | bthompson@naimichael.com

LANCE SCHWARZ 301.918.2938 | Ischwarz@naimichael.com







## INDUSTRIAL PROPERTY FOR SALE OR LEASE

### 13340 MID ATLANTIC BLVD, Laurel, MD 20708

#### PETER BURLEIGH

301.918.2913 | pburleigh@naimichael.com

#### BRADY THOMPSON

301.918.2912 | bthompson@naimichael.com

#### LANCE SCHWARZ

301.918.2938 | Ischwarz@naimichael.com





The information contained herein has been given to us by the owner of the property or other sources we deem reliable. We have no reason to doubt its accuracy, but we do not guarantee it. Floor plans, site plans and other graphic representations of this property have been reduced and reproduced, and are not necessarily to scale. All information should be verified prior to purchase or lease.