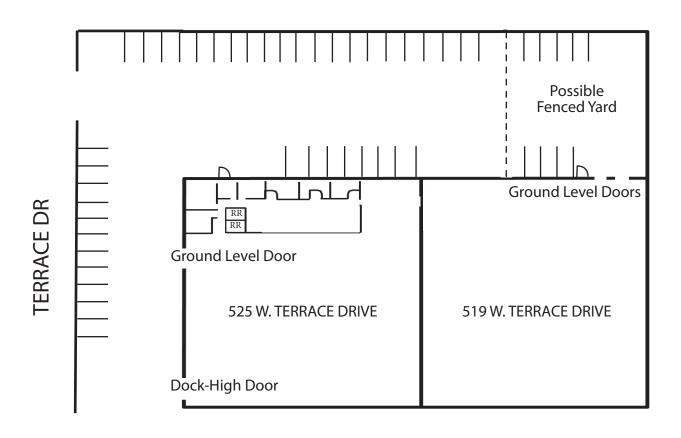


±24,948 SF DIVISIBLE INDUSTRIAL BUILDING AVAILABLE FOR SALE





SITE PLAN



BUILDING HIGHLIGHTS

519 W. Terrace Drive

- ±12,474 SF
- Ground Level Loading
- Possible Fenced Yard

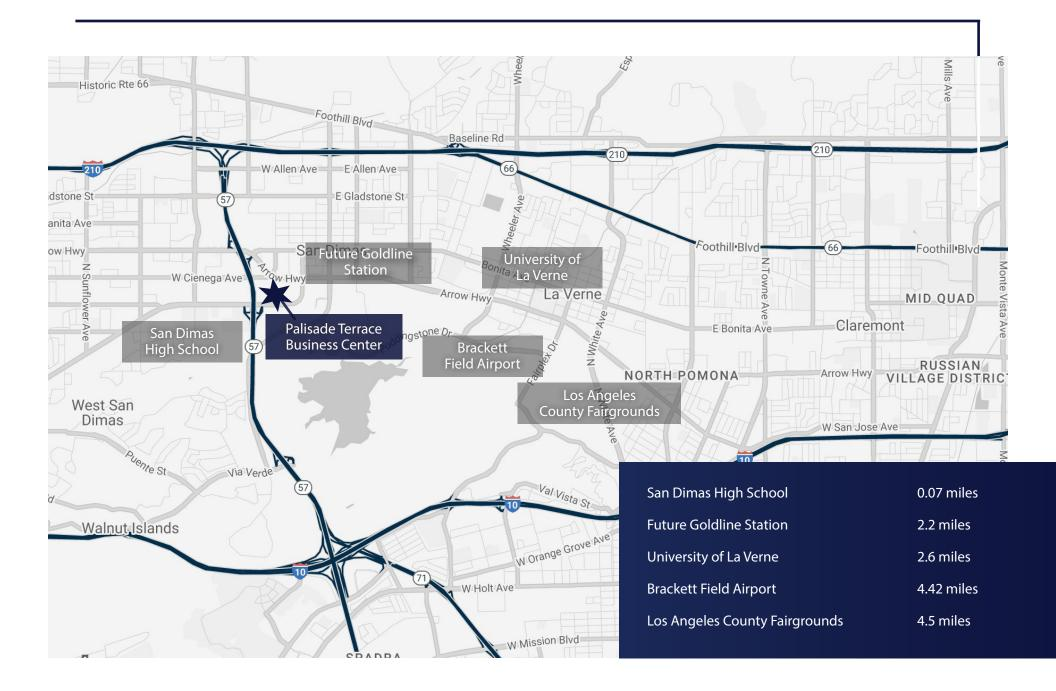
525 W. Terrace Drive

- ±12,474 SF
- ±1,850 SF Office Space
- Ground Level and Dock-High Loading

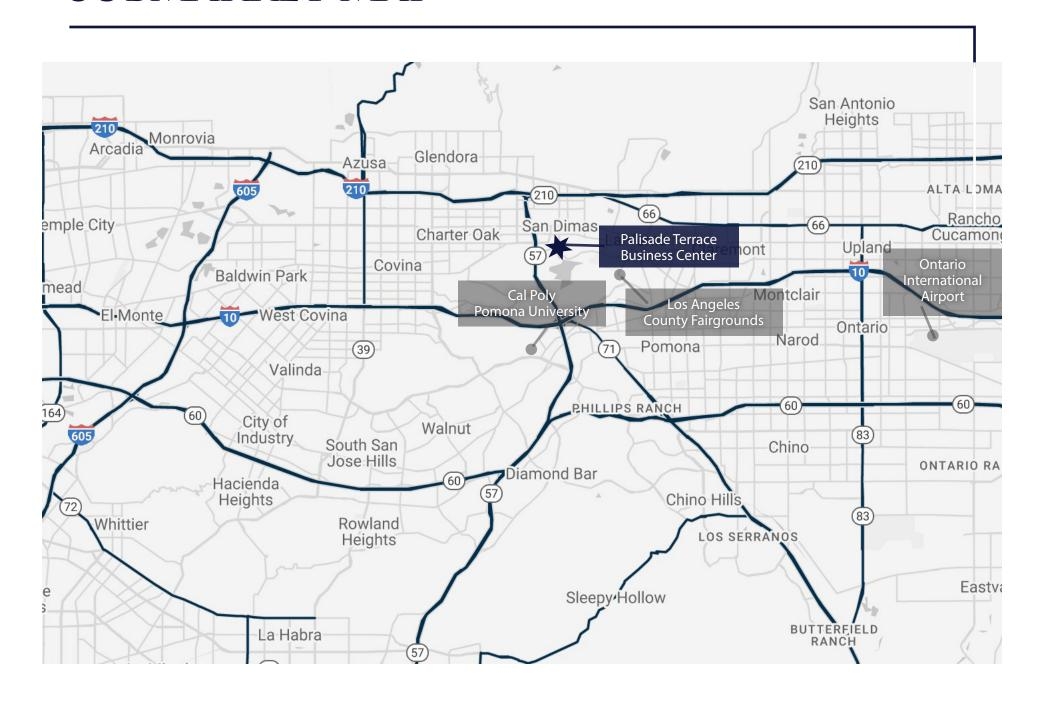
519 W. Terrace Drive & 525 W. Terrace Drive

- ± 24,948 SF
- 18' Clear Height
- Ample Parking
- Immediate Access to 57, 210, 10, and 71 Freeways

LOCATION MAP



SUBMARKET MAP



SITE PHOTOS













CONTACTS

TODD LAUNCHBAUGH
SENIOR VICE PRESIDENT/PRINCIPAL
Lic: 01059250
(909) 373-2911
tlaunchbaugh@lee-assoc.com

JUSTIN LEEWOOD SENIOR VICE PRESIDENT/PRINCIPAL Lic: 01837452 (909) 373-2989 jleewood@lee-assoc.com



