

CLASS A INDUSTRIAL & MANUFACTURING AVAILABLE

Triangle Innovation Point

25 MEGAWATTS OF POWER NOW UP TO 2 MILLION SF AVAILABLE





Triangle Innovation Point

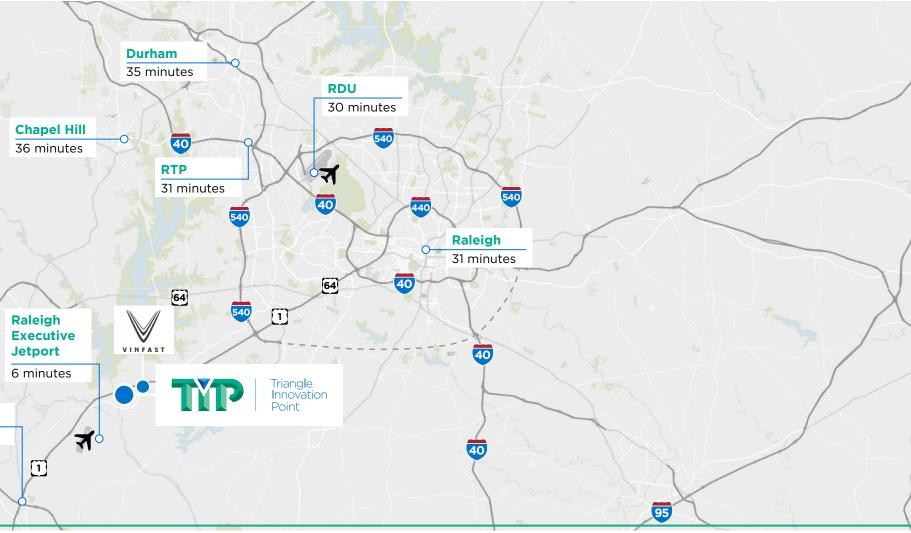
CHATHAM COUNTY, NC

Triangle Innovation Point provides a one-of-a-kind opportunity to tap into the thriving Raleigh-Durham economy, a hotbed of innovation for biotech and life science companies, with an unrivaled speed to development. The Triangle region has thrived over the past decades anchored by its three Tier One Research Universities, dynamic Research Triangle Park, and superb workforce and quality of life. TIP is ideally located to capitalize on the continuing growth of the area while benefiting from the synergies of the RTP region.

- 450 ACRE LIFE SCIENCE, ADVANCED MANUFACTURING & INDUSTRIAL PARK
- LESS THAN 30 MINUTES TO THE HEART OF RESEARCH TRIANGLE PARK (RTP)
- BUILDING LAYOUTS FROM 35,000
 SF 1,000,000 SF+
- 10 MINUTES TO I-540 LOOP
- ACCESS TO A LABOR FORCE OF MORE THAN 1.5M
- 20 COLLEGES & UNIVERSITIES
 WITHIN 60 MILES, PRODUCING
 44,000+ GRADUATES ANNUALLY



Wolfspeed.



- ZONING: IND-H HEAVY INDUSTRIAL DISTRICT
- BUILDING LAYOUTS 35,000 SF 1,000,000 SF+
- FLEXIBLE LOT SIZES (10 ACRES TO 450 ACRES)
- 30 MINUTES TO RTP AND RDU
- UTILITIES IN PLACE

- EXISTING RAIL SPUR WITH RAIL ACCESS FROM CSX
- LOCATED NEAR FULLY CONTROLLED 4-LANE HIGHWAY (U.S. 1)
- APPROXIMATELY 10 MINUTES AWAY FROM THE I-540 LOOP

EXAMPLE BUILDING SPECS

- +/- 117,133 WAREHOUSE (SHELL CONDITION)
- 100,000 +/- SF EXPANSION PAD
- FIRST BAY ENGINEERED TO ACCOMMODATE
 MEZZANINE OFFICE & STORAGE
- COLUMN SPACING: 50' X 54'
- CLEAR HEIGHT: 26' 34'
- 13 DOCK HIGH 10' X 9' (EXPANDABLE TO 22)
- 1 DRIVE-IN 14' X 12'
- FLOOR THICKNESS: 6 INCHES
- DESIGNED FOR SPRINKLER SYSTEM: ESFR
- EXTERIOR MATERIAL: CONCRETE TILT
- INTERIOR MATERIAL: STEEL FRAME
- 17 PAVED PARKING SPACES (EXPANDABLE)



CONSTRUCTION TIMELINE

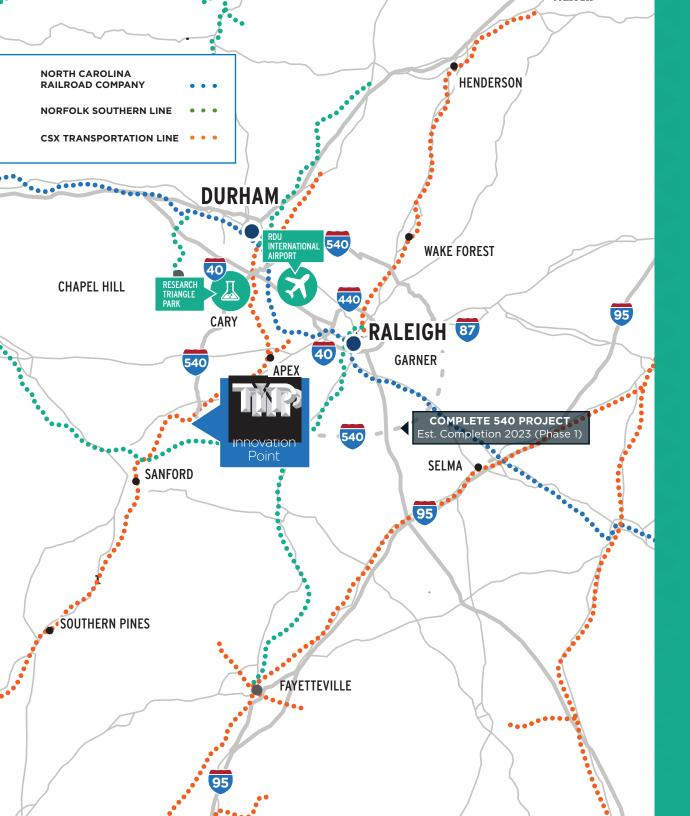


PERMITTING + DESIGN 1-3 MONTHS

1-3	CONSTRU MONTHS			UREME	NT						
				2 MON	DRK/INFI THS		JCTURE				
						VERT 5 MO	TICAL CO NTHS				
SHELL COMPLETION IN 9-11 MONTHS FULL UPFITS IN 13-15 MONTHS			ONTHS				7 🔺	BUILDING UPFIT 2 MONTHS			
									INSPE 2 MO	CH LIST ECTION NTHS	
	Permit Approval Completed				Vertical Construction			Building Upfit	INSPE 2 MO	ECTION NTHS	Substantia
lotice to roceed	Approval		Procurement + Earthwork					Building Upfit	INSPE 2 MO	ECTION NTHS	

*This is an estimated timeline based on our prior experience with similar projects.

Building Structures. Building Relationships. | sametcorp.com



ACCESS

HIGHWAYS/INTERSTATES

Triangle Innovation Point can be easily accessed by multiple existing highway interchanges on US Highway 1. Additionally, the site is 13 miles from NC 540, (Raleigh's outer loop) and less than 25 miles from I-40 and I-440.

RAIL ACCESS

A CSX rail line runs along the northern edge of the property, and existing Norfolk Southern and CSX rail lines intersect just southeast of the site.

AIR ACCESS

Raleigh-Durham International Airport is 30 minutes northeast of the site and continues to grow with the market. Additionally, just seven miles from Triangle Innovation Point is the Raleigh Executive Jetport.

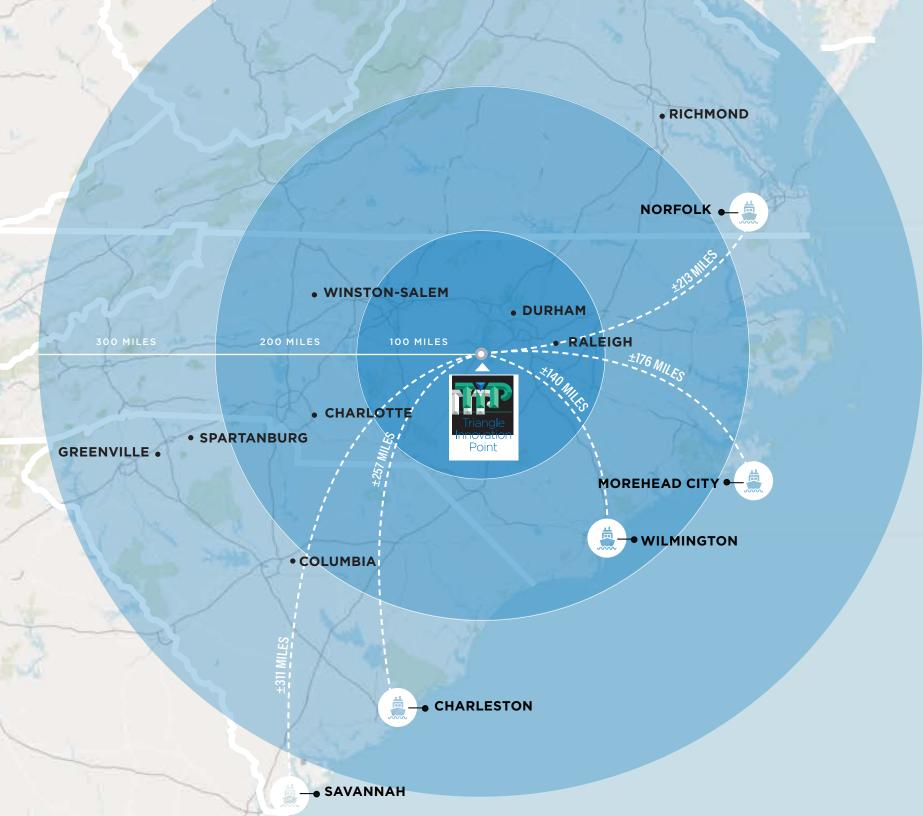
PORT ACCESS

Triangle Innovation Point is ideally located to utilize five East Coast deep water ports. All five ports can be accessed by road and rail.

- Port of Wilmington, NC
- Port of Morehead City, NC
- Port of Charleston, SC
- Norfolk International Terminals, VA
- Port of Savannah, GA

ATLANTA





THE RESEARCH TRIANGLE REGION, encompassing the

Raleigh-Durham-Cary-Chapel Hill CSA, is home to over two million residents and enjoys the distinction of being one of the fastest growing metropolitan areas in the country. The region boasts a diverse, innovation-based economy anchored by world-class universities, well-managed state and local governments, and operations of many of the nation's leading technology, biotechnology, pharmaceutical, and healthcare firms.

77

77

485

40

74

40

74/

85

85

540

95

Southport

(40)

40

540

40

TYP

95

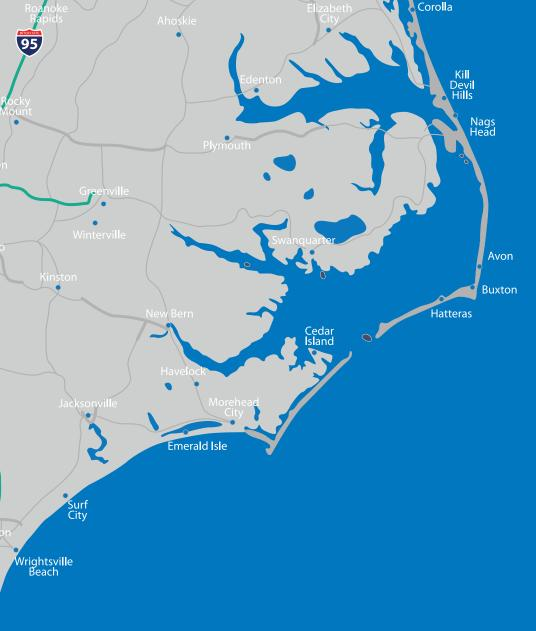
74

THE TRIANGLE REGION AT A GLANCE:

26

40





NORTH CAROLINA AT A GLANCE: **BEST STATE FOR NO.1** BUSINESS - Forbes STATE FOR FISCAL **NO.4** STABILITY POPULATION 10.3% GROWTH (2010-2020) MILLION 10.53 POPULATION \$566 **BILLION GDP**



LEASING

Matt Winters

Managing Director, Brokerage 919 424 8452 matt.winters@jll.com

Al Williams

Executive Vice President, Brokerage 919 424 8154 al.williams@jll.com

CONSTRUCTION & DEVELOPMENT

Brian Hall President 336.544.2643 bhall@sametcorp.com

SAMET CORPORATION

PROJECT TEAM



O'BRIEN ATKINS

CHATHAM

CONOMIC DEVELOPMEN.



Transportation Consulting that moves us forward.

Kimley Worn



338 PEA RIDGE ROAD, CHATHAM COUNTY, NC

JLL (NYSE: JLL) is a leading professional services firm that specializes in real estate and investment management. JLL shapes the future of real estate for a better world by using the most advanced technology to create rewarding opportunities, amazing spaces and sustainable real estate solutions for our clients, our people and our communities. JLL is a Fortune 500 company with annual revenue of \$19.4 billion, operations in over 80 countries and a global workforce of more than 102,000 as of September 30, 2022. JLL is the brand name, and a registered trademark, of Jones Lang LaSalle Incorporated. For further information, visit jll.com.