




HABITAT








PROPERTY OVERVIEW

SD HABITAT is a mixed-use flex and distribution project totaling over ±203,643 square feet of modern and functional design space. The total project will consist of twelve (12) structures and up to fifteen (15) individual industrial units. Each building/unit offers individual identity as well as maximum efficiency and may accommodate multiple uses including office, showroom, warehouse, manufacturing, and assembly. **SD HABITAT** is located near the prime intersection of Sunset Road and Decatur Boulevard. This location offers immediate access to I-215 and easy access to I-15, Harry Reid International Airport, the Resort Corridor and both Henderson and Summerlin masterplan areas. This location ensures convenience to customers and employees in all areas of the valley.





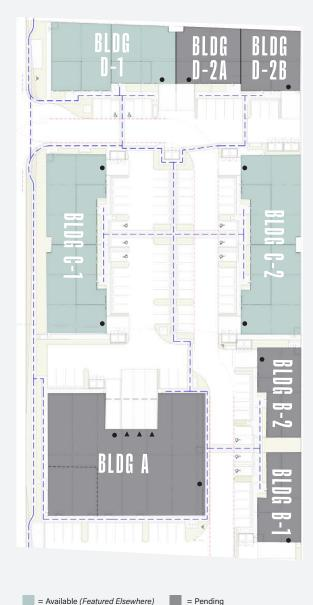
DEVELOPMENT DETAILS

TOTAL DEVELOPMENT	±203,643 Total SF of Modern Office/Warehouse Space
UNIT SIZES	±4,462 SF - ±44,264 SF Units
LOADING	Dock & Grade Level Loading
AVERAGE CLEAR HEIGHT	±24' – ±32' Clear Height
SPRINKLER SYSTEM	ESFR in Each Building
PARKING RATIO	1.38 / 1,000
POWER	3 Phase Power Minimum 400+ Amps 120/208V Per Building
VISIBILITY	±1,500 Linear Feet of Visibility on Sunset Road
ACCESSIBILITY	Immediate Access to the I-215 at Decatur Boulevard Interchange
DELIVERY	Q1 2025 Estimated Completion

SD HABITAT



*All Square Footages based on BOMA Standard



BUILDING DETAILS

BUILDING A

(PENDING)

- ±21,251 Total SF
- ±2,465 SF Mezzanine Deck
- ±1,551 SF Covered Loading
- Clear Height ±28'
- Fire Sprinklered
- 3 Phase Power 600 Amps 277/480V
- LED Lighting
- Three (3) 10' X 10' Dock Doors
- One (1) 14' X 16' Grade Level Door

BUILDING B-2

(PENDING)

- ±4,081 Total SF
- +797 SF Mezzanine Deck
- Clear Height ±22'
- Fire Sprinklered
- 3 Phase Power 400 Amps 277/480V
- LED Lighting
- One (1) 14' X 16' Grade Level Door

SD HABITAT

BUILDING B-1

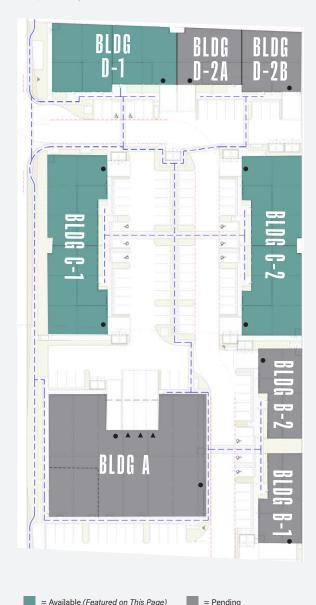
(PENDING)

- ±4,081 Total SF
- ±797 SF Mezzanine Deck
- Clear Height ±22'
- Fire Sprinklered
- 3 Phase Power 400 Amps 277/480V
- LED Lighting
- One (1) 14' X 16' Grade Level Door

Call Broker for Pricing

SD HABITAT

*All Square Footages based on BOMA Standard



BUILDING DETAILS

BUILDING C-1

- ±12,084 Total SF
- ±2,326 Total SF Mezzanine Deck
- Divisible to ±6,042 Total SF with ±1,163 SF Mezzanine Deck
- Clear Height ±22'
- Fire Sprinklered
- 3 Phase Power (2) 400 Amps 277/480V
- LED Lighting
- Two (2) 14' X 16' Grade Level Doors

BUILDING D-1

- ±9,399 Total SF
- ±1,719 SF Mezzanine Deck
- Clear Height ±22'
- Fire Sprinklered
- 3 Phase Power (2) 200 Amps 277/480V
- LED Lighting
- One (1) 14' X 16' Grade Level Door

0 - 11 Dun land (and Dainin

BUILDING C-2

- ±12,084 Total SF
- ±2,326 Total SF Mezzanine Deck
- Divisible to ±6,042 Total SF with ±1,163 SF Mezzanine Deck
- Clear Height ±22'
- Fire Sprinklered
- 3 Phase Power (2) 400 Amps 277/480V
- LED Lighting
- Two (2) 14' X 16' Grade Level Doors

BUILDING D-2A

(PENDING)

- ±4,427 Total SF
- ±871 SF Mezzanine Deck
- Clear Height ±22'
- Fire Sprinklered
- 3 Phase Power 200 Amps 277/480V
- LED Lighting
- One (1) 14' X 16'
 Grade Level Door


BUILDING D-2B

- ±4.378 Total SF
- ±861 SF Mezzanine Deck
- Clear Height ±22'
- Fire Sprinklered
- 3 Phase Power 200 Amps 277/480V
- LED Lighting
- One (1) 14' X 16'
 Grade Level Door





*All Square Footages based on BOMA Standard



BUILDING DETAILS

P2 - B

- ±43,593 Total SF
- ±2,516 SF Mezzanine Deck
- ±3,083 SF Covered Loading
- Clear Height ±32'
- ESFR Fire Sprinklered
- 3 Phase Power 1200 Amps 480/277V
- LED Lighting
- Four (4) 10' X 10' Dock Doors
- One (1) 14' X 16' Grade Level Door

P2 - D1

- ±5,868 Total SF
- ±1,234 SF Mezzanine Deck
- Clear Height ±22'
- Fire Sprinklered
- 3 Phase Power 400 Amps 480/277V
- LED Lighting
- One (1) 14' X 16' Grade Level Door

Call Broker for Pricing

SD HABITAT

P7 - C

- ±33,192 Total SF
- ±2,511 SF Mezzanine Deck
- ±4,285 SF Covered Loading
- Clear Height ±32'
- ESFR Fire Sprinklered
- 3 Phase Power 1200 Amps 480/277V
- LED Lighting
- Three (3) 10' X 10' Dock Doors
- One (1) 14' X 16' Grade Level Door

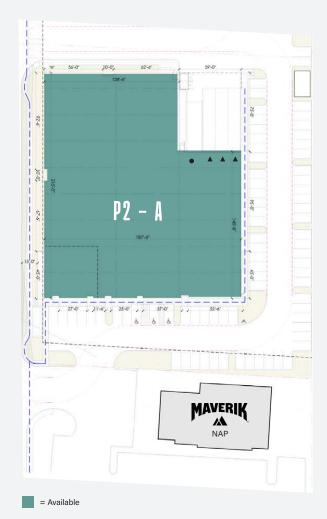
P2 - D2

(PENDING)

- ±7,109 Total SF
- ±2,442 SF Mezzanine Deck
- Clear Height ±24'
- Fire Sprinklered
- 3 Phase Power 400 Amps 480/277V
- LED Lighting
- One (1) 14' X 16' Grade Level Door

SD HABITAT

*All Square Footages based on BOMA Standard



Call Broker for Pricing

BUILDING DETAILS

P2 - A

- ±42,096 Total SF
- ±2,535 SF Mezzanine Deck
- ±4,395 SF Covered Loading
- Clear Height ±32'
- ESFR Fire Sprinklered
- 3 Phase Power 1200 Amps 480/277V
- LED Lighting
- Three (3) 10' X 10' Dock Doors
- One (1) 14' X 16' Grade Level Door







BRIAN RIFFEL, SIOR

+17028363773 brian.riffel@colliers.com License # NV-S.0043752

TYLER JONES

+17028363754 tyler.jones@colliers.com License # NV-S.0169145.LLC

±203,643 TOTAL SF MODERN OFFICE/WAREHOUSE





BRIAN RIFFEL, SIOR

+17028363773 brian.riffel@colliers.com License # NV-S.0043752

TYLER JONES

+17028363754 tyler.jones@colliers.com License # NV-S.0169145.LLC

±203,643 TOTAL SF MODERN OFFICE/WAREHOUSE









Progress images as of October 2024

WALLS TILTED!

Delivery of the project is expected to be complete in Q1 2025.



VIEW PROGRESS VIDEO











Progress images as of October 2024



DEVELOPED BY:

A PROJECT BY:



FORTÉ

BRIAN RIFFEL, SIOR

+1 702 836 3773 brian.riffel@colliers.com License # NV-S.0043752

TYLER JONES

+1 702 836 3754 tyler.jones@colliers.com License # NV-S.0169145.LLC FOR SALE



The information furnished has been obtained from sources we deem reliable and is submitted subject to errors, omissions and changes. Although Colliers Nevada, LLC has no reason to doubt its accuracy, we do not guarantee it. All information should be verified by the recipient prior to lease, purchase, exchange or execution of legal documents.