645 N ARLINGTON AVE RENO, NV 89503

MEDICAL OFFICE FOR **LEASE**

SAINT MARY'S CENTER FOR HEALTH

JAMIE KRAHNE

SENIOR VICE PRESIDENT 775.850.3170 **DIRECT** 775.815.2138 **CELL** jamiek@dcghealthcare.com B.143850/PM.164496

ISABELLE WATEGA

DCG HEALTHCARE ASSOCIATE 775.772.5223 **CELL** iwatega@dcghealthcare.com S.0197002



HEALTHCARE

PROPERTY HIGHLIGHTS

- Saint Mary's Medical Center for Health is the Reno's premier facility for medical practices
- Class "A" building located on the Saint Mary's Regional Medical Center campus
- Ample parking and staff parking with well lit parking lots and easy patient access
- Generous tenant improvement allowances
- Built-out suites available

INTERSTATE

- Specialties include: Primary Care, Neurology, Cardiology, Wound Care, Physical Therapy & Pain Management, Pediatrics and Pulmonology
- 50,921 square foot wellness/gym facility in the building

Saint Mary's Health Network

RALSTON ST

BO

DOWNTOWN

W 6TH ST

AREA MAP

TAQUERIA

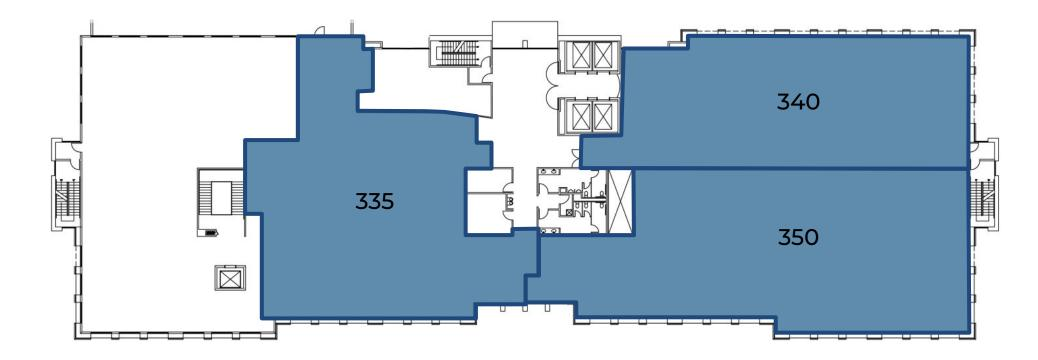
MEXICAN FOOD

SAINT MARY'S CENTER FOR HEALTH



THIRD FLOOR

Suite 335	6,927 SF
SUITE 340	5,980 SF TURN-KEY
SUITE 350	8,245 SF



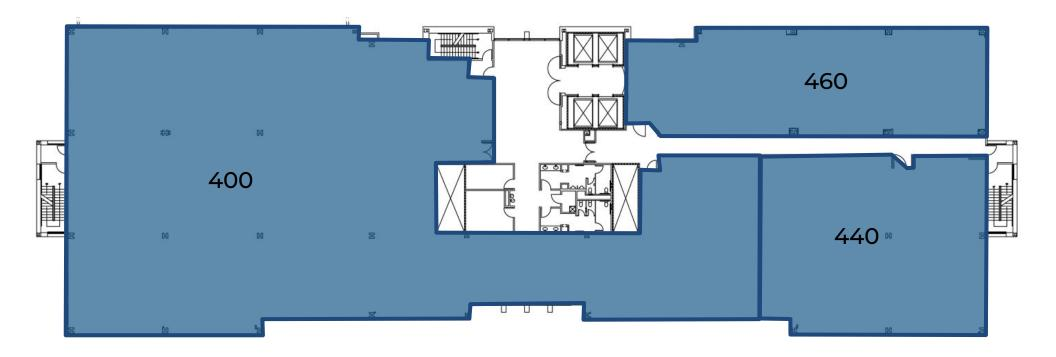






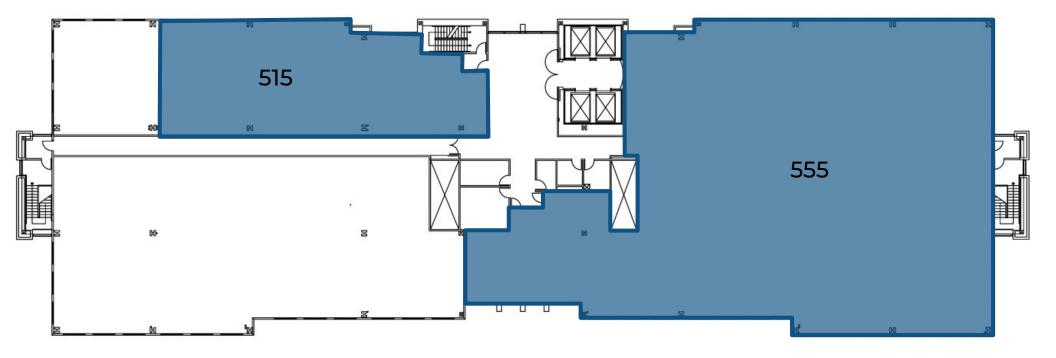
FOURTH FLOOR

SUITE 400	18,298 SF
SUITE 440	4,915 SF
SUITE 460	4,704 SF

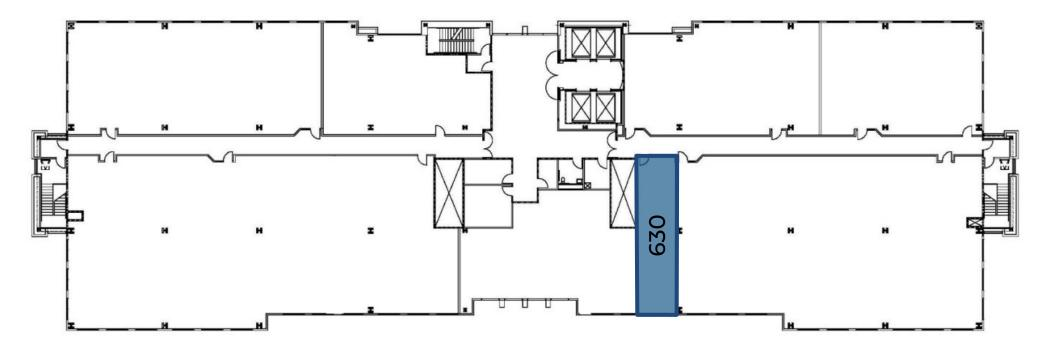


FIFTH FLOOR

SUITE 515	4,016 SF SHELL
SUITE 555	13,061 SF



SIXTH FLOOR



LIVABILITY FACTORS



87 PARKS

 ΛH

RENO?



With over 3,800 Acres of public recreational land within the city

50 CHAMPIONSHIP GOLF COURSES Within 1.5 hours

"Voted #1 Best Small City in the United States" According to bestcities.org

"25 of America's best towns ever" According to Outside Magazine

"Voted #4 Best Large City in the United States"

Ranked for Best Performing Large City by Milken Institute

"Voted #9 for Best Places to Live for Quality of Life in the U.S. in 2022-2023"

According to usnews.com

"Ranked #6 for State Economic Growth" According to US News

"Reno the #2 market for companies relocating from California after Austin, Texas."

According to Bureau of Labor Statistics

"Voted the Happiest City in America for 2023"

According to Outside Magazine









ANNUAL EVENTS

Burning Man

Reno Rodeo Rib Cook Off

Balloon Races

Riverfest Artown

Hot August nights NV Museum of Art

WHY NORTHERN NEVADA?



BUSINESS COST

RENO **NV**

BAY AREA **CA**

Office lease rates (Class A)	Reno \$30-39	San Jose \$60-\$66 San Francisco \$78-\$84
State Corporate Income Tax	NO	8.84%
State Income Tax	NO	< 13.3%
Capital Gains Tax	NO	< 13.3%
Unemployment tax	0.3%-5.4%	1.5%-6.2%
Average hourly earnings (software developer/programmer)	\$43.09	\$64.97
Workman's comp	Average cost (per \$100 payroll)-\$1.18 Payroll cap \$36,000	Average cost (per \$100 payroll)-\$2.87 Payroll cap NA
Utility (elec.) rates for medium size office	\$.078/kWh	San Francisco \$.157/kWh
Right-to-work state	YES	NO

GROWING TECHNOLOGY ECOSYSTEM

Home to Tesla, Apple, Google, Microsoft, Blockchains, Intuit, Switch, Clear Capital, Figure Technologies, rfxcel, Alchemy/Workday, Bombora, Sierra Nevada Corp.

2019 Highlighted By Technology Sector and Corporate Headquarters Growth

CLICK HERE

MORE ADVANTAGES

Fintech development: Nevada Sandbox Program Data latency Reno-Las Vegas-Los Angeles-Bay Area < 7ms

Home to the University of Nevada, Reno - Ranked Tier 1 and Carnegie R1

WORK-LIFE

Reno cost of living 40% less than Bay Area Reno average commute time 15 minutes

HELPFUL LINKS

Business advantages **CLICK HERE**

Why Nevada video **CLICK HERE**

Nevada Sandbox Program CLICK HERE

Sources:

Economic Development Authority of Western Nevada (EDAWN), www.edawn.org