# 204 CAROLINA DRIVE

FOR SALE/LEASE | SNOW HILL, NC 28580

### Linville Team Partners

COMMERCIAL REAL ESTATE

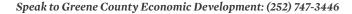


### PROPERTY HIGHLIGHTS

PROPERTY TYPE	Flex/Industrial
AVAILABLE SF ±	50,000
SALE PRICE	\$2,500,000
LEASE RATE	\$3.95 psf NNN

#### DESCRIPTION

Exceptionally well-maintained ±50,000 SF warehouse building in Snow Hill, NC. Two loading docks and two roll up doors. Clear heights range from 18'–20'. The ±5,000 SF office space has a breakroom, conference room, and private offices. Ample parking on a 5.57 acre site. ±40,000 SF of the building is heated and cooled. In close proximity to a number of major thoroughfares providing easy access to Raleigh, Wilmington, Greenville, Goldsboro, and more. Potential for racking, office furniture, and/or equipment to remain in place.





### **TOMMY ADAMS**

- Tommy@LTPcommercial.com
- M 828.719.0738
- P 336.724.1715

### **WILL JONES**

- **E** WJones@LTPcommercial.com
- M 303.455.2818
- P 336.724.1715

# 204 CAROLINA DRIVE


FOR SALE/LEASE | SNOW HILL, NC 28580


# Linville Team Partners


COMMERCIAL REAL ESTATE







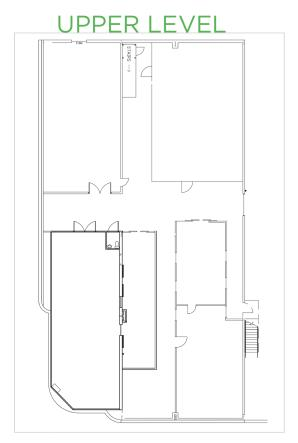






COMMERCIAL REAL ESTATE

### FLOOR PLAN



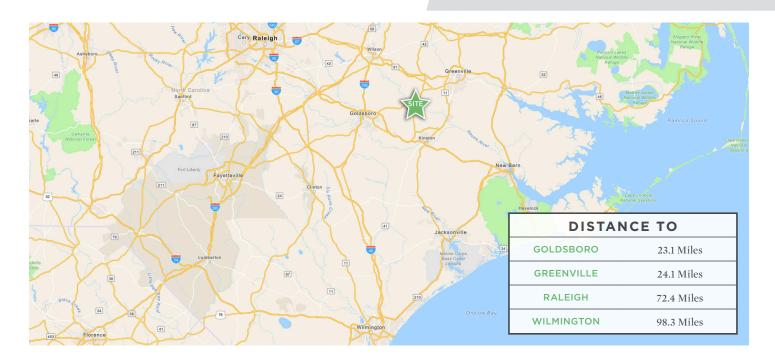


# **204 CAROLINA DRIVE**

FOR SALE/LEASE | SNOW HILL, NC 28580

# Linville Team Partners

COMMERCIAL REAL ESTATE



### PROPERTY INFORMATION

PROPERTY TYPE	Flex/Industrial	YEAR BUILT	1992
PROPERTY SUBTYPE	Warehouse	YEAR EXPANDED	2005
WAREHOUSE SF ±	45,000	LOADING DOCKS	2
OFFICE SF ±	5,000	ROLL UP DOORS	2
ACRES	5.57	CLEAR HEIGHT	18'-20'

#### **PRICING & TERMS**

SALE PRICE	\$2,500,000	LEASE RATE	\$3.95 psf NNN
	φ2,000,000		φοινο ροι ι τι τι τ

### **DESCRIPTION**

Exceptionally well-maintained  $\pm 50,000$  SF warehouse building in Snow Hill, NC. Two loading docks and two roll up doors. Clear heights range from 18'-20'. The  $\pm 5,000$  SF office space has a breakroom, conference room, and private offices. Ample parking on a 5.57 acre site.  $\pm 40,000$  SF of the building is heated and cooled. In close proximity to a number of major thoroughfares providing easy access to Raleigh, Wilmington, Greenville, Goldsboro, and more. Potential for racking, office furniture, and/or equipment to remain in place.

Speak to Greene County Economic Development: (252) 747-3446

The information contained herein has been taken from sources deemed to be reliable. Linville Team Partners makes no representation or warranties, expressed or implied, as to the accuracy of this information. All information in this document is subject to verification prior to purchase or lease.