

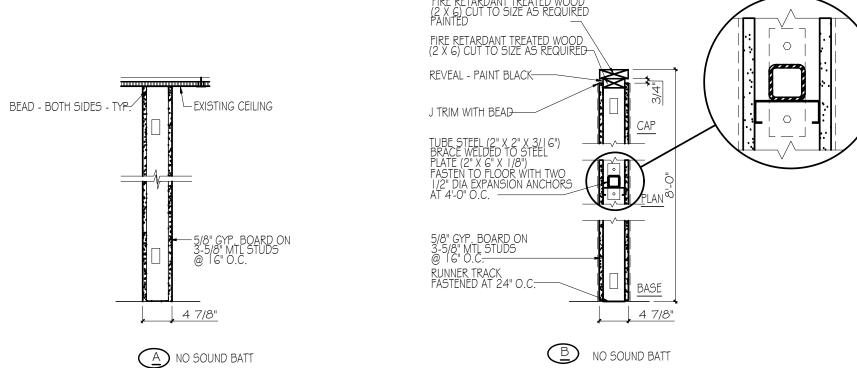
NEW WORK GENERAL NOTES

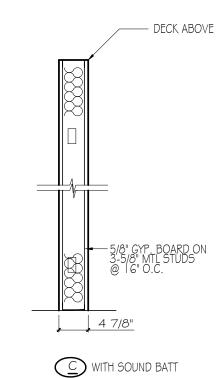
---- WALL TREATMENT

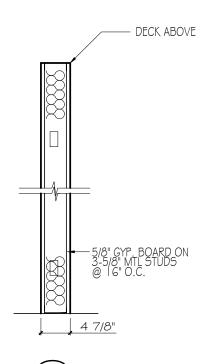
- I . DIMENSIONS INDICATED ARE TO ONE OF THE FOLLOWING UNLESS OTHERWISE NOTED: I a. FACE OF MASONRY 1 b. FINISHED GWB
- 2. REFER TO SHEET AO. I FOR PARTITION TYPES.
- 3. COMPLETELY REMOVE ALL EXISTING FLOOR COVERING
- THROUGHOUT. PROVIDE SKIM COAT OF FLOOR LEVELER AS NEEDED TO RECEIVE NEW CARPET TILE AND LVT.
- 4. SEE SHEET A4. I FOR SCHEDULES AND FINISH LEGEND

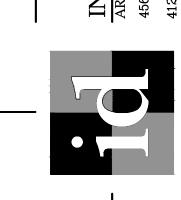
NEW WORK KEY NOTES

- PROVIDE CAFE ISLAND. SEE CASEWORK DRAWINGS FOR DETAILS.
- TYPICAL FACADE AT EACH COMPANY SPACE WITH HAVE (I) SLIDING GLASS DOOR, (I) 8' PARTITION WITH AN AWNING, (2) FIXED GLASS PANELS. SEE ELEVATIONS FOR DETAILS.
- 3 APPLY MARKER BOARD LAMINATE. TYPICAL FOR ALL 8 COMPANY SPACES. SEE ELEVATION FOR DETAILS.
- 4 BRICK WALLS....
- 5 PROVIDE AND INSTALL 5 ADJUSTABLE SHELVES IN THE PANTRY.
- PROVIDE AND INSTALL NEW STAIR TO BE CONSTRUCTED OF METAL. SEE ELEVATION FOR DETAILS.
- CONSTRUCT A 1'-6" OVERHANG ON THE FACADE OF EACH COMPANY SPACE. TYPICAL OF ALL 8 COMPANY SPACES.
- 8 PROVIDE AND INSTALL BUILT-IN DESKS. SEE A3.1 FOR ELEVATIONS.
- 9 EXPOSE EXISTING STEEL FRAME. REPAIR AS NEEDED AND PAINT
- 10 PROVIDE HI/LO WATER FOUNTAIN
- ADD HANDRAIL TO EXISTING STAIR









22 JUNE 200118B PROJECT NO. 2018-013 SECOND FLOOR NEW WORK PLAN SHEET NO.

A1.1

PARTITION TYPES

SCALE: 3/4" = 1'-0"

REVISIONS:

These drawings are instruments of the Architect's and Interior Design services and are the property of Integrity Design, LLC. They shall not be reproduced or used in any way without written permission of Integrity Design, LLC.