±128,622 SF for Sublease*

6755 Brisa Street | Livermore, CA *Direct Deal Possible



Patrick Metzger

510.285.5362 patrickj.metzger@jll.com Lic # 01888895 Thomas Mensendiek

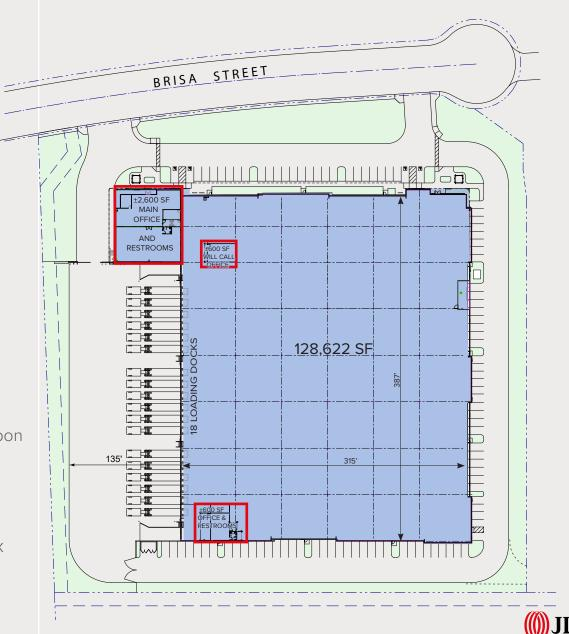
925.944.2163 t.mensendiek@jll.com Lic # 02001433 Jason Ovadia

510.285.5360 jason.ovadia@jll.com Lic # 01742912



Ideal opportunity for a variety of uses including light manufacturing, industrial and warehouse, biotech, laboratory, and food production

- \pm 128,622 SF available
- ± 3,800 SF total office in 2 areas
- Multiple access points
- Fully secured and gated
- 32' clear height
- 52' x 50' column spacing
- 2,000 amps, 277/480v power
- 18 dock-high, 2 grade-level doors
- Three (3) 30,000 lbs. dock levelers
 & Six (6) edge of dock levelers
- 100% concrete truck court & apron
- 101 auto spaces
- ESFR fire suppression
- Built to CalGreen standards
- Current tenant will vacate 60 days upon signed lease
- Call broker for tour instructions (Do not disturb Tenant)
- Asking \$1.10 NNN with \$0.36 OpEx




Ideal location for strong industrial workforce


	Warehousing Employees	Manufacturing Employees	Engineering/Computer Science Employees
15-min	2,227	6,188	6,650
30-min	12,455	32,418	33,254
45-min	53,404	141,476	132,823

	Employment	Hrly. mean wage	Ann. mean wage	Hrly. median wage	Ann. median wage
First-Line Sup. of Office and Admin. Support Workers (431011)	11,780	\$32.57	\$67,746	\$30.60	\$63,648
Shipping, Receiving, and Traffic Clerks (435071)	6,360	\$19.18	\$39,894	\$18.00	\$37,440
First-line sup. of transp. and material moving workers (531048)	2,910	\$30.50	\$63,440	\$27.90	\$58,032
Truck and Tractor Operators (537051)	3,000	\$20.46	\$42,557	\$18.81	\$39,125
Freight, Stock, and Material Movers, Hand (537062)	20,720	\$17.48	\$36,358	\$15.63	\$32,510













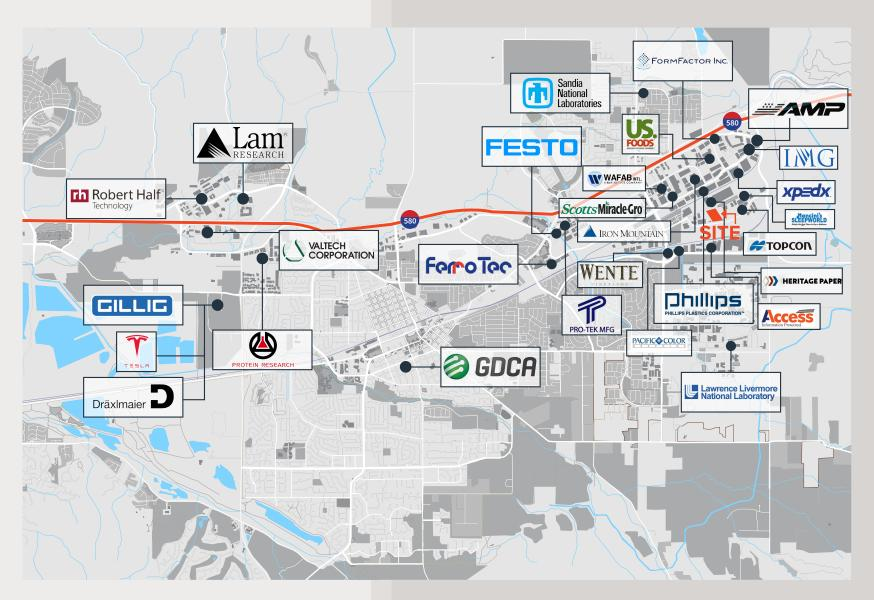








Close proximity to Interstate 580, allowing access to both the Bay Area and greater West Coast











Access

84 miles
Sacramento

648 miles
Portland

216 miles

707 miles
Phoenix

336 miles
Los Angeles

734 miles
Salt Lake City

456 miles
San Diego

821 miles

523 miles
Las Vegas

1,249 miles

Consumers



Patrick Metzger 510.285.5362 patrickj.metzger@jll.com Lic # 01888895 Thomas Mensendiek 925.944.2163 t.mensendiek@jll.com Lic # 02001433 Jason Ovadia 510.285.5360 jason.ovadia@jll.com Lic # 01742912

Although information has been obtained from sources deemed reliable, neither Owner nor JLL makes any guarantees, warranties or representations, express or implied, as to the completeness or accuracy as to the information contained herein. Any projections, opinions, assumptions or estimates used are for example only. There may be differences between projected and actual results, and those differences may be material. The Property may be withdrawn without notice. Neither Owner nor JLL accepts any liability for any loss or damage suffered by any party resulting from reliance on this information. If the recipient of this information has signed a confidentiality agreement regarding this matter, this information is subject to the terms of that agreement.©2024. Jones Lang LaSalle IP, Inc. All rights reserved. Jones Lang LaSalle Brokerage, Inc. Real Esate License# 01856260