

RAIL-SERVED

1330 E 12th Street Wilmington, DE 19802

INDUSTRIAL PROPERTY FOR SALE/LEASE

PROPERTY DESCRIPTION

43,540 SF warehouse space perfect for large-scale operations located in Wilmington, DE. This spacious 43,540 SF warehouse, features approximately 2,500 SF of office space. The property is perfectly suited for large warehouse users, and offers exceptional convenience, being located just off I-495, providing quick and easy access to major transportation routes.

Recent 2022 updates include a new roof, upgraded water service, modern lighting, and efficient HVAC systems with gas heating, all ensuring optimal functionality and comfort for your operations. The renovated office space offers a professional setting for administrative needs, while the expansive warehouse is ready to accommodate high-volume storage, distribution, or manufacturing.

PROPERTY DETAILS

• Available: 43,540 SF warehouse with 2,500 SF of office space

• **Sale Price:** \$4,789,000 (\$110/SF)

• Lease Rate: \$9/SF/NNN

• Lot Size: 2.03 acres

• **Zoning:** W1 (Waterfront Manufacturing)

• **Date Available:** 3/1/2025

PROPERTY HIGHLIGHTS

• Loading Docks: 5

• Drive-up Ramps: 1

• Ceiling Height: 15'

• Lay-down space with rail service








RAIL-SERVED

1330 E 12th Street Wilmington, DE 19802





For More Information, Contact:

Gordon Winegar gwinegar@dsmre.com 302.283.1800 Office 302.757.5353 Cell DSM Commercial
Real Estate Services

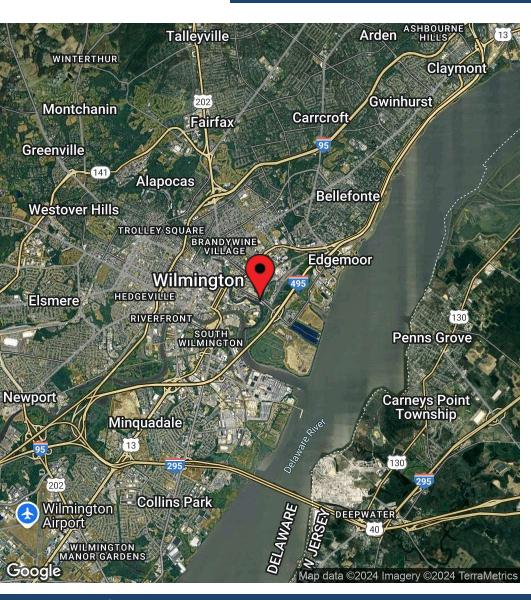
Real Estate Services 3304 Old Capitol Trail Wilmington, DE 19808 dsmre.com

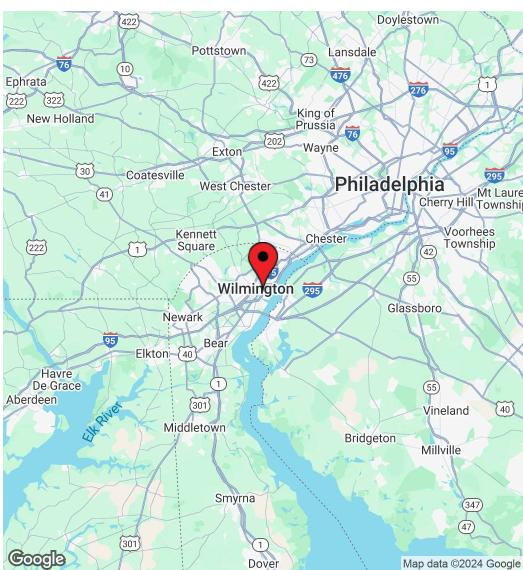


RAIL SERVED

1330 E 12th Street Wilmington, DE 19802







For More Information, Contact:

Gordon Winegar gwinegar@dsmre.com 302.283.1800 Office 302.757.5353 Cell PSM Commercial
Real Estate Services
3304 Old Capitol Trail
Wilmington, DE 19808
dsmre.com